



### 2015-16 Preseason All-BIG EAST

#### PRESEASON ALL-BIG EAST FIRST TEAM





Roosevelt Jones, Butler



D'Vauntes Smith-Rivera, Georgetown



Ryan Arcidiacono, Villanova



Jalen Reynolds, Xavier

#### PRESEASON ALL-BIG EAST SECOND TEAM



Billy Garrett, Jr., DePaul



Henry Ellenson, Marquette



Angel Delgado, Seton Hall



Isaiah Whitehead, Seton Hall



Villanova

#### PRESEASON FRESHMAN OF THE YEAR







PRESEASON PLAYER
OF THE YEAR
Kris Dunn, Providence

#### **TABLE OF CONTENTS**

The BIG EAST Conference Profile ......2

BIG EAST Scholar-Athletes of the Year	
Commissioner Val Ackerman	
2015-16 BIG EAST Championship Sites & Da	
All-Time BIG EAST Champions	6-9
BIG EAST Presidents	10
BIG EAST Directors of Athletics	11
BIG EAST Notebook	
Preseason Honors	
Preseason Poll.	
BIG EAST on Television	
2015-16 Composite Schedule	
2016 BIG EAST Tournament	
NCAA Championship	
BIG EAST Officials Bureau	
DIG EAST Officials Dureau	20
The Teams	
Butler Bulldogs	28-31
School Quick Facts	
Storylines & Schedule	
Roster & Statistics	
Coaching Staff	
•	
Coaching Records	
2014-15 Results	
Career Leaders	
Creighton Bluejays	
DePaul Blue Demons	
Georgetown Hoyas	
Marquette Golden Eagles	
Providence Friars	48-51
St. John's Red Storm	52-55
St. John's Red Storm	
Seton Hall Pirates	56-59
Seton Hall PiratesVillanova Wildcats	56-59 60-63
Seton Hall Pirates Villanova Wildcats Xavier Musketeers	56-59 60-63 64-67
Seton Hall PiratesVillanova Wildcats	56-59 60-63 64-67
Seton Hall Pirates	56-59 60-63 64-67 68
Seton Hall Pirates	56-59 60-63 64-67 68
Seton Hall Pirates Villanova Wildcats Xavier Musketeers BIG EAST Media Contacts  2014-15 Year In Review Final Standings & Postseason Results Award Winners	56-59 60-63 64-67 68
Seton Hall Pirates	56-59 60-63 64-67 68
Seton Hall Pirates Villanova Wildcats Xavier Musketeers BIG EAST Media Contacts  2014-15 Year In Review Final Standings & Postseason Results Award Winners	56-59 60-63 64-67 68 70 71
Seton Hall Pirates Villanova Wildcats Xavier Musketeers BIG EAST Media Contacts  2014-15 Year In Review Final Standings & Postseason Results Award Winners Individual & Team Statistics Game Highs and Lows	56-59 60-63 64-67 68 70 71
Seton Hall Pirates Villanova Wildcats Xavier Musketeers BIG EAST Media Contacts  2014-15 Year In Review Final Standings & Postseason Results Award Winners Individual & Team Statistics Game Highs and Lows  BIG EAST Record Book	56-59 60-63 64-67 70 71 72-78 79-82
Seton Hall Pirates Villanova Wildcats Xavier Musketeers BIG EAST Media Contacts  2014-15 Year In Review Final Standings & Postseason Results Award Winners Individual & Team Statistics Game Highs and Lows  BIG EAST Record Book Single-Game & Single-Season Records	56-5960-6364-67707172-7879-82
Seton Hall Pirates Villanova Wildcats Xavier Musketeers BIG EAST Media Contacts  2014-15 Year In Review Final Standings & Postseason Results Award Winners Individual & Team Statistics Game Highs and Lows  BIG EAST Record Book Single-Game & Single-Season Records Top Performances	56-5960-6364-67707172-7879-8284-8687-88
Seton Hall Pirates Villanova Wildcats Xavier Musketeers BIG EAST Media Contacts  2014-15 Year In Review Final Standings & Postseason Results Award Winners Individual & Team Statistics Game Highs and Lows  BIG EAST Record Book Single-Game & Single-Season Records	56-5960-6364-67707172-7879-8284-8687-88
Seton Hall Pirates Villanova Wildcats Xavier Musketeers BIG EAST Media Contacts  2014-15 Year In Review Final Standings & Postseason Results. Award Winners Individual & Team Statistics Game Highs and Lows.  BIG EAST Record Book Single-Game & Single-Season Records Top Performances Career Leaders Annual Leaders	56-5960-6364-67707172-7879-8284-8684-8889-9394-98
Seton Hall Pirates Villanova Wildcats Xavier Musketeers BIG EAST Media Contacts  2014-15 Year In Review Final Standings & Postseason Results. Award Winners Individual & Team Statistics Game Highs and Lows.  BIG EAST Record Book Single-Game & Single-Season Records Top Performances Career Leaders.	56-5960-6364-67707172-7879-8284-8684-8889-9394-98
Seton Hall Pirates Villanova Wildcats Xavier Musketeers BIG EAST Media Contacts  2014-15 Year In Review Final Standings & Postseason Results. Award Winners Individual & Team Statistics Game Highs and Lows.  BIG EAST Record Book Single-Game & Single-Season Records Top Performances Career Leaders Annual Leaders	56-5960-6364-677072-7879-8284-8687-8889-9399
Seton Hall Pirates Villanova Wildcats Xavier Musketeers BIG EAST Media Contacts  2014-15 Year In Review Final Standings & Postseason Results Award Winners Individual & Team Statistics Game Highs and Lows  BIG EAST Record Book Single-Game & Single-Season Records Top Performances Career Leaders Annual Leaders BIG EAST Coaching Records Championship Results	56-5960-6364-67707172-7879-8284-8687-8889-9399 .100-103
Seton Hall Pirates Villanova Wildcats Xavier Musketeers BIG EAST Media Contacts  2014-15 Year In Review Final Standings & Postseason Results Award Winners Individual & Team Statistics Game Highs and Lows  BIG EAST Record Book Single-Game & Single-Season Records Top Performances Career Leaders Annual Leaders BIG EAST Coaching Records Championship Results All-BIG EAST Honors	56-5960-6364-677072-7879-8284-8689-9394-9899 .100-103103-109
Seton Hall Pirates Villanova Wildcats Xavier Musketeers BIG EAST Media Contacts  2014-15 Year In Review Final Standings & Postseason Results Award Winners Individual & Team Statistics Game Highs and Lows  BIG EAST Record Book Single-Game & Single-Season Records Top Performances Career Leaders Annual Leaders BIG EAST Coaching Records Championship Results All-BIG EAST Honors Year-By-Year Standings	56-5960-6364-67707172-7879-8284-8689-9394-9899 .100-103 .103-109 .109-112
Seton Hall Pirates Villanova Wildcats Xavier Musketeers BIG EAST Media Contacts  2014-15 Year In Review Final Standings & Postseason Results Award Winners Individual & Team Statistics Game Highs and Lows  BIG EAST Record Book Single-Game & Single-Season Records Top Performances Career Leaders Annual Leaders BIG EAST Coaching Records Championship Results All-BIG EAST Honors Year-By-Year Standings Postseason History	56-5960-6364-67707172-7884-8687-8899-9394-9899 .100-103 .103-109 .109-112 .113-127
Seton Hall Pirates Villanova Wildcats Xavier Musketeers BIG EAST Media Contacts  2014-15 Year In Review Final Standings & Postseason Results Award Winners Individual & Team Statistics Game Highs and Lows  BIG EAST Record Book Single-Game & Single-Season Records Top Performances Career Leaders Annual Leaders BIG EAST Coaching Records Championship Results All-BIG EAST Honors Year-By-Year Standings Postseason History Postseason Awards	56-5960-6364-67707172-7884-8687-8899-9394-9899 .100-103 .103-109 .109-112113-127
Seton Hall Pirates Villanova Wildcats Xavier Musketeers BIG EAST Media Contacts  2014-15 Year In Review Final Standings & Postseason Results Award Winners Individual & Team Statistics Game Highs and Lows  BIG EAST Record Book Single-Game & Single-Season Records Top Performances Career Leaders Annual Leaders BIG EAST Coaching Records Championship Results All-BIG EAST Honors Year-By-Year Standings Postseason History Postseason Awards All-America Selections	56-5960-6364-67707172-7884-8687-8899-9394-9899 .100-103 .103-109 .109-112 .113-127128 .129-130
Seton Hall Pirates Villanova Wildcats Xavier Musketeers BIG EAST Media Contacts  2014-15 Year In Review Final Standings & Postseason Results Award Winners Individual & Team Statistics Game Highs and Lows  BIG EAST Record Book Single-Game & Single-Season Records Top Performances Career Leaders Annual Leaders BIG EAST Coaching Records Championship Results All-BIG EAST Honors Year-By-Year Standings Postseason History Postseason Awards All-America Selections Postseason Touranment Honors	56-5960-6364-67707172-7884-8687-8899 .100-103 .103-109 .109-112 .113-127128 .129-130
Seton Hall Pirates Villanova Wildcats	56-5960-6364-67707172-7879-8284-8687-8899 .100-103 .103-109 .100-112 .113-127128 .129-130131132-135
Seton Hall Pirates Villanova Wildcats	56-5960-6364-67707172-7879-8284-8687-8889-9394-9899 .100-103 .103-109 .1103-109 .1103-112128 .129-130131132-135136-137
Seton Hall Pirates Villanova Wildcats	56-5960-6364-67707172-7879-8284-8687-8899-9394-9899 .100-103 .103-109 .109-112 .113-127128 .129-130131 .132-135 .136-137138-140
Seton Hall Pirates Villanova Wildcats	56-5960-6364-67707172-7879-8284-8687-8899-9394-9899 .100-103 .103-109 .109-112 .113-127128 .129-130131 .132-135 .136-137138-140



655 Third Avenue, 7th Fl. | New York, N.Y. 10017 | www.bigeast.com

#### **BIG EAST CONFERENCE STAFF**

Commissioner	Val Ackerman
Chief Marketing Officer	Ann Wells Crandall
Sr. Associate Commissioner, Administration and NCAA Relations	Joe D'Antonio
Sr. Associate Commissioner, Broadcasting	Rich Gentile
Sr. Associate Commissioner, Men's Basketball	Stu Jackson
Associate Commissioner, Compliance and Governance	Jennifer Condaras
Associate Commissioner, Women's Basketball	Tracy Ellis-Ward
Associate Commissioner, Sports Media Relations	John Paquette
Associate Commissioner, Olympic Sports	Chris Schneider
Business Officer	Kevin Flanagan
Assistant Commissioner, Men's Basketball Operations	Shawn Murphy
Assistant Commissioner, Women's Sports Media Relations	Pamela Flenke
Assistant Commissioner, Olympic Sports and Marketing Communications	Kristin Quinn
Assistant Commissioner, Community & Academic Initiatives	Kelly O'Neil
Director of Championships	James Greene
Director of Championships	
Director of Conference Operations	Briana Weiss
Manager, Social Media and Marketing Operations	Jackie Finn
Manager, Digital Media	Brad Zak
Executive Assistant to Val Ackerman, Commissioner I Ann Crandall, CMO	
Communications Assistant	Sean Brech
Supervisor of Officials, Men's Basketball	
Supervisor of Officials, Women's Basketball	Debbie Williamson

#### **CREDITS**

Editor: John Paquette

Editorial Assistance: Pam Flenke, Kristin Quinn, Sean Brech

Graphic Design: Mary Ann Guillette

Printing: Charlie Guillette, Colonial Lithograph, Inc., Attleboro, Mass.

Photography: Mitchell Layton Photography, Holly Street Photo Resources, Tom Maguire, Bruce Schwartzman,

NBA Photos and school sports information offices.

Special Thanks: The BIG EAST would like to thank the sports information departments of its member schools

for their valuable assistance and cooperation in producing this publication.







Fans and media are invited to follow the latest BIG EAST men's basketball news through social media. The BIG EAST Twitter feed may be accessed @BIGEASTMBB and @BIGEAST. The conference's official Facebook page is available at Facebook.com/BIGEASTConference. The conference's Instagram page is @BIGEASTconf. Follow the conversation at #BIGEASTmbb.

### The BIG EAST Conference



The BIG EAST Conference will forge ahead in 2015-16 for its third year in its current configuration. Founded by Dave Gavitt in 1979, the BIG EAST reorganized in 2013, entering a new era by returning to its basketball-focused heritage. The league's 10 member schools today—Butler University, Creighton University, DePaul University, Georgetown University, Marquette University, Providence College, St. John's University, Seton Hall University, Villanova University, and Xavier University—maintain an unyielding commitment to academic integrity, athletic excellence and community service.

Gavitt, the former Providence College men's basketball coach and athletic director, made the BIG EAST Conference a reality in May of 1979. Providence, St. John's, Georgetown, Syracuse, Seton Hall, Connecticut and Boston College formed the original seven-school alliance, and within the span of just a few years the conference had become a national powerhouse in men's basketball. While the composition of the BIG EAST evolved over the next three decades, the focus of its schools did not waver, reflecting a tradition of broadbased programs led by administrators and coaches who emphasize academic strength and fair play.

In December of 2012, the seven BIG EAST schools that do not compete in FBS football—DePaul, Georgetown, Marquette, Providence,

St. John's, Seton Hall and Villanovaannounced their intention to separate from the conference's football-playing schools and form an independent association. On March 20, 2013, the seven schools reached an agreement that enabled them to retain the BIG EAST name and assume the old conference's long-term agreement with Madison Square Garden to host the BIG EAST Men's Basketball Tournament, one of the premier events in college athletics. The schools also announced the addition of three distinguished institutions sharing the same academic and athletic values—Butler University, Creighton University and Xavier University—and forged a landmark, long-term broadcast partnership with FOX Sports. To complete the transformation, the BIG EAST moved its headquarters from its original location in Providence, R.I., to midtown Manhattan in New York City. The BIG EAST's new era officially began on July 1, 2013, its effective date as the NCAA's 32nd Division I conference.

Val Ackerman, who previously served as founding President of the WNBA, President of USA Basketball and U.S. representative to the International Basketball Federation (FIBA), was named fifth Commissioner of the BIG EAST in conjunction with the conference's 2013 reconfiguration. Under her leadership, the BIG EAST has sought to maintain its reputation for excellence in intercollegiate

athletics and has remained influential on the national landscape, with many conference and school administrators now serving on key NCAA committees.

Since its inception in 1979, the BIG EAST has been considered a leader in innovative concepts in promotion, particularly television, and the conference's current relationship with FOX Sports allows that tradition to continue. The BIG EAST has enjoyed a fruitful partnership with FOX Sports and its national cable network, FOX Sports 1, since the 2013-14 academic year, the first under the current multi-year agreement. FOX's wall-to-wall coverage of BIG EAST men's basketball includes complete coverage of all regular season games on FOX, FS1, FS2 and Fox Regional Networks, as well as the BIG EAST Tournament at Madison Square Garden, college basketball's longest-running postseason basketball conference tourney held at the same venue. The BIG EAST and FOX also have established an annual five-game New Year's Marathon at the beginning of conference play. FOX Sports platforms also carry complete coverage of the BIG EAST Women's Basketball Tournament and selected coverage of other Olympic sport championships. BIG EAST institutions are located in seven of the nation's top 35 largest media markets, including New York, Chicago, Philadelphia, Washington, D.C., Indianapolis, Milwaukee and Cincinnati.



### The BIG EAST Scholar-Athlete of the Year

The BIG EAST Basketball Scholar-Athlete of the Year award is one of a number of scholarships presented by the BIG EAST Conference during the academic year. The conference names a winner in men's and women's basketball each year. The winners are chosen by the BIG EAST Academic Affairs Committee.

The BIG EAST has also increased the visibility of its member school programs with the expansion of the BIG EAST Digital Network (BEDN). When the conference launched BEDN in 2014-15, the league became the first collegiate conference to be hosted on the FOX Sports mobile platform, FOX Sports Go, the app that provides live streaming of FOX Sports content. BEDN will carry 225 live events in 2015-16, with an emphasis on women's basketball and Olympic sport regular season and championship events.

BIG EAST Serves launched in 2014 as the conference's platform to align the academic, health, leadership and service missions of the ten member institutions. Initiatives housed under the BIG EAST Serves umbrella reflect the conference's commitment to developing the complete BIG EAST student-athlete and making a positive contribution to the campus communities of its member schools and to New York City, the conference's headquarters.

BIG EAST student-athletes boast high graduation rates, and the league has always been able to proudly say that many of its best students are also its best athletes. Alex Barlow, the starting guard for the Butler men's

basketball team that earned a 2014-15 NCAA bid, won the Senior CLASS Award in his sport for excellence in classroom, community, character and competition. He also won the BIG EAST men's basketball scholar-athlete award for the second year in a row. Katrina Coogan of Georgetown, the 2015 conference women's cross country champion, was a CoSIDA Academic All-American and seven-time cross country and track and field All-American.

In 2014-15, BIG EAST teams earned a total of 31 NCAA bids. Two teams won national championships: Connecticut, an associate member in field hockey, won its second straight NCAA crown, and Denver, an associate member in men's lacrosse, also captured an NCAA title, the first national champion not from the East Coast in that sport. Seven different national postseason championships saw multiple BIG EAST teams participate, including six teams in men's basketball. BIG EAST schools produced 12 CoSIDA Academic All-Americans, including five in soccer (three male, two female).

Current BIG EAST men's basketball programs have enjoyed extraordinary success over the years. Georgetown, Marquette and Villanova have won the national champion-

ship, and DePaul, Providence, St. John's and Seton Hall have all made it to the Final Four. The BIG EAST placed three men's basketball teams in the Final Four in 1985—Georgetown, St. John's and Villanova—the only time this has occurred in NCAA history. Over the past 12 years, Butler, Georgetown, Marquette and Villanova have each reached the Final Four, with Butler making two trips. Xavier has also advanced to the Elite Eight twice and the Sweet 16 four other times.

BIG EAST student-athletes have achieved recent success in other sports, as well. A BIG EAST team has won the NCAA women's cross country championship four of the last six years (Villanova won twice; Providence and Georgetown once), with one runner-up finish (Providence). Creighton's men's soccer team has reached the NCAA College Cup in two of the past four seasons, with the Providence men advancing to the semifinals in 2014.

In the 36 years since the original league opened its doors, BIG EAST teams have won 38 national championships in eight different sports. The conference crowned champions in 22 sports in the 2014-15 academic year, with 140 student-athletes winning individual national titles.

#### BASKETBALL SCHOLAR-ATHLETES OF THE YEAR

2015	Alex Barlow, Butler; Brittany Hrynko, DePaul	1999	Rob Hodgson, Rutgers; Rebecca Burbridge, West Virginia
2014	Alex Barlow, Butler; Katherine Plouffe, Marquette	1998	Pat Garrity, Notre Dame; Raquel Nurse, Syracuse
2013	Peyton Siva, Louisville; Anna Martin, DePaul	1997	Ya Ya Dia, Georgetown; Kristyn Cook, Syracuse
2012	Tim Abromaitis, Notre Dame; Da'Shena Stevens, St. John's	1996	Adrian Griffin, Seton Hall; Jennifer Rizzotti, Connecticut
2011	Tim Abromaitis, Notre Dame; Maya Moore, Connecticut	1995	Marc Molinsky, Boston College; Rebecca Lobo, Connecticut
2010	Tim Abromaitis, Notre Dame; Maya Moore, Connecticut	1994	Arturas Karnishovas, Seton Hall; Rebecca Lobo, Connecticut
2009	Alex Ruoff, West Virginia; Jill Stephens, Cincinnati	1993	Arturas Karnishovas, Seton Hall; Erin Kenneally, Syracuse
2008	Ted Talkington, West Virginia; Allie Quigley, DePaul	1992	Darren Morningstar, Pittsburgh; Wendy Davis, Connecticut
2007	Aaron Gray, Pittsburgh; Jenna Rubino, DePaul	1991	Greg Woodard, Villanova; Carla Wenger, Boston College
2006	Johannes Herber, West Virginia; Megan Duffy, Notre Dame	1990	Stephen Thompson, Syracuse; Angela Alston, Syracuse
2005	Craig Forth, Syracuse; Ashley Bush, Seton Hall	1989	Ramon Ramos, Seton Hall; Geraldine Saintilus, Seton Hall
2004	Emeka Okafor, Connecticut; Courtney Mix, Villanova	1988	Mark Plansky, Villanova; Vera Jones, Syracuse
2003	Emeka Okafor, Connecticut; Alicia Ratay, Notre Dame	1987	Harold Jensen, Villanova; Kathy Sweet, Boston College
2002	Carlton Carter, Virginia Tech; Nicole Conway, Boston College	1986	Ron Rowan, St. John's; Joannie Powers, Providence
2001	Ruben Boumtje Boumtje, Georgetown; Ruth Riley, Notre Dame	1985	Michael Moses, St. John's; Leigh Curl, Connecticut
2000	Lavor Postell, St. John's; Cal Bouchard, Boston College		

### Val Ackerman





VAL ACKERMAN was named the fifth Commissioner of the Big East Conference on June 26, 2013. She was the founding President of the Women's National Basketball Association (WNBA) and a past President of USA Basketball, which oversees the U.S. men's and women's Olympic basketball program. She has had a long and accomplished career in the sports industry and is one of the few sports executives who has held leadership positions in both men's and women's sports at the collegiate, professional, national team and international levels.

Val attended the University of Virginia as one of the school's first female student-athlete scholarship recipients. She was a four-year starter, three-time captain and two-time Academic All-American for the Cavaliers' women's basketball team and the first 1,000-point scorer in the program's history. She graduated with high distinction with a degree in political and social thought in 1981 and played one year of professional basketball in France before earning a law degree from UCLA in 1985.

Val started her legal career as a corporate and banking associate at the New York law firm of Simpson Thacher and Bartlett and joined the National Basketball Association as a staff attorney in 1988. She was as an executive at the NBA for eight years, serving as Special Assistant to NBA Commissioner David Stern and Director (and later) Vice President of Business Affairs before being named the WNBA's first President in 1996. She guided

the league to a much-heralded launch in 1997 and headed its day-to-day operations for its first eight seasons.

In 2005, Val was elected President of USA Basketball for the 2005-08 term, leading the organization to an overall competitive record of 222-23 and gold medal performances by the U.S. men's and women's basketball teams at the 2008 Olympics in Beijing. She was one of the NBA's original appointees to the USA Basketball Board of Directors in 1989 and served as an organizational liaison with USAB during the early years of NBA participation in FIBA competitions, including the 1992 and 1996 Olympics and 1994 World Championships. A USA Basketball Board member for 23 years, Val played a key role in the long-standing success of the U.S. women's national basketball team program, which won gold medals at the 1998, 2002 and 2010 FIBA World Championships and the 1996, 2000, 2004, 2008 and 2012 Olympic Games. In 2013, Val was named the recipient of USA Basketball's Edward S. Steitz Award, which recognizes outstanding contributions in international basketball.

Val also served two terms (2006-10 and 2010-2014) as the U.S. representative for men's and women's basketball on the Central Board of the International Basketball Federation (FIBA), the sport's world governing body. She was a member of FIBA's Competition Commission and served on the Central Board of FIBA Americas, FIBA's zone authority for North, Central and South America.

Val is a member of the adjunct faculty for Columbia University's graduate sports management program, the Knight Commission on Intercollegiate Athletics, the Board of Directors of the National Consortium for Academics and Sports, and the Advisory Board of the NYU Tisch Institute for Sports Management, Media and Business. She is also a member of the Board of Directors of the Women's Basketball Hall of Fame, which inducted her as a contributor in 2011, and is a Lifetime

Trustee of the Naismith Memorial Basketball Hall of Fame, which presented her with the John Bunn Lifetime Achievement Award in 2008. She has done consulting work for the National Hockey League, which she assisted in formulating a long-term plan to support women's ice hockey, and the NCAA, for which she prepared a comprehensive white paper in 2013 on growth strategies for women's college basketball. She also worked as a free-lance columnist for espnw.com, where she authored a series of articles on the subject of women and sports and participated as a member of the espnw Advisory Board.

Val's accomplishments in the sports business have earned her numerous awards, including the University of Virginia's Distinguished Alumna Award; the March of Dimes Sports Achievement Award; induction into the GTE Academic All-America Hall of Fame: the Girls Scouts of America National Women of Distinction Juliette Award; the NOW Legal Defense and Education Fund Equal Opportunity Award; inclusion on the Atlantic Coast Conference's 50th Anniversary Women's Basketball team; induction into the International Scholar-Athlete Hall of Fame; the Women's Basketball Coaches Association President's Citation; the NCAA Silver Anniversary Award; the International Olympic Committee Women and Sport Achievement Diploma; the Sports Business Journal Champions in Sports Business Award; inclusion as a Women's Sports Foundation/espnw 40 for 40 Honoree; induction into the National Consortium for Academics and Sports Hall of Fame; the Women in Sports and Events (WISE) 20th Anniversary Women of Distinction Award; and the Arthur Ashe Institute for Urban Health Sports Ball Award.

Val is married to Charlie Rappaport, a retired tax partner of the Wall Street law firm of Simpson Thacher & Bartlett. They have two daughters, Emily (a 2014 graduate of Yale) and Sally (an undergraduate at Wesleyan University).

# 2015-2016 BIG EAST Championships

#### BIG EAST 2015-16 CHAMPIONSHIP SITES & DATES

Sport	Host	Championship Dates	Championship Site
Men's Cross Country	Xavier	October 31	Golf Center at Kings Island, Ohio
Women's Cross Country	Xavier	October 31	Golf Center at Kings Island, Ohio
Field Hockey	Old Dominion	November 6 & 8	LR Hill Sports Complex, Norfolk, Va.
Women's Soccer	Creighton	November 6 & 8	Morrison Stadium, Omaha, Neb.
Men's Soccer	Higher Seed	November 8, 12 & 15	Higher Seed
Volleyball	Creighton	November 27 & 28	D.J. Sokol Arena, Omaha, NEB.
Men's Swimming & Diving	BIG EAST	February 24-27	Nassau Aquatic Center, East Meadow, N.Y.
Women's Swimming & Diving	BIG EAST	February 24-27	Nassau Aquatic Center, East Meadow, N.Y.
Men's Indoor Track & Field	BIG EAST	February 26-27	Ocean Breeze Park, Staten Island, N.Y.
Women's Indoor Track & Field	BIG EAST	February 26-27	Ocean Breeze Park, Staten Island, N.Y.
Women's Basketball	DePaul	March 5-8	McGrath-Phillips Arena, Chicago, III.
Men's Basketball	BIG EAST	March 9-12	Madison Square Garden, New York, N.Y.
Women's Golf	BIG EAST	April 22-24	Callawassie Island Golf Course, Callawassie Island, S.C.
Men's Golf	BIG EAST	May 1-3	Callawassie Island Golf Course, Callawassie Island, S.C.
Men's Tennis	BIG EAST	April 28-May 1	TBA
Women's Tennis	BIG EAST	April 28-May 1	TBA
Men's Lacrosse	Denver	May 5 & 7	Peter Barton Lacrosse Stadium, Denver, Colo.
Women's Lacrosse	Georgetown	May 5 & 7	Multi-Sport Field, Washington, D.C.
Softball	DePaul	May 13-14	Ballpark at Rosemont, Rosemont, III.
Men's Outdoor Track & Field	BIG EAST	May 13-14	Spire Institute, Geneva, Ohio
Women's Outdoor Track & Field	BIG EAST	May 13-14	Spire Institute, Geneva, Ohio
Baseball	BIG EAST	May 26-29	Leidos Field at Ripken Stadium, Aberdeen, Md.





A year-by-year and sport-by-sport list of BIG EAST champions since the conference's inception in the 1979-80 academic year. Teams listed are those that won the respective BIG EAST postseason tournament or event with the following exceptions: all football champions are based on regular-season standings; men's lacrosse champions are based on regular-season standings in 2010 and 2011; women's lacrosse champions are based on regular-season standings from 2001-06.

Basel	pall	Men's	s Basketball	Wom	en's Basketball	Men's	s Cross Country	Wom	en's Cross Country
1985	St. John's	1980	Georgetown	1983	St. John's	1979	Providence	1982	Boston College
1986	St. John's	1981	Syracuse	1984	St. John's	1980	Providence	1983	Boston College
1987	Seton Hall	1982	Georgetown	1985	Syracuse	1981	Providence	1984	Villanova
1988	St. John's	1983	St. John's	1986	Villanova	1982	Providence	1985	Boston College
1989	Villanova	1984	Georgetown	1987	Villanova	1983	Villanova	1986	Villanova
1990	Connecticut	1985	Georgetown	1988	St. John's	1984	Providence	1987	Villanova
1991	Villanova	1986	St. John's	1989	Connecticut	1985	Providence	1988	Georgetown
1992	Providence	1987	Georgetown	1990	Providence	1986	Georgetown	1989	Villanova
1993	St. John's	1988	Syracuse	1991	Connecticut	1987	Georgetown	1990	Villanova
1994	Connecticut	1989	Georgetown	1992	Miami	1988	Providence	1991	Villanova
1995	Pittsburgh	1980	Connecticut	1993	Miami	1989	Georgetown	1992	Villanova
1996	West Virginia	1991	Seton Hall	1994	Connecticut	1990	Providence	1993	Villanova
1997	St. John's	1992	Syracuse	1995	Connecticut	1991	Providence	1994	Villanova
1998	Rutgers	1993	Seton Hall	1996	Connecticut	1992	Providence	1995	Providence
1999	Providence	1994	Providence	1997	Connecticut	1993	Villanova	1996	Providence
2000	Rutgers	1995	Villanova	1998	Connecticut	1994	Georgetown	1997	Providence
2001	Seton Hall	1996	Connecticut	1999	Connecticut	1995	Providence	1998	Villanova
2002	Notre Dame	1997	Boston College	2000	Connecticut	1996	Providence	1999	Georgetown
2003	Notre Dame	1998	Connecticut	2001	Connecticut	1997	Notre Dame	2000	Boston College
2004	Notre Dame	1999	Connecticut	2002	Connecticut	1998	Providence	2001	Georgetown
2005	Notre Dame	2000	St. John's	2003	Villanova	1999	Notre Dame	2002	Notre Dame
2006	Notre Dame	20011	Boston College	2004	Boston College	2000	Providence	2003	Notre Dame
2007	Rutgers	2002	Connecticut	2005	Connecticut	2001	Notre Dame	2004	Providence
2008	Louisville	2003	Pittsburgh	2006	Connecticut	2002	Villanova	2005	Notre Dame
2009	Louisville	2004	Connecticut	2007	Rutgers	2003	Georgetown	2006	Providence
2010	St. John's	2005	Syracuse	2008	Connecticut	2004	Notre Dame	2007	West Virginia
2011	Seton Hall	2006	Syracuse	2009	Connecticut	2005	Notre Dame	2008	Villanova
2012	St. John's	2007	Georgetown	2010	Connecticut	2006	Providence	2009	Villanova
2013	Connecticut	2008	Pittsburgh	2011	Connecticut	2007	Louisville	2010	Villanova
2014	Xavier	2009	Louisville	2012	Connecticut	2008	Georgetown	2011	Villanova
2015	St. John's	20100	West Virginia	2013	Notre Dame	2009	Syracuse	2012	Georgetown
Totals:	St. John's 8,	2011	Connecticut	2014	DePaul	2010	Syracuse	2013	Providence
Notre D	ame 5, Rutgers 3,	2012	Louisville	2015	DePaul	2011	Villanova	2014	Georgetown
	Iall 3, Villanova 2,	2013	Louisville	Totals:	Connecticut 18,	2012	Syracuse	Totals	: Villanova 14,
	ticut 3, Louisville 2,	2014	Providence		n's 3, Villanova 3,	2013	Syracuse		ence 6, Georgetown 5,
	1, West Virginia 1,	2015	Villanova		2, Miami 2,	2014	Villanova		College 4, Notre Dame 3,
Pittsbu		Totals:	Georgetown 7,		ame 1, Rutgers 1,	2015	Villanova		irginia 1.
	-		ticut 6, Syracuse 5,		se 1, Providence 1,		Providence 15,		-
			n's 3, Louisville 3,		College 1.		Dame 5,		
			Hall 2, Boston College		<u>~</u>		town 6, Villanova 6,		
			burgh 2, Providence 2,				se 4, Louisville 1.		
		2, Pitts	burgh 2, Providence 2,			Syracu	se 4, Louisville 1.		

Villanova 2, West Virginia 1.

Field I	łockey
1989	Providence
1990	Villanova
1991	Providence
1992	Connecticut
1993	Syracuse
1994	Boston College
1995	Syracuse
1996	Connecticut
1997	Boston College
1998	Connecticut
1999	Connecticut
2000	Connecticut
2001	Syracuse
2002	Connecticut
2003	Boston College
2004	Connecticut
2005	Connecticut
2006	Connecticut
2007	Connecticut
2008	Syracuse
2009	Connecticut
2010	Syracuse
2011	Syracuse
2012	Connecticut
2013	Connecticut
2014	Connecticut
	Connecticut 14,
	e 6, Boston College 3,
Provider	ice 2, Villanova 1.

#### Rowing

	-9
2004	Notre Dame
2005	Notre Dame
2006	Notre Dame
2007	Notre Dame
2008	Notre Dame
2009	Notre Dame
2010	Notre Dame
2011	Notre Dame
2012	Notre Dame
2013	Notre Dame
Totals:	Notre Dame 10.

Men's	Colf
1979	St. John's
1980	Providence
1981	St. John's
1982	St. John's
1983	St. John's
1984	St. John's
1985	Villanova
1986	St. John's
1987	St. John's
1988	St. John's
1989	St. John's
1990	Villanova
1991	Miami
1992	Seton Hall
1993	Providence
1994	Connecticut
1995	Notre Dame
1996	Notre Dame
1997	Notre Dame
1998	Georgetown
2000	Seton Hall
2001	Virginia Tech
2002	Virginia Tech
2003	Virginia Tech
2004	Notre Dame
2005	Notre Dame
2006	Notre Dame
2007	Louisville
2008	Marquette
2009	Louisville
2010	Georgetown
2011	Notre Dame
2012	Notre Dame
2013	USF

2013	USF
2014	St. John's
2015	Marquette
Totals	: St. John's 10,
Notre (	Dame 8,
Virgini	a Tech 3, Georgetown 2,
Louisv	lle 2, Providence 2,
Seton	Hall 2, Villanova 2,
Marqu	ette 2, Connecticut 1,
Miami	1, USF 1.

Men's	Lacrosse
2010	Syracuse
2011	Syracuse
2012	Syracuse
2013	Syracuse
2014	Denver
2015	Denver
Totals:	Syracuse 4, Denver 2.

#### Women's Lacrosse

2001	Georgetown
2002	Georgetown
2003	Georgetown
2004	Georgetown
2005	Georgetown
2006	Georgetown
	Syracuse
2007	Syracuse
2008	Syracuse
2009	Notre Dame
2010	Georgetown
2011	Loyola
2012	Loyola
2013	Syracuse
2014	Louisville
2015	Florida

**Totals:** Georgetown 7, Loyola 2, Syracuse 3, Syracuse 1, Notre Dame 1, Louisville 1, Florida 1.

#### Women's Golf

2003	Notre Dame	
2004	Notre Dame	
2005	St. John's	
2006	Louisville	
2007	Louisville	
2008	Notre Dame	
2009	Louisville	
2010	Louisville	
2011	Notre Dame	
2012	USF	
2013	Notre Dame	
2014	Seton Hall	
2015	Seton Hall	
Totals: Notre Dame 5,		
Louisville 4, Seton Hall 2,		
St. John	's 1, USF 1.	

Men's	Soccer
1982	Syracuse
1983	Connecticut
1984	Connecticut
1985	Syracuse
1986	Seton Hall
1987	Seton Hall
1988	Seton Hall
1989	Connecticut
1990	Boston College
1991	Seton Hall
1992	St. John's
1993	St. John's
1994	St. John's
1995	St. John's
1996	Notre Dame
1997	Rutgers
1998	St. John's
1999	Connecticut
2000	Boston College
2001	St. John's
2002	Boston College
2003	Notre Dame
2004	Connecticut
2005	Connecticut
2006	St. John's
2007	Connecticut
2008	USF
2009	St. John's
2010	Louisville
2011	St. John's
	Notre Dame
	Marquette
2014	
	St. John's 9,
	ticut 7, Seton Hall 4,
	College 3,
Notre D	ame 3, Syracuse 2,
Marque	tte 1, Providence 1,

Louisville 1, Rutgers 1, USF 1.

Wome	n's Soccer
1993	Providence
1994	St. John's
1995	Notre Dame
1996	Notre Dame
1997	Notre Dame
1998	Notre Dame
1999	Notre Dame
2000	Notre Dame
2001	Notre Dame
2002	Connecticut
2003	Villanova
2004	Connecticut
2005	Notre Dame
2006	Notre Dame
2007	West Virginia
2008	Notre Dame
2009	Notre Dame
2010	West Virginia
2011	West Virginia
2012	Marquette
2013	Marquette
2014	DePaul
	Notre Dame 11,
	ginia 3, Connecticut 2,
	te 2, Providence 1,
	's 1, Villanova 1,
DePaul	l.

#### Cafthall

Softb	all
1990	Connecticut
1991	Connecticut
1992	Connecticut
1993	Connecticut
1994	Providence
1995	Connecticut
1996	Connecticut
1997	Boston College
1998	Boston College
1999	Notre Dame
2000	Notre Dame
2001	Connecticut
2002	Notre Dame
2003	Notre Dame
2004	Seton Hall
2005	Seton Hall
2006	Notre Dame
2007	Louisville
2008	DePaul
2009	Notre Dame
2010	Syracuse
2011	Syracuse
2012	Louisville
2013	USF
2014	DePaul
	St. John's
	Connecticut 7,
	ame 6, DePaul 2,
Louisvi	lle 2, Seton Hall 2,
Syracus	se 2, St. John's 1, USF 1,
Provide	ence 1.



Men's	Swimming	Women's Swimming	Men's Tennis	. Wome	en's Tennis	Men's	Indoor
& Div	ing	& Diving	1979 Boston (	College 1982	Syracuse	Track	& Field
1980	Syracuse	1983 Pittsburgh	1980 St. John'	_	Boston College	1980	Connecticut
1981	Villanova	1984 Pittsburgh	1981 Boston (	College 1984	Syracuse	1981	Seton Hall
1992	Syracuse	1985 Pittsburgh	1982 Boston (	_	Syracuse	1982	Seton Hall
1983	Pittsburgh	1986 Pittsburgh	1983 Boston (	_	Boston College	1983	Villanova
1984	Pittsburgh	1987 Pittsburgh	1984 Boston (	_	Boston College	1984	Seton HalL
1985	Pittsburgh	1988 Pittsburgh	1985 Boston (	_	Boston College	1985	Villanova
1986	Pittsburgh	1989 Pittsburgh	1986 Boston (	_	Boston College	1986	Villanova
1987	Pittsburgh	1990 Pittsburgh	1987 Boston (		Boston College	1987	Pittsburgh
1988	Pittsburgh	1991 Pittsburgh	1988 Boston (		Miami	1988	Georgetown
1989	Pittsburgh	1992 Villanova	1989 Georgeto		Miami	1989	Georgetown
1990	Pittsburgh	1993 Villanova	1990 Boston (		Miami	1990	Georgetown
1991	Pittsburgh	1994 Villanova	1991 St. John'		Miami	1991	Georgetown
1992	Pittsburgh	1995 Villanova	1993 Miami	1996	Notre Dame	1992	Syracuse
1993	Villanova	1996 Villanova	1994 Miami	1997	Notre Dame	1993	Seton Hall
1994	Pittsburgh	1997 Notre Dame	1995 Miami	1998	Miami	1994	Georgetown
1995	Miami	1998 Notre Dame	1996 Notre Da		Notre Dame	1995	Georgetown
1996	Syracuse	1999 Notre Dame	1997 Miami	2000	Miami	1996	Georgetown
1997	Pittsburgh	2000 Notre Dame	1998 Miami	2001	Notre Dame	1997	Connecticut
1998	Pittsburgh	2001 Notre Dame	1999 Notre Da	me 2002	Miami	1998	Georgetown
1999	Pittsburgh	2002 Notre Dame	2000 Miami	2003	Notre Dame	1999	Georgetown
2000	Pittsburgh	2003 Notre Dame	2001 Miami	2004	Miami	2000	Georgetown
2001	Pittsburgh	2004 Notre Dame	2002 Notre Da	me 2005	Notre Dame	2001	Georgetown
2002	Pittsburgh	2005 Notre Dame	2003 Miami	2006	Notre Dame	2002	Connecticut
2003	Pittsburgh	2006 Notre Dame	2004 Notre Da		USF	2003	Notre Dame
2004	Pittsburgh	2007 Notre Dame	2005 Notre Da		Notre Dame	2004	Connecticut
2005	Notre Dame	2008 Notre Dame	2006 Louisville		Notre Dame	2005	Notre Dame
2006	Notre Dame	2009 Notre Dame	2007 Notre Da		Notre Dame	2006	Connecticut
2007	West Virginia	2010 Notre Dame	2008 Notre Da	me 2011	Notre Dame	2007	Notre Dame
2008	Notre Dame	2011 Louisville	2009 USF	2012	Notre Dame	2008	Connecticut
2009	Notre Dame	2012 Louisville	2010 Louisville	e 2013	Notre Dame	2009	Connecticut
2010	Louisville	2013 Louisville	2011 Louisville		DePaul	2010	Notre Dame
2011	Louisville	2014 Villanova	2012 Louisville		DePaul	2011	Connecticut
2012	Notre Dame	2015 Villanova	2013 Notre Da		Notre Dame 13, Miami 8,	2012	Notre Dame
2013	Notre Dame	Totals: Notre Dame 14,	2014 St. John'	s Boston	College 6, DePaul 2,	2013	Connecticut
2014	Xavier	Pittsburgh 9, Villanova 7,	2015 St. John'	s USF 1,	Syracuse 1.	2014	Villanova
2015	Xavier	Louisville 3.	Totals: Boston Co			2015	Villanova
Totals:	Pittsburgh 19,		Miami 8, Notre Da			Totals:	Georgetown 11,
Notre D	ame 6, Syracuse 3,		St. John's 4, Louis	sville 4,		Connec	ticut 9,
Villanov	va 2, Louisville 2,		Georgetown 1, US			Notre D	ame 5, Villanova 4,
Xavier 2	2, West Virginia 1,					Seton F	lall 4, Pittsburgh 1,
Miami :	1.					Syracus	se 1.



Providence captured the 2014 BIG EAST Men's Soccer Championship title, earning the first league crown in Friar history after three previous appearances in the final.

	n's Indoor		Outdoor
	& Field		& Field
1983	Villanova	1981	Villanova
1984	Villanova	1982	Connecticut
1985	Villanova	1983	Villanova
1986	Villanova	1984	Villanova
1987	Villanova	1985	Villanova
1988	Villanova	1986	Villanova
1989	Pittsburgh	1987	St. John's
1990	Villanova	1988	Georgetown
1991	Villanova	1989	Pittsburgh
1992	Georgetown	1990	Georgetown
1993	Villanova	1991	Georgetown
1994	Seton Hall	1992	Georgetown
1995	Georgetown	1993	Georgetown
1996	Georgetown	1994	Pittsburgh
1997	Villanova	1995	Georgetown
1998	Georgetown	1996	Georgetown
1999	Pittsburgh	1997	Georgetown
2000	Villanova	1998	Georgetown
2001	Georgetown	1999	Georgetown
2002	Notre Dame	2000	Notre Dame
2003	Miami	2001	Georgetown
2004	Miami	2002	Connecticut
2005	Pittsburgh	2003	Notre Dame
2006	Notre Dame	2004	Notre Dame
2007	Georgetown	2005	Rutgers
2008	Connecticut	2006	Notre Dame
2009	Connecticut	2007	Louisville
2010	Villanova	2008	Notre Dame
2011	Louisville	2009	Notre Dame
2012	Georgetown	2010	Notre Dame
2013	Notre Dame	2011	Connecticut
2013	Villanova	2012	Notre Dame
	Villanova	2013	Connecticut
		2014	Villanova
Totals: Villanova 13,		2015	Villanova
Georgetown 7, Pittsburgh 3,		<b>Totals:</b> Georgetown 11,	
Notre Dame 3, Connecticut 2,		Notre Dame 8, Villanova 7,	
Miami 2, Louisville 1, Seton Hall 1.		Connecticut 4, Pittsburgh 2,	
SELUII H	111 1.		's 2, Louisville 1,
		or Joill	o ∠, Luuisviile 1,

Rutgers 1.

Wom	en's Outdoor
Track	t & Field
1983	Villanova
1984	Villanova
1985	Villanova
1986	Connecticut
1987	Villanova
1988	Villanova
1989	Villanova
1990	Pittsburgh
1991	Pittsburgh
1992	Georgetown
1993	Seton Hall
1994	Pittsburgh
1995	Connecticut
1996	Georgetown
1997	Villanova
1998	Miami
1999	Miami
2000	Villanova
2001	Miami
2002	Miami
2003	Miami
2004	Miami
2005	Pittsburgh
2006	Pittsburgh
2007	Notre Dame
2008	Louisville
2009	Louisville
2010	Louisville
2011	Louisville
2012	Louisville
2013	Notre Dame
2014	Villanova
2015	Villanova
Totals:	Villanova 10, Miami
	sville 5, Pittsburgh 5,
	ticut 2, Georgetown 2,
Notre D	Dame 2, Seton Hall 1.

wom	en's Volleyball
1982	Pittsburgh
1983	Providence
1984	Pittsburgh
1985	Providence
1986	Pittsburgh
1987	Providence
1988	Pittsburgh
1989	Pittsburgh
1990	Pittsburgh
1991	Pittsburgh
1992	Pittsburgh
1993	Pittsburgh
1994	Pittsburgh
1995	Notre Dame
1996	Notre Dame
1997	Notre Dame
1998	Notre Dame
1999	Georgetown
2000	Notre Dame
2001	Notre Dame
2002	Notre Dame
2003	Pittsburgh
2004	Notre Dame
2005	Notre Dame
2006	Louisville
2007	St. John's
2008	Louisville
2009	Louisville
2010	Louisville
2011	Cincinnati
2012	Louisville
2013	Marquette
2014	Creighton
Totals:	: Pittsburgh 11,
Notre D	ame 9, Louisville 5,
Provide	ence 3, Marquette 1,
Creight	ton 1, Cincinnati 1,
OTOISIII	town 1, St. John's 1.



## **BIG EAST Presidents**














Creighton University





Dr. Michael R. Lovell

Marquette University



Providence College





## **BIG EAST Athletic Directors**









Creighton University

Jean Lenti Ponsetto DePaul University









Joseph Oliva, Esq. Interim Athleic Director St. John's University

Pat Lyons Seton Hall University





### BIG EAST Notebook





#### XAVIER MADE THE SWEET 16 IN WEST REGIONAL

The No. 6 seed Xavier Musketeers advanced to the Sweet 16 round of the NCAA West Regional before losing 68-60 to No. 2 seed Arizona at the Staples Center in Los Angeles, Calif. The Musketeers made it to the Sweet 16 after victories over Mississippi (75-67) and Georgia State (75-67) in Jacksonville, Fla. Xavier made its seventh trip to the Regional Semifinals overall and the third since 2010. The Musketeers were also a No. 6 seed in the BIG EAST Tournament. They reached the finals before losing to regular-season champion Villanova (69-52).

#### **EIGHT WERE RANKED**

Eight of the 10 BIG EAST teams were ranked at some point during last season. In the final polls, Villanova was No. 2 in the Associated Press poll and No. 9 in the USA Today poll. Georgetown was No. 22 in the AP poll and Xavier was No. 22 in the USA Today poll. Butler finished 24th in AP and 23rd in USA Today. Providence received votes in both polls.

#### **BIG EAST LANDED SIX IN THE BIG DANCE**

Six of 10 BIG EAST schools received NCAA bids. The Big 12, with seven of 10, was the only other conference to place more than half of its teams in the NCAA Tournament. Villanova was a No. 1 seed in the East Regional. Georgetown was a No. 4 seed in the South Regional. Butler, Providence and Xavier were No. 6 seeds. The Bulldogs were in the Midwest Regional. The Friars were in the East Regional. The Musketeers were in the West Regional, but began in Jacksonville, Fla. St. John's was the No. 9 seed in the South Regional.

#### VILLANOVA: REGULAR-SEASON CHAMPS, TOURNEY CHAMPS, NO. 1 NCAA SEED

Villanova won its second straight BIG EAST regular-season crown with its second straight 16-2 league record. This year, the Wildcats also won the BIG EAST Tournament title, taking Xavier 69-52 in the title game. Villanova ended the regular season winning 12 games in a row plus three tournament games. They are the first team in BIG EAST history to win 15 games in a row against league foes in the same season. VU finished the season with a 33-3 overall record.

#### **BIG EAST EXCELLED IN NON-CONFERENCE PLAY**

BIG EAST Teams put together an outstanding record against non-conference competition with many wins coming against quality competition. The league compiled a combined 94-30 (.758) in the regular season.

#### **GAVITT TIPOFF GAMES HELP START THE SEASON**

The Gavitt Tipoff Games, announced last year as an annual early-season series played between the BIG EAST and the Big Ten Conferences, begins this year. The series is named in honor of Dave Gavitt, founder of the BIG EAST and basketball visionary. It will include eight games during the first full week of the regular season with each conference playing at home four times.

This year's schedule: Tuesday, Nov. 17		
DePaul at Penn State Nebraska at Villanova Georgetown at Maryland	5:00 8:30 9:00	ESPNU FS1 ESPN2
Wednesday, Nov. 18 Illinois at Providence	7:00	FS1
<b>Thursday, Nov. 19</b> Rutgers at St. John's Creighton at Indiana Iowa at Marquette	7:00 7:00 9:00	FS1 BTN FS1
<b>Friday, Nov. 20</b> Xavier at Michigan	9:00	BTN



#### **NEW SCHOOL IMPACT**

In just two seasons, new members Xavier, Butler and Creighton have made substantial contributions to BIG EAST success. The three schools have earned four NCAA invitations and two already have played in The BIG EAST Tournament title game at Madison Square Garden. This past year, Xavier reached the Sweet 16 round of the NCAA Tournament after being the runner-up in the BIG EAST Tournament. The Musketeers finished 23-14. They also earned an NCAA bid in 2014. Butler put together a 23-11 campaign that reached the third round of the NCAA Tournament last March. The Bulldogs climbed from a hard-luck 4-14 league record two seasons ago to 12-6 this past season which tied the fourth-best turnaround in league history. Creighton made the 2014 NCAA tourney and finished 27-8 overall and 14-4 in the BIG EAST. The Bluejays, who were led by National Player of the Year Doug McDermott, took second place in the league in the regular season and reached the final of the BIG EAST Tournament.

## VILLANOVA NEEDED HART TO WIN BIG EAST TOURNAMENT

Last year, Villanova won its second straight outright BIG EAST regular-season title for the first time in league history. Josh Hart helped the Wildcats win only their second BIG EAST Tournament crown. He averaged 17.6 points while shooting 72.4 percent from the field and 64.3 percent from the floor from 3-point range in helping lead the Wildcats past, in order, Marquette (84-49), Providence (63-61) and Xavier (69-52). Hart won the Dave Gavitt Trophy as the tourney's Most Outstanding Player. He is the first non-starter to win the award. Hart also won the BIG EAST Sixth Man of the Year award.

#### **MULLIN, LEITAO ARE BIG EAST'S NEW COACHES**

Chris Mullin of St. John's and Dave Leitao of DePaul are the league's new head coaches for 2015-16. Mullin is considered one of the BIG EAST's greatest players. Leitao, previously a successful head coach at DePaul, served as an assistant coach for a powerhouse Connecticut program that won an NCAA title under his watch.

#### **Chris Mullin**

Mullin was named head coach at his alma mater on March 31. He has spent the last two years working for the Sacramento Kings as a senior advisor and previously served as the Executive Vice President for Basketball Operations for the Golden State Warriors. He spent 13 years of his 16-season NBA playing career with the Warriors. At St. John's, he was the only player to win



BIG EAST Player of the Year honors three times. In his senior season (1984-85), he averaged 19.8 points and led the team to a national No. 1 ranking and the 1985 NCAA Final Four. He is a two-time Olympic gold medalist and was a member of the 1992 "Dream Team." Mullin had his jersey retired by the Warriors (#17) and St. John's (#20). Mullin was inducted into both the Naismith Memorial Basketball Hall of Fame and the National Collegiate Basketball Hall of Fame in 2011.

#### Dave Leitao

Leitao, whose appointment was announced on March 29, is returning to the Blue Demons after leading the program to three postseason appearances from 2002-05. DePaul went to the NCAA Tournament in 2004 and made two other NIT appearances. His three-year record was 58-34. Leitao also served two terms on the Connecticut staff. He was the associate head coach for six



seasons (1996-2002) and helped the Huskies win the 1999 NCAA title. He also was an assistant coach for an eight-year stint (1986-1994) with the Huskies. During Leitao's 14 seasons on coach Jim Calhoun's staff, UConn made eight NCAA appearances, four NIT trips, won five BIG EAST regular-season championship and four BIG EAST Tournament crowns. Leitao also was the head coach at Virginia (2005-09) and Northeastern (1994-96), his alma mater.

#### BIG EAST SCHOOLS ARE NCAA TOURNAMENT HOSTS

The NCAA announced that the BIG EAST and St. John's will co-host the 2017 East Regional of the NCAA Championship at Madison Square Garden. The BIG EAST and St. John's hosted the NCAA East Regional at MSG last March. For the 2015 NCAA Championship, Creighton hosted Second and Third Round games at the CenturyLink Center. The Bluejays also will host the 2018 Midwest Regional. Providence will host 2016 First and Second Rounds and Marquette will do the same in 2017.

#### ATTENDANCE ABOUNDS

BIG EAST fans continued to show their loyal support last season. According to the NCAA, all 10 league schools ranked among the top 83 in attendance for 2014-15. That's among 351 Division I teams.

Creighton ranked sixth nationally by attracting an average of 17,048 fans at the CenturyLink Center. The Bluejays have finished among the top six in attendance for the last four seasons and have been ranked in the top 25 for the past 10 years. Marquette ranked 22nd with an average of 13,657 fans at the BMO Harris Bradley Center. The Golden Eagles have been ranked in the top 25 in all of their 10 seasons as a member of the BIG EAST.

Three more schools were ranked in the 40s. Xavier was 42nd for a second straight season, averaging 9,998 fans at the Cintas Center and enjoying nine sellouts. Villanova was 44th followed by Georgetown at 45th. The Wildcats averaged 9,639 fans playing at The Pavilion and the Wells Fargo Center. Villanova has sold out 158 straight games at The Pavilion. Georgetown moved up six places this year with an average of 9,630 fans at the Verizon Center.

Providence ranked 52nd after averaging 8,614 fans at the Dunkin' Donuts Center. Three more BIG EAST schools ranked in the 60s: Seton Hall (63rd--7,587), St. John's (65th--7,463) and Butler (66th—7,373). Seton Hall increased its average by 1,250 fans, the 18th largest jump in the nation. DePaul was 83th with an average of 6,238 fans.

For the second straight year, the BIG EAST ranked fifth among conferences with an overall average of 9,853.

#### **BIG EAST RETURNING CAREER LEADERS**

The following BIG EAST returning players have the highest career totals in their respective categories (BIG EAST games only).

Points	800	D'Vauntes Smith-Rivera, Georgetown
Scoring Average	16.3	Kellen Dunham, Butler
Rebounds	342	Daniel Ochefu, Villanova
Rebounding Average	10.7	Angel Delgado, Seton Hall
3-point Field Goals	117	Ryan Arcidiacono, Villanova
Assists	194	Ryan Arcidiacono, Villanova
Assists Average	5.00	Kris Dunn, Providence
Blocks	59	Daniel Ochefu, Villanova
Blocks Average	2.06	Luke Fischer, Marquette
Steals	71	Kris Dunn, Providence
Steals Average	1.97	Kris Dunn, Providence

#### **2015-16 IN-SEASON TOURNAMENS**

Every BIG EAST school will participate in at least one prestigious in-season tournament this season. Here is a look at some of the matchups:

Event	First Game	Second Opponent
Puerto Rico Tipoff	11/19 vs. Missouri St.	Minnesota/Temple
MGM Grand Event	11/23 vs. Rutgers	Clemson/UMass
Paradise Jam	11/20 vs. South Carolina	Florida St./Hofstra
2K Classic	11/20 vs. Wisconsin	Duke/VCU
Legends Classic	11/23 vs. LSU	NC State/Arizona St.
Wooden Legacy	11/26 vs. Evansville	Arizona/Santa Clara
Maui Invitational	11/23 vs. Vanderbilt	Indiana/Wake Forest
Charleston Classic	11/19 vs. Long Beach St.	Virginia/Bradley
NIT Tip-Off	11/26 vs. Stanford	Arkansas/Georgia Tech
Orlando Classic	11/26 vs. Alabama	Wichita State/USC
	Puerto Rico Tipoff MGM Grand Event Paradise Jam 2K Classic Legends Classic Wooden Legacy Maui Invitational Charleston Classic NIT Tip-Off	Puerto Rico Tipoff 11/19 vs. Missouri St.  MGM Grand Event 11/23 vs. Rutgers  Paradise Jam 11/20 vs. South Carolina 2K Classic 11/20 vs. Wisconsin Legends Classic 11/23 vs. LSU  Wooden Legacy 11/26 vs. Evansville  Maui Invitational 11/23 vs. Vanderbilt Charleston Classic 11/19 vs. Long Beach St.  NIT Tip-Off 11/26 vs. Stanford

<sup>\*</sup>Teams will play two games on campus before advancing to the championship rounds.



#### PROVIDENCE'S KRIS DUNN NAMED PRESEASON PLAYER OF THE YEAR; VILLANOVA'S BRUNSON SELECTED PRESEASON ROOKIE OF THE YEAR

Providence guard Kris Dunn has been selected 2015-16 BIG EAST Preseason Player of the Year by a vote of the league's head coaches. Villanova freshman guard Jalen Brunson has been named BIG EAST Preseason Rookie of the Year.

Dunn, a 6-4 junior, has already been mentioned on some Preseason All-America Teams. Last season, he shared BIG EAST Player of the Year honors with Villanova's Ryan Arcidiacono. Dunn also was named BIG EAST Defensive Player of the Year. He was the first guard in BIG EAST history to share Player of the Year and Defensive Player of the Year awards in the same season.

Last season, Dunn averaged 15.6 points and 5.5 rebounds. His 7.5 assist average and his 2.7 steals mark ranked first in the BIG EAST. Dunn was third nationally in assists and fifth in steals. One of the league's top all-around performers, he also became the 14th player in BIG EAST history to record a triple-double in a league game with 27 points, 11 rebounds and 10 assists in a win over DePaul last year. A native of New London, Conn., Dunn is the second Providence player to earn BIG EAST Preseason Player of the Year honors. Ryan Gomes was the Preseason Player of the Year in 2004-05.

Villanova's Brunson, a heralded 6-2 freshman guard, has already earned plaudits by helping the USA Basketball U-19 team win a gold medal at the World Championships over the summer. As a prep senior at Adlai Stevenson H.S. in Lincolnshire, III., he was a McDonald's All-American and Mr. Basketball in Illinois.

The 2015-16 Preseason All-BIG EAST First Team includes Villanova's Arcidiacono, Georgetown's D'Vauntes Smith-Rivera, Xavier's Jalen Reynolds and two Butler standouts, Kellen Dunham and Roosevelt Jones.

Arcidiacono helped lead Villanova to a BIG EAST regular-season title, a BIG EAST Tournament crown and a 33-3 overall record last season. The 6-3 senior guard averaged 10.1 points and ranked second in the BIG EAST in assist/turnover ratio at 2.7. He has been the Wildcats' team captain since the middle of his freshman season.

Smith-Rivera has been a four-year contributor for the Hoyas. The 6-3 senior is coming off a season of averaging 16.3 points and helping his team reach the third round of the NCAA Tournament and finishing with a 22-11 record. He was an All-BIG EAST First Team selection.

Reynolds was a key contributor off the bench last season in Xavier's NCAA Sweet 16 run. The 6-10 junior averaged 9.9 points and 6.1 rebounds for the season, but played his best basketball at the end of the year when

he averaged 12.0 points in the Musketeers' six postseason games. He made the BIG EAST All-Tournament Team.

Dunham and Jones were critical to Butler's return to the postseason last March. Dunham, one of the BIG EAST top perimeter shooters, earned All-BIG EAST First Team honors after averaging 16.5 points. He is the conference's top returning scorer and shot 41 percent from 3-point range. Jones is a versatile performer who usually fills up his line in the box score. The 6-4 forward averaged 12.7 points, 5.2 rebounds and 3.7 assists. He averaged 35.5 minutes of playing time, second in the BIG EAST.

The Preseason All-BIG EAST Second Team includes a senior from Villanova, a junior from DePaul, a pair of sophomores from Seton Hall and a freshman from Marquette.

Daniel Ochefu is the Villanova upperclassman on the second team. The 6-11 senior forward averaged 9.2 points and 8.5 rebounds in only 24.0 minutes per game last season. He shot 64.4 percent from the floor.

The DePaul junior is guard Billy Garrett, Jr., who made All-BIG EAST Honorable Mention last year after averaging 12.3 points and 3.9 assists. He was the BIG EAST Rookie of the Year two seasons ago.

The Seton Hall sophomore duo is forward Angel Delgado and guard Isaiah Whitehead. Delgado won the BIG EAST Rookie of the Year award after averaging 9.3 points and 9.8 rebounds. The 6-9 sophomore won the BIG EAST rebounding crown by averaging 10.7 boards in league play. Whitehead was the BIG EAST Preseason Rookie of the Year last season. He missed part of the campaign with a hand injury but still made the BIG EAST All-Rookie Team by averaging 12.0 points and 3.9 rebounds.

Henry Ellenson, a 6-10 freshman from Marquette, who was ranked by the national recruiting services as an elite prospect. He was a McDonald's and Parade All-American as a prep senior at Rice Lake, Wis. and the Co-Winner of the Wisconsin Mr. Basketball honor. He is the first freshman to earn preseason All-BIG EAST First or Second Team honors since the Preseason All-Rookie Team was discontinued in 1992-93.

The Preseason All-BIG EAST Honorable Mention group of four players includes Villanova's Brunson along with sophomore forward Isaac Copeland of Georgetown, junior center Luke Fischer of Marquette and sophomore guard Trevon Bluiett. Copeland and Bluiett made the BIG EAST All-Rookie Team. Fischer averaged 11.0 points, 4.8 rebounds and 2.2 blocked shots.



Kris Dunn, Providence

#### 2015-16 BIG EAST Preseason Player of the Year

Kris Dunn, Providence G, Jr., 6-4, 220, New London, Conn..

#### 2015-16 BIG EAST Preseason Rookie of the Year

Jalen Brunson, Villanova G. Fr., 6-2, 199, Lincolnshire, III.

#### 2015-16 BIG EAST Preseason All-BIG EAST First Team

Kellen Dunham, Butler G, Sr., 6-6, 200, Pendleton, Ind.

Roosevelt Jones, Butler F, Sr., 6-4, 225, O'Fallon, III.

D'Vauntes Smith-Rivera, Georgetown G, Sr., 6-3, 214, Indianapolis, Ind.

Ryan Arcidiacono, Villanova G, Sr., 6-3, 195, Langhorne, Pa.

Jalen Reynolds, Xavier F, Jr., 6-10, 232, Detroit, Mich.

#### 2015-16 BIG EAST Preseason All-BIG EAST Second Team

Billy Garrett, Jr., DePaul G, Jr., 6-6, 205, Chicago, III.

Henry Ellenson, Marquette F, Fr., 6-10, 245, Rice Lake, Wis.

Angel Delgado, Seton Hall F, So., 6-9, 230, Bajos De Haina, DR

Isaiah Whitehead, Seton Hall G, So., 6-4, 210, Brooklyn, N.Y.

Daniel Ochefu, Villanova F, Sr., 6-11, 245, Baltimore, Md.

#### 2015-16 Preseason All-BIG EAST Honorable Mention

Isaac Copeland, Georgetown F, So., 6-9, 220, Raleigh, N.C.

Luke Fischer, Marquette C, Jr., 6-11, 245, Germantown, Wis.

Jalen Brunson, Villanova G, Fr., 6-2, 199, Lincolnshire, III.

Trevon Bluiett, Xavier G, So., 6-6, 215, Indianapolis, Ind.

#### VILLANOVA PICKED UNANIMOUSLY AGAIN TO WIN IN COACHES' POLL

**Villanova**, for the second straight season, is the unanimous pick to win the 2015-16 BIG EAST regular-season crown in the BIG EAST Preseason Coaches' Poll. The Wildcats received all nine possible first-place votes and a total of 81 points. Coaches did not place their own teams on their ballots.

The Wildcats proved the coaches prophetic last year as they captured their second straight regular-season BIG EAST crown with a 16-2 mark and went on to win the BIG EAST Tournament. Overall, Villanova enjoyed one of its greatest seasons ever with a 33-3 overall mark – the most victories in school history – and a No. 2 ranking in the final Associated Press poll.

The Wildcats return only two starters from last year's squad, but coach Jay Wright appears to have many capable players ready to assume larger roles in '15-16. He also expects a heralded recruiting class to offer some immediate contributions. The returning starters are senior guard Ryan Arcidiacono, the BIG EAST Co-Player of the Year last season, and senior forward Daniel Ochefu. Arcidiacono averaged 10.1 ppg and was second in the BIG EAST in assist/turnover ratio at 2.7. Ochefu averaged 9.2 points and 8.5 rebounds while shooting 64.4 percent from the floor. Junior guard Josh Hart averaged 10.1 ppg as a top reserve. He was named BIG EAST Sixth Man of the Year and won the Dave Gavitt Trophy as the Most Outstanding Player in the BIG EAST Tournament.

**Georgetown** was picked second in the poll for a second straight season. The Hoyas, who picked up 70 points in the poll, tied Butler for second place last year with a 12-6 league record. They finished 22-11 overall and advanced to the third round of the NCAA Tournament. This season, the Hoyas will look to senior guard D'Vauntes Smith-Rivera, who averaged 16.3 ppg while earning a spot on the All-BIG EAST First Team. Coach John Thompson III also received impressive contributions from a group of freshmen, including forwards L.J. Peak and Isaac Copeland, both of whom made the BIG EAST All-Rookie Team.

**Butler** finished just behind Georgetown in the poll in third place with 67 points. The Bulldogs, who were tied for seventh in last year's poll, also made it to the third round of the NCAA Tournament last season and finished 23-11. Coach Chris Holtmann should feel comfortable building around guard Kellen Dunham and forward Roosevelt Jones. Dunham, one of the BIG EAST's top shooters, is the league's top returning scorer with a 16.5 average. He was an All-BIG EAST First Team pick. Jones is a versatile performer who averaged 12.7 points, 5.2 rebounds and 3.7 assists.

**Xavier** was slotted for fourth place with 55 points. The Musketeers have made the NCAA Tournament in each of their first two seasons of the BIG EAST. Last year, they advanced farther in the NCAAs than any league team by making the West Region semifinals, Xavier's fifth appearance in the Sweet 16 in the last eight seasons. The Musketeers were 23-14 overall. This year, coach Chris Mack can turn to three returning starters, including All-BIG EAST Rookie selection Trevon Bluiett, guard Remy Abell and forward James Farr. Junior forward Jalen Reynolds was a top reserve who averaged 9.9 points and 6.1 rebounds.

**Providence** finished fifth in the poll with 45 points. The Friars will build around junior guard Kris Dunn, the 2015-16 Preseason BIG EAST Player of the Year. Last year, he shared BIG EAST Player of the Year honors with Villanova's Arcidiacono. Dunn also won BIG EAST Defensive Player of the Year honors. He is the first player in the history of the league to garner Player of the Year and Defensive Player of the Year accolades in the same season. Dunn averaged 15.6 points, 5.5 rebounds and a league-leading 7.5 assists and 2.7 steals. Coach Ed Cooley will assemble a supporting cast that will include forward Ben Bentil and guard Jalen Lindsey who earned starting duty as freshmen.

**Marquette** finished just behind Providence in the poll with 44 points. The optimism for the Golden Eagles is focused on coach Steve Wojociechowski's highly rated recruiting class. Freshmen forward Henry Ellenson, also a preseason All-BIG EAST Second Team selection, is expected to make an immediate impact along with a few of his classmates. Guard Duane Wilson and center Luke Fischer established themselves as solid starters in their first seasons at Marquette. Wilson made the BIG EAST All-Rookie Team after averaging 11.9 points which led all freshmen in the league. Fischer averaged 11.0 points, 4.8 points and 2.2 blocked shots.

**Seton Hall** was picked seventh with 27 points. The Pirates finished 16-15 last year with a lineup that included several freshmen. Forward Angel Delgado was the BIG EAST Rookie of the Year after averaging 9.8 points and 10.5 rebounds. He won the BIG EAST rebounding crown by averaging 10.7 boards in league games. Guard Isaiah Whitehead made the BIG EAST All-Rookie Team after averaging 12.0 points and 3.9 rebounds. Guard Khadeen Carrington, another freshman, was in coach Kevin Willard's guard rotation and averaged 8.8 points.

Pts. 81 70 67 55 45
70 67 55
67 55
55
45
44
27
25
23
13

**DePaul** was picked eighth in the poll with 25 points. Coach Dave Leitao returns for his second stint with the Blue Demons. He had a successful three-year run from 2002-05 which included an NCAA Tournament berth. His 2015-16 squad will feature three returning double-figure scorers. Guard Billy Garrett, Jr., the BIG EAST Rookie of the Year two seasons ago, averaged 12.3 points and 3.9 assists last year. Forward Myke Henry averaged 12.0 points and a team-high 5.4 rebounds. Forward Tommy Hamilton IV posted averages of 10.0 points and 5.3 boards.

**Creighton** was placed ninth in the poll with 23 points. Last year, the Bluejays were expected to be in a regrouping mode after the Doug McDernott era concluded. They were certainly competitive, but the Bluejays absorbed four one-point losses and lost five more games by between two and four points. Coach Greg McDermott will be able to plug in two transfers who are expected to contribute immediately, guard Maurice Watson, Jr. and forward Cole Huff. Forward Toby Hegner enjoyed a strong freshman season by averaging 6.7 points and 3.4 rebounds.

**St. John's** finished 10th in the poll with 13 points. Chris Mullin, one of St. John's and the BIG EAST's greatest players, starts his first year as a head coach. His first Red Storm squad will bear no resemblance to last year's senior-laden team that finished 21-12 and advanced to the NCAA Tournament. No starters return and Mullin will construct a lineup built around a group of transfers and freshmen.

### The BIG EAST on Television



#### FOX SPORTS CONTINUES AS THE HOME FOR BIG EAST BASKETBALL

Extensive television coverage has always been a staple of BIG EAST basketball. This year, the BIG EAST Conference television schedule features another year of outstanding exposure through the league's partnership with FOX Sports.

FS1, a widely distributed national sports channel, will carry more than 100 BIG EAST games nationally, and FOX broadcast network will increase its coverage of BIG EAST action to 12 games, all on weekends. All 90 conference regular-season games will be nationally televised. Gus Johnson and Bill Raftery will be back to serve as FOX Sports' lead announce team.

The schedule includes the annual five-game New Year's Marathon on FS1 and a third consecutive season of double round-robin competition culminating with the 2016 BIG EAST Tournament at Madison Square Garden.

The BIG EAST will start league play on Dec. 30 and 31. On Dec. 30, Seton Hall plays at Marquette and Georgetown travels to DePaul. The three games on Dec. 31 are: Xavier at Villanova, Providence at Butler, and Creighton versus St. John's at Carnesecca Arena.

The New Year's Marathon will take place on Saturday, Jan. 2, with all 10 teams in action on FS1. The games will begin at 11 a.m. ET with DePaul at Seton Hall and end at approximately midnight when Villanova at Creighton concludes.

CBS Sports and CBS Sports Network again will televise selected BIG EAST conference games, with CBS Sports carrying two league games and CBS Sports Network set to air 14 conference contests. CBS Sports Network also will televise at least four non-league games.

FS1 and the FOX Broadcast Network will combine to cover the 2016 BIG EAST Tournament at Madison Square Garden on March 9-12. FSI will carry the First Round, Quarterfinals and Semifinals before the Championship Game moves over to the FOX Broadcast Network. The BIG EAST Tournament, which will be held at the World's Most Famous Arena for the 34th consecutive year, is college basketball's longest running postseason basketball conference tourney held at the same venue.

FS1 will telecast the four BIG EAST home contests in the inaugural Gavitt Tipoff Games, an eight-year, eight-game series between the BIG EAST and The Big Ten Conference held during the first full week of the regular season. Those games are: Nebraska at Villanova on Nov. 17, Illinois at Providence on Nov. 18, and Rutgers at St. John's along with Iowa at Marquette on Nov. 19.







FS1 To Telecast Over 100 Games Nationally; New Year's Marathon Runs On Jan. 2



#### **HIGHLIGHTS OF THE 2015-16 SCHEDULE INCLUDE:**

- The New Year's Marathon on Jan. 2 starts with DePaul at Seton Hall from the Prudential Center at 11 a.m. ET. At 1 p.m., Butler visits Xavier at the Cintas Center, followed by St. John's at Providence at the Dunkin' Donuts Center at 3:30 p.m. Marquette travels to the Verizon Center to play Georgetown at 5:30 p.m. The marathon is capped by Villanova at Creighton from the CenturyLink Center at 10 p.m.
- BIG EAST coverage on FOX broadcast network includes nine league games and three non-league contests. The non-conference slate of FOX games is scheduled for three straight Saturdays in December: Georgetown hosts Syracuse in a renewal of their legendary rivalry on Dec. 5 at the Verizon Center at 1 p.m.; Xavier hosts local rival Cincinnati on Dec. 12 at the Cintas Center at 5:30 p.m.; and Seton Hall will meet visiting Wichita State on Dec. 19 at noon at the Prudential Center. BIG EAST league play on FOX starts with Providence at Villanova on Jan. 23. On March 5, the last day of the regular season, FOX will carry Georgetown at Villanova at noon, followed by either Marquette at Butler or Creighton at Xavier. FOX broadcast network schedule is listed in this release following the composite league schedule.
- CBS Sports will broadcast three games involving BIG EAST teams: Villanova plays at Georgetown on Saturday, Jan. 16, at 1 p.m., Georgetown travels to Connecticut on Saturday, Jan. 23, and on Saturday, Feb. 27, Butler travels to Georgetown at noon. CBS Sports Network again will carry a lineup of strong league contests, including 14 conference games and at least four non-conference games.
- The 2015-16 regular season will come to a close on Saturday, March 5 with all 10 teams in action battling for seeding for the following week's BIG EAST Tournament. The matchups are: Providence at St. John's, Georgetown at Villanova, Marquette at Butler, Seton Hall at DePaul and Creighton at Xavier. The FOX broadcast network will televise Georgetown at Villanova and then either Marquette at Butler or Creighton at Villanova.
- BIG EAST Tournament coverage begins on FS1 with a first round doubleheader on Wednesday, March 9. Quarterfinal doubleheaders will be played Thursday afternoon and evening, March 10.
   The semifinal doubleheader is held Friday, March 11, followed by the championship game on the FOX Broadcast Network on Saturday evening, March 12.
- FS2 and the FOX Sports Regional Networks will air games not carried by FOX, FS1, CBS and CBS Sports Network, including conference and non-conference contests.



## FOX BROADCAST NETWORK SCHEDULE

		Time (ET)
Dec. 5	Syracuse at Georgetown	1:00
Dec. 12	Cincinnati at Xavier	5:30
Dec. 19	Wichita State at Seton Hall	Noon
Jan. 23	Providence at Villanova (WF)	Noon
Jan. 31	Villanova at St. John's (MSG)	Noon
Feb. 13	Georgetown at Providence	Noon
	Xavier at Butler	2:30
Feb. 20	Xavier at Georgetown	Noon
	Butler at Villanova	2:30
Feb. 27	Villanova at Marquette	2:00
March 5	Georgetown at Villanova (WF)	Noon
	Marquette at Butler or	2:30
	Creighton at Xavier	2:30



#### **CBS SPORTS SCHEDULE**

Jan. 16	Villanova at Georgetown	1:00
Jan. 23	Georgetown at Connecticut	. Noon
Feb. 27	Butler at Georgetown	. Noon



#### **BIG EAST DIGITAL NETWORK**

BIG EAST basketball during the 2015-16 season will also be carried on the BIG EAST Digital Network. BEDN has its own branded channel within FOX Sports GO, the app that provides live streaming video of FOX Sports content at home or on-the-go. FOX Sports GO app users who are also subscribers of participating video providers can live stream men's basketball telecasts carried on the FOX broadcast network, FS1, FS2, and the FOX Sports Regional Networks.

BEDN will also carry 225 live streamed events, including every women's basketball conference game that is not carried by FOX Sports or CBS Sports Network. All BIG EAST championships will be carried on a FOX Sports channel or BEDN. In addition to live streaming, BEDN content will include highlights, selected news coverage and shoulder programming.

## **NEW YEAR'S MARATHON** *JAN. 2 -- ALL GAMES ON FS1*

DePaul at Seton Hall	11:00 am
Butler at Xavier	1:00
St. John's at Providence	3:30
Marquette at Georgetown	5:30
Villanova at Creighton	10:00



## The BIG EAST on Television



#### **BIG EAST GAMES ON TV**

	Time (ET)	Network		Time (ET)	Network		Time (ET)	Network
WEDNESDAY, DEC. 30			SATURDAY, JANUARY 23			SUNDAY, FEBRUARY 21		
St. John's at Seton Hall	Noon	FS1	Providence at Villanova WF	Noon	FOX	Seton Hall at St. John's MSG	Noon	FS1
Butler at Villanova	2:30	FS1 FS1	Seton Hall at Xavier	2:00	FSN	WEDNESDAY, FEBRUARY 24		
Seton Hall at Marquette Georgetown at DePaul	7:00 9:00	FS1	Butler at Creighton	7:30	FS1	Villanova at Xavier	7:00	FS1
_	3:00	131	Marquette at St. John's MSG	8:00	CBSSN	Marquette at Creighton	8:00	CBSSN
THURSDAY, DECEMBER 31			TUESDAY, JANUARY 26					
Xavier at Villanova	Noon	FS1	Creighton at Georgetown	6:30	FS1	THURSDAY, FEBRUARY 25		
Creighton at St. John's CA	2:00	FS1	Xavier at Providence	6:30	FS1	Providence at Seton Hall	7:00	FS1
Providence at Butler	2:30	CBSSN	WEDNESDAY, JANUARY 27			St. John's at DePaul	9:00	FS1
NEW YEAR'S MARATHON			DePaul at Butler	7:00	CBSSN			
SATURDAY, JANUARY 2			St. John's at Seton Hall	7:00	FS1	SATURDAY, FEBRUARY 27		
DePaul at Seton Hall	11:00 a.m.	FS1		7.00	101	Butler at Georgetown	Noon	CBS Sports
Butler at Xavier	1:00	FS1	SATURDAY, JANUARY 30			Villanova at Marquette	2:00	FOX
St. John's at Providence	3:30	FS1	Butler at Marquette	Noon	FS1	DePaul at Providence	4:00	CBSSN
Marquette at Georgetown	5:30	FS1	Xavier at DePaul	2:00	CBSSN	SUNDAY, FEBRUARY 28		
Villanova at Creighton	10:00	FS1	Seton Hall at Creighton	8:00	FSN	Xavier at Seton Hall	12:30	FS1
TUESDAY, JANUARY 5			Providence at Georgetown	8:00	FS1	St. John's at Creighton	2:30	FS1
Marquette at Providence	7:00	FS1	SUNDAY, JANUARY 31			THECDAY MADON 1		
Butler at DePaul	8:00	FSN	Villanova at St. John's MSG	Noon	FOX	TUESDAY, MARCH 1 DePaul at Villanova	7:00	FS1
Georgetown at Creighton	7:00	FS1	THEODAY FERRHARY O			Georgetown at Marquette	9:00	FS1
			TUESDAY, FEBRUARY 2	7.00	F01	deorgetown at marquette	3:00	131
WEDNESDAY, JANUARY 6			Georgetown at Butler Providence at DePaul	7:00 9:00	FS1 FS1	WEDNESDAY, MARCH 2		
Seton Hall at Villanova	7:00	FS1	Providence at Deraul	9:00	L91	Seton Hall at Butler	8:30	FS1
Xavier at St. John's <sup>CA</sup>	9:00	FS1	WEDNESDAY, FEBRUARY 3			Creighton at Providence	9:00	CBSSN
SATURDAY, JANUARY 9			St. John's at Xavier	6:30	FS1	SATURDAY, MARCH 5		
DePaul at Georgetown	Noon	FS1	Creighton at Villanova	8:00	CBSSN	Seton Hall at DePaul	Noon	FSN
Creighton at Seton Hall	2:00	FS1	Marquette at Seton Hall	8:30	FS1	Georgetown at Villanova WF	Noon	FOX
St. John's at Marquette	2:00	FSN	SATURDAY, FEBRUARY 6			Providence at St. John's MSG	12:30	FS1
			Marquette at Xavier	Noon	FS1	Marquette at Butler	2:30	FOX/FSN
SUNDAY, JANUARY 10			DePaul at Creighton	2:00	FSN	Creighton at Xavier	2:30	FOX/FSN
Villanova at Butler	7:30	FS1	Villanova at Providence	2:30	FS1			
			Butler at St. John's CA	4:30	FSN	BIG EAST CHAMPIONSHIP MSG		
TUESDAY, JANUARY 12			Georgetown at Seton Hall	9:00	CBSSN			
DePaul at Xavier	6:30	FS1	MONDAY, FEBRUARY 8			WEDNESDAY, MARCH 9		
Providence at Creighton	8:30	FS1	St. John's at Georgetown	7:00	FS1	BIG EAST First Round	7:00	FS1
WEDNESDAY, JANUARY 13			· ·	7:00	131	BIG EAST First Round	9:30	FS1
Georgetown at St. John's MSG	6:30	FS1	TUESDAY, FEBRUARY 9			BIG EAST Quarterfinals	Noon	FS1
Marquette at Villanova	8:30	FS1	Xavier at Creighton	8:00	CBSSN	BIG EAST Quarterfinals	2:30	FS1
•			Villanova at DePaul	8:30	FS1	BIG EAST Quarterfinals	7:00	FS1
SATURDAY, JANUARY 16 St. John's at Butler	Noon	FS1	WEDNESDAY, FEBRUARY 10			BIG EAST Quarterfinals	9:30	FS1
Villanova at Georgetown	1:00	CBS Sports	Providence at Marquette	7:00	CBSSN	FRIDAY, MARCH 11		
Xavier at Marguette	2:00	FS1	Butler at Seton Hall	7:00	FS1	BIG EAST Semifinals	7:00	FS1
Seton Hall at Providence	4:30	FS1	CATURDAY FERRUARY 12			BIG EAST Semifinals	9:30	FS1
		. 02	SATURDAY, FEBRUARY 13 Georgetown at Providence	Noon	FOX	SATURDAY, MARCH 12		
SUNDAY, JANUARY 17	1.00	F01	Xavier at Butler	2:30	FOX	BIG EAST Championship Game	5:30	FOX
Creighton at DePaul	1:00	FS1	Creighton at Marquette	8:00	FSN	Did Enor onampionship dame	0.00	10%
TUESDAY, JANUARY 19			St. John's at Villanova WF	8:00	CBSSN			
Butler at Providence	6:30	FS1		0.00	0200			
Georgetown at Xavier	8:30	FS1	TUESDAY, FEBRUARY 16	7.00	F01			
WEDNESDAY, JANUARY 20			Creighton at Butler	7:00	FS1			
DePaul at Marquette	8:00	FS1	WEDNESDAY, FEBRUARY 17					
Villanova at Seton Hall	9:00	CBSSN	Providence at Xavier	8:30	FS1			
Villatiova at Scion Hall	3.00	ODOON	DePaul at St. John's CA	8:00	CBSSN			
			Seton Hall at Georgetown	9:00	FS1	<b>FS1</b>		
			SATURDAY, FEBRUARY 20					
			Xavier at Georgetown	Noon	FOX			
			Marquette at DePaul	2:00	FSN			
			Butler at Villanova	2:30	FOX			

<b>day</b> Fri.	DATE Nov. 13	TIME (ET) 6:00 7:00 7:00 7:00 9:00	GAME Wagner at St. John's <sup>CA</sup> Dartmouth at Seton Hall Fairleigh Dickinson at Villanova Miami, O. at Xavier Belmont at Marquette	TV FS1 FSN FS2 FCS FSN	NOTES
Sat.	Nov. 14	Noon 7:00 7:30 9:00 9:30	Radford at Georgetown Harvard at Providence The Citadel at Butler Western Michigan at DePaul Texas Southern at Creighton	FS2 FSN FS2 FSN FS2	
Sun.	Nov. 15	1:30	Wagner at Seton Hall <sup>WG</sup>	FS1	
Mon.	Nov. 16	7:00 9:00	UMBC at St. John's <sup>CA</sup> IUPUI at Marquette	FS1 FS1	
Tue.	Nov. 17	5:00 6:30 8:00 8:30 9:00	DePaul at Penn State Missouri at Xavier UTSA at Creighton Nebraska at Villanova Georgetown at Maryland	BTN FS1 FS2 FS1 ESPN2	Gavitt Tipoff Games Gavitt Tipoff Games Gavitt Tipoff Games
Wed.	Nov. 18	7:00	Illinois at Providence	FS1	Gavitt Tipoff Games
Thu.	Nov. 19	1:30 7:00 7:00 TBD 9:00	Butler vs. Missouri State Rutgers at St. John's <sup>CA</sup> Seton Hall vs. Long Beach State Creighton at Indiana lowa at Marquette	ESPNU FS1 ESPNU BTN FS1	Puerto Rico Tipoff Gavitt Tipoff Games Charleston Classic Gavitt Tipoff Games Gavitt Tipoff Games
Fri.	Nov. 20	1/3:30 5:00 7:00 7:00 7/9:30 9:00	Butler vs. Temple/Minnesota Georgetown vs. Wisconsin MSG East Tennessee St. at Villanova DePaul vs. South Carolina Seton Hall vs. Bradley/Virginia Xavier at Michigan	ESPN2 ESPN FS2 CBSSN ESPNU BTN	Puerto Rico Tipoff 2K Sports Classic Paradise Jam Charleston Classic Gavitt Tipoff Games
Sat.	Nov. 21	7:00 TBD	Brown at Providence DePaul vs. Hofstra/Florida State	FSN CBSSN	Paradise Jam
Sun.	Nov. 22	3:30 4:30 TBD TBD	Georgetown vs. Duke/VCU Akron at Villanova Butler vs. TBD Seton Hall vs. TBD	ESPN FS1 TBD TBD	2K Sports Classic  Puerto Rico Tipoff Charleston Classic
Mon.	Nov. 23	2:30 6:30 7:00 8:30 11:00 TBD	St. John's vs. Vanderbilt NJIT at Providence Marquette vs. LSU <sup>BC</sup> Northern Kentucky at Xavier Creighton vs. Rutgers DePaul vs. TBD	ESPN2 FS1 ESPN2 FS1 TBD TBD	Maui Invitational  Legends Classic  Men Who Speak Up  Paradise Jam
Tue.	Nov. 24	TBD TBD	Marquette vs. Arizona St./NC State St. John's vs. Wake Forest/Indiana	ESPN2/U ESPN2/U	Legends Classic Maui Invit.
Wed.	Nov. 25	TBD TBD	Creighton vs. Clemson/UMass St. John's vs. TBD	TBD ESPN2/U	Men Who Speak Up Maui Invit.
Thu.	Nov. 26	Noon 4:30 9:00	Xavier vs. Alabama Villanova vs. Stanford <sup>BC</sup> Providence vs. Evansville	ESPN2 ESPN2 ESPNU	Advocare Invitational NIT Tip-Off Wooden Legacy



<b>DAY</b> Fri.	DATE Nov. 27	TIME (ET) 3:00 TBD TBD	GAME Villanova vs. Georgia Tech/Arkansas Xavier vs. Wichita St./USC Providence vs. Arizona/Santa Clara	TV ESPN2 ESPNU ESPN2	NOTES NIT Tip-Off Advocare Invitational Wooden Legacy
Sat.	Nov. 28	Noon 5:00 7:30 8:00	Bryant at Georgetown SIU-Edwardsville at Butler Georgia at Seton Hall Western Illinois at Creighton	FS2 FS2 FS1 FS2	
Sun.	Nov. 29	1:30 TBD TBD	Jackson State at Marquette Providence vs. TBD Xavier vs. TBD	FS1 TBD TBD	Wooden Legacy Advocare Invitational
Tues.	Dec. 1	7:00	MdEastern Shore at Georgetown	FS1	
Wed.	Dec. 2	7:00	Seton Hall at George Washington	ASN	
Sat.	Dec. 5	Noon Noon 1:00 2:00 2:00 2:30 7:00 8:30	Seton Hall at Rutgers Indiana State at Butler Syracuse at Georgetown Chicago State at DePaul Creighton at Loyola, III. Maine at Marquette Providence at Rhode Island Western Kentucky at Xavier	ESPNNews FS1 FOX FS1 FSN ESPNU FS1	
Sun.	Dec. 6	11:00	St. John's vs. St. Francis, N.Y.	MSG	MSG Holiday Festival
Mon.	Dec. 7	7:00 7:00	Villanova vs. Oklahoma Brown at Georgetown	FS1 FS2	Pearl Harbor
Tue.	Dec. 8	7:00 8:00	Wright State at Xavier San Jose State at Marquette	FS1 FS2	
Wed.	Dec. 9	5:00 7:00 8:00 8:00	Niagara at St. John's MSG Boston College at Providence Nebraska at Creighton DePaul at Drake	FS1 FS1 CBSSN	
Thu.	Dec. 10	8:00	Troy at Seton Hall	FS1	
Sat.	Dec. 12	Noon 1:30 2:30 2:30 5:00 5:30 10:00	Bryant at Providence Marquette at Wisconsin Tennessee at Butler UNC-Wilmington at Georgetown IUPUI at Creighton Cincinnati at Xavier Arkansas-Little Rock at DePaul	FS1 ESPN2 FS1 CBSSN FS1 FOX FS1	BB&T Classic
Sun.	Dec. 13	Noon 2:30 5:00	Syracuse at St. John's MSG St. Peter's at Seton Hall La Salle at Villanova	FS1 FS1 FS1	
Tue.	Dec. 15	7:30 10:00	Monmouth at Georgetown DePaul at Stanford	FS1 Pac-12 Net	
Fri.	Dec. 18	7:00	Incarnate Word at St. John's	FS1	

<b>DAY</b> Sat.	DATE Dec. 19	TIME (ET) Noon Noon Noon 2:00 2:00 5:00 8:00	GAME Wichita State at Seton Hall UNC-Asheville at Georgetown Auburn at Xavier Villanova at Virginia Northwestern at DePaul Creighton at Oklahoma Butler vs. Purdue Rider at Providence	TV FOX FSN FS1 ESPN2 FS1 ESPNU BTN FSN	NOTES  Crossroads Classic
Sun.	Dec. 20	Noon	NJIT at St. John's	FS1	
Mon.	Dec. 21	7:00 7:00 9:00	Chicago State at Marquette Providence at Massachusetts North Texas at Creighton	FS1 CBSSN FS1	
Tue.	Dec. 22	6:30 7:00 7:00 8:30 9:00 9:00 TBD	South Florida at Seton Hall Delaware at Villanova Xavier at Wake Forest Southern Utah at Butler George Washington at DePaul St. John's vs. South Carolina Georgetown at Charlotte	FS2 FS1 ACC Net FS2 FS1 CBSSN	Mohegan Sun
Sun.	Dec. 27	2:00	Presbyterian at Marquette	FS1	
Mon.	Dec. 28	7:00 7:00 9:00	IUPUI at Butler Pennsylvania at Villanova Coppin State at Creighton	FS2 FS1 FS1	
Wed.	Dec. 30	7:00 9:00	Seton Hall at Marquette Georgetown at DePaul	FS1 FS1	
Thurs.	Dec. 31	Noon 2:00 2:30	Xavier at Villanova Creighton at St. John's <sup>CA</sup> Providence at Butler	FS1 FS1 CBSSN	
NEW YI Sat.	EAR'S MARATHON Jan. 2	11:00 1:00 3:30 5:30 10:00	DePaul at Seton Hall Butler at Xavier St. John's at Providence Marquette at Georgetown Villanova at Creighton	FS1 FS1 FS1 FS1 FS1	
Tues.	Jan. 5	7:00 8:00 9:00	Marquette at Providence Butler at DePaul Georgetown at Creighton	FS1 FSN FS1	
Wed.	Jan. 6	7:00 9:00	Seton Hall at Villanova Xavier at St. John's <sup>CA</sup>	FS1 FS1	
Sat.	Jan. 9	Noon 2:00 2:00	DePaul at Georgetown Creighton at Seton Hall St. John's at Marquette	FS1 FS1 FSN	
Sun.	Jan. 10	7:30	Villanova at Butler	FS1	
Tues.	Jan. 12	6:30 8:30	DePaul at Xavier Providence at Creighton	FS1 FS1	
Wed.	Jan. 13	6:30 8:30	Georgetown at St. John's <sup>MSG</sup> Marquette at Villanova	FS1 FS1	



<b>DAY</b> Sat.	<b>DATE</b> Jan. 16	TIME (ET) Noon 1:00 2:00 4:30	GAME St. John's at Butler Villanova at Georgetown Xavier at Marquette Seton Hall at Providence	TV FS1 CBS Sports FS1 FS1	NOTES
Sun.	Jan. 17	1:00	Creighton at DePaul	FS1	
Tues.	Jan. 19	6:30 8:30	Butler at Providence Georgetown at Xavier	FS1 FS1	
Wed.	Jan. 20	8:00 9:00	DePaul at Marquette Villanova at Seton Hall	FS1 CBSSN	
Sat.	Jan. 23	Noon Noon 2:00 7:30 8:00	Providence at Villanova WF Georgetown at Connecticut Seton Hall at Xavier Butler at Creighton Marquette at St. John's MSG	FOX CBS Sports FSN FS1 CBSSN	
Tues.	Jan. 26	6:30 8:30	Creighton at Georgetown Xavier at Providence	FS1 FS1	
Wed.	Jan. 27	7:00 7:00 9:00	DePaul at Butler St. John's at Seton Hall Stetson at Marquette	CBSSN FS1 FS1	
Sat.	Jan. 30	Noon 2:00 8:00 8:00	Butler at Marquette Xavier at DePaul Seton Hall at Creighton Providence at Georgetown	FS1 CBSSN FSN FS1	
Sun.	Jan. 31	Noon	Villanova at St. John's MSG	FOX	
Tues.	Feb. 2	7:00 9:00	Georgetown at Butler Providence at DePaul	FS1 FS1	
Wed.	Feb. 3	6:30 8:00 8:30	St. John's at Xavier Creighton at Villanova Marquette at Seton Hall	FS1 CBSSN FS1	
Sat.	Feb. 6	Noon 2:00 2:30 4:30 9:00	Marquette at Xavier DePaul at Creighton Villanova at Providence Butler at St. John's <sup>CA</sup> Georgetown at Seton Hall	FS1 FSN FS1 FSN CBSSN	
Mon.	Feb. 8	7:00	St. John's at Georgetown	FS1	
Tues.	Feb. 9	8:00 8:30	Xavier at Creighton Villanova at DePaul	CBSSN FS1	
Wed.	Feb. 10	7:00 7:00	Providence at Marquette Butler at Seton Hall	CBSSN FS1	
Sat.	Feb. 13	Noon 2:30 8:00 8:00	Georgetown at Providence Xavier at Butler Creighton at Marquette St. John's at Villanova WF	FOX FOX FSN CBSSN	
Tues.	Feb. 16	7:00	Creighton at Butler	FS1	

<b>DAY</b> Wed.	<b>DATE</b> Feb. 17	7:00 8:30 8:00 9:00	GAME Villanova at Temple Providence at Xavier DePaul at St. John's <sup>CA</sup> Seton Hall at Georgetown	TV ESPN2 FS1 CBSSN FS1	NOTES
Sat.	Feb. 20	Noon 2:00 2:30	Xavier at Georgetown Marquette at DePaul Butler at Villanova	FOX FSN FOX	
Sun.	Feb. 21	Noon	Seton Hall at St. John's MSG	FS1	
Wed.	Feb. 24	7:00 8:00	Villanova at Xavier Marquette at Creighton	FS1 CBSSN	
Thurs.	Feb. 25	7:00 9:00	Providence at Seton Hall St. John's at DePaul	FS1 FS1	
Sat.	Feb. 27	Noon 2:00 4:00	Butler at Georgetown Villanova at Marquette DePaul at Providence	CBS Sports FOX CBSSN	
Sun.	Feb. 28	12:30 2:30	Xavier at Seton Hall St. John's at Creighton	FS1 FS1	
Tues.	March 1	7:00 9:00	DePaul at Villanova Georgetown at Marquette	FS1 FS1	
Wed.	March 2	8:30 9:00	Seton Hall at Butler Creighton at Providence	FS1 CBSSN	
Sat.	March 5	Noon Noon 12:30 2:30 2:30	Seton Hall at DePaul Georgetown at Villanova <sup>WF</sup> Providence at St. John's <sup>MSG</sup> Marquette at Butler Creighton at Xavier	FSN FOX FS1 FOX/FSN FOX/FSN	

CA - Carnesecca Arena

WG - Walsh Gymnasium

 $MSG-\ Madison\ Square\ Garden$ 

BC - Barclays Center



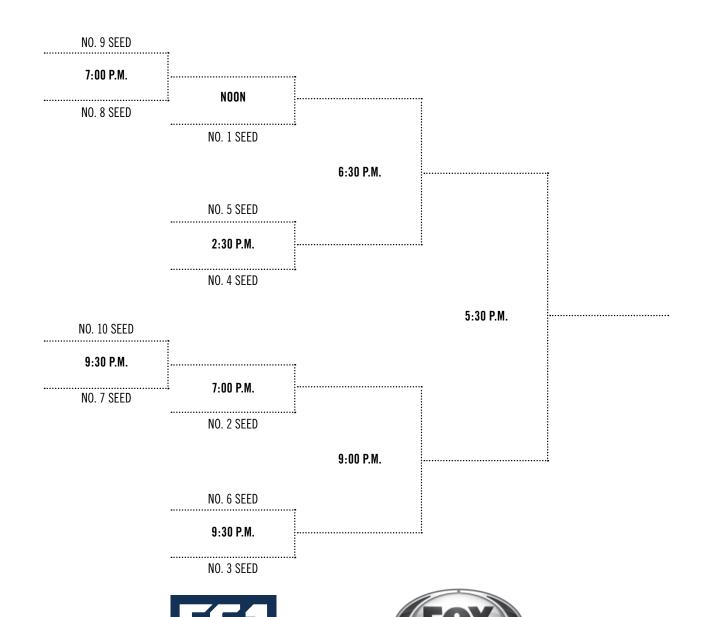
#### 2016 BIG EAST MEN'S BASKETBALL CHAMPIONSHIP

March 9-12 • Madison Square Garden • New York City

The First Round, Quarterfinal and Semifinal Rounds will be televised by FS1.

The Championship Game will be televised by FOX.

FIRST ROUND Wednesday March 9 QUARTERFINALS Thursday March 10 SEMIFINALS Friday March 11 FINAL Saturday March 12



## NCAA Championship

#### **FIRST FOUR**

Tuesday and Wednesday, March 13 and 15

University of Dayton Arena, Dayton, OH Host: University of Dayton

## FIRST AND SECOND ROUNDS

Thursday and Saturday, March 17-19

Dunkin Donuts Center, Providence, RI Host: Providence College

Wells Fargo Arena, Des Moines, IA Host: Iowa State

PNC Arena, Raleigh, NC Host: NC State

Pepsi Center, Denver, CO Host: Mountain West Conference

#### Friday and Sunday March 18-20

Barclays Center, Brooklyn, NY Host: Atlantic 10 Conference

Scottrade Center, St. Louis, MO Host: Missouri Valley Conference

Chesapeake Energy Arena, Oklahoma City, OK Host: Big 12 Conference

Spokane Veterans Memorial Arena Host: University of Idaho

#### **REGIONALS**

Thursday and Saturday, March 24 and 26

KFC YUM! Center, Louisville, KY Host: University of Louisville

Honda Center, Anaheim, CA Big West Conference

Friday and Sunday March 25 and 27

United Center, Chicago, IL Host: Big 10 Conference


Wells Fargo Center, Philadelphia, PA Host: LaSalle University

#### **FINAL FOUR**

Saturday and Monday, April 2 and 4

NRG Stadium, Houston, TX Host: Rice University and University of Houston





### **BIG EAST Officials Bureau**



Jeff Anderson

The BIG EAST Conference has operated its own officials bureau since 1983. After a storied career as a game official, John Cahill is in his third year of serving as the Cooridnator of Men's Basketball Officiating. The BIG EAST retains the nation's top officials for both conference and nonconference games. Officials affiliated with the BIG EAST Conference include the following:

**JEFFREY ANDERSON** 

West Henrietta, NY

**CLARENCE ARMSTRONG** 

New Castle, DE

ROGER AYERS, JR.

Roanoke, VA

**BO BOROSKI** 

Indianapolis, IN

**JAMES BREEDING** 

Louisville, KY

**EVON BURROUGHS** 

Pembroke, MA

**TONY CHIAZZA** 

Wheeling, WV

JEFF CLARK

Cheltenham, PA

TIM CLOUGHERTY

Raleigh, NC

**ED CORBETT** 

Yonkers, NY

**DON DAILY** 

Atkins, AR

PAT DRISCOLL

Syracuse, NY

MIKE EADES

Princeton, WV

TOM EADES

Gallatin, TX

**NATHAN FARRELL** 

Delmar, NY

**ANTHONY FRANKLIN** 

Fort Mill, SC

**JOHN GAFFNEY** 

Westwood, MA

**TONY GREENE** 

Atlanta, GA

**BRENT HAMPTON** 

Cynthiana, KY

**JOHN HIGGINS** 

Omaha. NE

**LES JONES** 

Chesapeake, VA

**BRYAN KERSEY** 

Carrollton, VA

JOE LINDSAY

Harleysville, PA

**JAMIE LUCKIE** 

Charlotte, NC

**STEVE MCJUNKINS** 

Bedford, OH

MIKE NANCE

Sharpsburg, GA

RAY NATILI

Davidson, NC

**BRIAN O'CONNELL** 

Middletown, NJ

TERRY OGLESBY

Maryville, MO

MATT POTTER

Beaver Falls. PA

GARY PRAGER

Staten Island, NY

**ROB RILEY** 

Hamilton, NJ

**MIKE ROBERTS** 

Atlanta, GA

**WALLY RUTECKI** 

Springfield, PA

DOUG SHOWS Rome, GA

LAMAR SIMPSON

Wheaton, IL

**ALFRED SMITH** 

Louisville, KY

**MICHAEL STEPHENS** 

Cranston, RI

**MIKE STUART** 

Maryville, TN

**PAUL SZELC** 

Austin, TX

**EARL WALTON** 

Bowie, MD


EIGHTEEN 76



# THE TEAMS









#### **QUICK FACTS**

Location: Indianapolis, IN Enrollment: 4,200 Founded: 1855 Nickname: Bulldogs Colors: Blue and White

Home Court: Hinkle Fieldhouse (10,000)

#### **COACHING STAFF**

**Head Coach** 

Chris Holtmann (Taylor '94) Office Phone: (317) 940-9377

#### **Assistant Coaches**

Terry Johnson (IPFW '98) Michael Lewis (Indiana '00) Ryan Pedon (Wooster '00)

#### **ADMINISTRATION**

President

James M. Danko

#### **Director of Athletics**

Barry Collier

Athletics Phone: (370) 940-9375

#### **Sports Communications Director**

John Dedman

Office (317) 940-9414 Mobile (317) 491-5462 e-mail idedman@butler.edu

#### 2015-16 SCHEDULE

#### NOVEMBED

1101	LINDLIN	
14	Citadel (FS2)	7:30
Pue	rto Rico Tip-Off	
19	Missouri State (ESPNU)	1:30
20	Temple/Minnesota (ESPN2)	TBL
22	TBD	
28	SIU-Edwardsville (FS2)	5:00
DEC	EMBER	
2	at Cincinnati (CBSSN)	8:00
5	Indiana State (FS1)	Noor
7	VMI (FSN)	7:00
12	Tennessee (FS1)	2:30
19	vs. Purdue (BTN)	6:00
22	Southern Utah (FS2)	8:30
28	IUPUI (FS2)	7:00
31	PROVIDENCE (CBSSN)	2:30
JANI	UARY	
2	AT XAVIER (FS1)	1:00
5	AT DEPAUL (FSN)	
10	VILLANOVA (FS1)	7:30
16	ST. JOHN'S (FS1)	Noor
19	AT PROVIDENCE (FS1)	6:30
23	AT CREIGHTON (FS1)	7:30
27	DEPAUL (CBSSN)	7:00
30	AT MARQUETTE (FS1)	Noor
FEB	RUARY	
2	GEORGETOWN (FS1)	
6	AT ST. JOHN'S (FSN)	
10	AT SETON HALL (FS1)	
13	XAVIER (FOX)	2:30
16	CREIGHTON (FS1)	7:00
20	AT VILLANOVA (FOX)	2:30
27	AT GEORGETOWN (CBS)	Noor
MAR		
2	SETON HALL (FS1)	
5	MARQUETTE (FOX/FSN)	2:30
All tir	mas ara Fastarn	

#### **BULLDOGS PREVIEW**

#### The Big Picture

Butler started last season picked in a tie for seventh in the coaches' preseason poll and with Chris Holtmann as its interim head coach. In early January, Holtmann was named permanent head coach. By the end of the year, the Bulldogs finished 23-11 overall and tied for second in the BIG EAST with a 12-6 mark. Butler had five wins against top 25 teams, matching the highest total in school history. The Bulldogs' climb from a 4-14 BIG EAST mark two seasons ago to 12-6 tied the fourth best turnaround in BIG EAST history. Butler was ranked No. 23 in the final USA Today poll and No. 24 in the final AP poll. With three starters returning, the Bulldogs expect to be BIG EAST contenders again.

#### Who's Back:

Guard Kellen Dunham, one of the BIG EAST's top scorers, was third in the league in scoring at 16.5 ppg, which earned him All-BIG EAST First Team honors. The senior is the league's top returning scorer. Dunham ranked third in 3-pointers made per game (2.3) and was fourth in 3-point shooting at 41.0 percent. Forward Roosevelt Jones is an all-around contributor who always makes the smart play. He averaged 12.7 points, 5.2 rebounds and 3.7 assists. Jones was second in the BIG EAST in minutes played (35.5). Andrew Chrabascz is a 6-7 junior forward who is comfortable near the basket or taking a perimeter jumper. He averaged 11.2 points and 3.6 boards. Also on hand are forwards Kelan Martin (7.1 points and 2.1 rebounds), Tyler Wideman (2.3, 2.6), Austin Etherington (2.3, 2.1) and Jackson Davis (0.9, 1.4).

#### Who's Gone:

Two important starters need to be replaced. Forward Kameron Woods, who led the BIG EAST in rebounding in all games with a 9.9 average, and point guard Alex Barlow, the BIG EAST Basketball Scholar-Athlete award winner, picked up their diplomas. Woods also averaged 7.8 points. Barlow averaged 8.9 points, 4.0 rebounds and tied the school record with 74 steals. He also won the BIG EAST Sportsmanship Award.

#### Storylines:

Tyler Lewis, a transfer from N.C. State, is penciled in to replace Barlow at the point. He was the starter on the Wolfpack's NCAA squad two seasons ago. Jordan Gathers, a graduate transfer from St. Bonaventure, will help off the bench mostly at the off-guard. Wideman may have the edge for the open starting position in the frontcourt. Six-ten freshman Nate Fowler will try to wedge his way into the rotation. Sean McDermott, a 6-6 freshman wing, also will push to be noticed. The Bulldogs appear to have the pieces in place for another very strong season.

20	14-15 STATIST	'IC	5				TOTAL			3-PTS				RI	EBOUN	IDS									
##	Player	GP	GS	Min	Avg	FG	FGA	Pct	3FG	FGA	Pct	FT	FTA Pct	Off	Def	Tot	Avg	PF	F0	Α	T0	Blk	Stl	Pts	Avg
24	DUNHAM, Kellen	34	33	1153	33.9	171	399	.429	77	188	.410	142	167 .850	18	69	87	2.6	47	1	31	51	1	19	561	16.5
	Conference-Only	18	17	623	34.6	93	216	.431	40	100	.400	74	87 .851	6	38	44	2.4	23	0	19	23	1	7	300	16.7
21	JONES, Roosevelt	34	34	1207	35.5	168	399	.421	0	0	.000	97	160 .606	70	108	178	5.2	84	1	125	89	21	31	433	12.7
	Conference-Only	18	18	661	36.7	98	233	.421	0	0	.000	58	90 .644	37	52	89	4.9	46	1	58	46	10	16	254	14.1
45	CHRABASCZ, Andrew	30	29	861	28.7	120	269	.446	23	67	.343	74	120 .617	47	62	109	3.6	80	3	50	40	17	24	337	11.2
	Conference-Only	14	13	415	29.6	59	133	.444	10	33	.303	42	66 .636	25	27	52	3.7	46	3	23	21	11	11	170	12.1
03	BARLOW, Alex	34	34	1154	33.9	98	243	.403	57	153	.373	51	61 .836	16	120	136	4.0	103	3	88	64	2	74	304	8.9
	Conference-Only	18	18	623	34.6	60	137	.438	36	79	.456	25	30 .833	10	68	78	4.3	47	1	55	36	0	34	181	10.1
31	WOODS, Kameron	34	34	1065	31.3	91	180	.506	0	0	.000	83	126 .659	101	236	337	9.9	69	1	39	41	32	40	265	7.8
	Conference-Only	18	18	576	32.0	48	94	.511	0	0	.000	54	78 .692	50	132	182	10.1	36	0	14	19	16	18	150	8.3
30	MARTIN, Kelan	34	0	495	14.6	91	221	.412	19	77	.247	42	60 .700	21	49	70	2.1	54	0	15	33	8	5	243	7.1
	Conference-Only	18	0	245	13.6	39	102	.382	6	25	.240	19	27 .704	9	23	32	1.8	24	0	10	17	4	2	103	5.7
00	ETHERINGTON, Austin		0	392	12.3	26	68	.382	10	38	.263	13	14 .929	18	49	67	2.1	67	1	17	22	3	9	75	2.3
	Conference-Only	18	0	213	11.8	11	34	.324	5	17	.294	7	7 1.000		28	41	2.3	40	1	11	13	3	0	34	1.9
04	WIDEMAN, Tyler	34	5	371	10.9	30	56	.536	0	0	.000	17	41 .415	32	57	89	2.6	62	1	15	22	15	9	77	2.3
	Conference-Only	18	5	203	11.3	12	22	.545	0	0	.000	1	9 .111	21	29	50	2.8	40	1	9	12	5	3	25	1.4
34	PETTUS, Trey	4	0	15	3.8	2	3	.667	1	1	1.000	0	0 .000	0	0	0	0.0	0	0	3	1	0	2	5	1.3
	Conference-Only	1	0	2	2.0	0	0	.000	0	0	.000	0	0 .000	0	0	0	0.0	0	0	0	0	0	0	0	0.0
11	ALDRIDGE, Jackson	19	1	96	5.1	8	20	.400	2	10	.200	4	9 .444	0	2	2	0.1	8	0	2	2	0	2	22	1.2
	Conference-Only	11	1	45	4.1	2	9	.222	1	5	.200	2	5 .400	0	2	2	0.2	4	0	2	0	0	1	7	0.6
25	BENNETT, Steven	9	0	25	2.8	3	7	.429	3	6	.500	0	0 .000	1	1	2	0.2	4	0	2	1	0	0	9	1.0
	Conference-Only	4	0	7	1.8	2	3	.667	2	3	.667	0	0 .000	0	0	0	0.0	1	0	1	0	0	0	6	1.5
13	DAVIS, Jackson	17	0	67	3.9	6	17	.353	0	0	.000	3	9 .333	3	20	23	1.4	12	0	0	3	4	2	15	0.9
	Conference-Only	11	0	38	3.5	4	9	.444	0	0	.000	0	0 .000	1	9	10	0.9	9	0	0	1	2	0	8	0.7
	TEAM													81	58	139	4.1	2			7				
	Conference-Only													45	30	75	4.2	2			6				
	Total	34				814	1882	.433	192	540	.356	526	767 .686	408	•••			592		387	376	103	217	2346	69.0
	Conference-Only	18				428	992	.431	100	262	.382	282	399 .707	217			36.4	318	7	202	194	52	92	1238	68.8
	Opponents	34				740	1785	.415	187	610	.307	406	595 .682	281		1049		654	-	371		151		2073	61.0
	Conference-Only	18				410	953	.430	106	328	.323	235	327 .719	133	391	524	29.1	338	7	215	186	92	97	1161	64.5

#### **2015-16 ROSTER**

No.	Name	Pos.	Ht.	Wt.	Yr.	Hometown/Previous School)
25	Steven Bennett	G	6-2	196	Jr.	New Castle, Ind./Chrysler
45	Andrew Chrabascz	F	6-7	236	Jr.	Portsmouth, R.I./Cushing Academy
13	Jackson Davis	F	6-8	233	So.	Lexington, Ky./Lafayette
24	Kellen Dunham	G	6-6	200	Sr.	Pendleton, Ind./Pendleton Heights
0	Austin Etherington	F	6-6	220	Gr.	Cicero, Ind./Indiana Univ.
51	Nate Fowler	C	6-10	250	Fr.	Cincinnati, Ohio/Moeller
5	Jordan Gathers	G	6-3	205	Gr.	Woodland Hills, Calif./St. Bonaventure
21	Roosevelt Jones	F	6-4	225	Sr.	O'Fallon, III./O'Fallon
1	Tyler Lewis	G	5-11	169	Jr.	Statesville, N.C./N. C. State
30	Kelan Martin	F	6-6	235	So.	Louisville, Ky./Ballard
22	Sean McDermott	G/F	6-6	182	Fr.	Pendleton, Ind./Pendleton Heights
34	Trey Pettus	G	6-4	198	Jr.	St. Louis, Mo./MICDS
11	Kethan Savage	G	6-3	201	Jr.	Fairfax, Va./Episcopal
4	Tyler Wideman	F	6-8	246	So.	Schererville, Ind./Lake Central

#### **2015-16 NEWCOMERS**

#### Nate Fowler, C, Fr., 6-10, 250 Cincinnati, Ohio/Moeller

- Averaged 12.4 points, 10.0 rebounds and 2.3 assists as a junior.
- Missed most of his senior season due to injury.
- Played as same HS as Alex Butler.

#### Jordan Gathers, G, Gr., 6-3, 205 Woodland Hills, Ca./St. Bonaventure

- Graduate transfer from St. Bonaventure.
- Did not play in 2014-15 due to a hip injury.
- Averaged 8.2 points and 2.2 rebounds in 2013-14.

#### Tyler Lewis, G, Jr., 5-11, 169 Statesville, N.C./N. C. State

- Sat out last season after transferring from N.C. State
- Averaged 4.4 points and 3.8 assists while starting 18 games in 2013-14.

#### Sean McDermott, G/F, Fr., 6-6, 182 Pendleton, Ind./Pendleton Heights

- Named an Indiana All-Star after averaging 16.0 points and 6.6 rebounds as a senior.
- Shot 34 percent from 3-point range.
- Played at same HS at Kellen Dunham.





#### HEAD COACH CHRIS HOLTMANN

Hired at Butler as full time head coach – January 2, 2015

Coaching File: Interim head coach, Butler, (Oct. 2, 2014-Jan. 2, 2015); Assistant coach, Butler, 2013-14; Head coach, Gardner-Webb, 2010-13; Assistant coach, Ohio U., 2008-10; Assistant coach/Associate head coach, Gardner-Webb 2003-08; Assistant coach, Taylor Univ., 1999-2003; Assistant coach, Geneva College, 1998-99; Graduate assistant, Taylor, 1997-98.

**Highlights:** 2015 NCAA (third round); Finalist for Naismith Coach of the Year and Jim Phelan Coach of the Year awards; Led Gardner-Webb to 21-xx mark in 2012-13 and a bid to the CoolegeInsider.com tournament. Was named Big South Coach of the Year and NABC Districk 3 Coach of the Year. Was an assistant on Ohio's 2010 Mid-American Conference Tournament champion team which upset Georgetown in the opening round of the NCAA Tournament.

**Playing File:** Was an NAIA All-American guard at Taylor University and led the team to a 25-9 record, a No. 1 national ranking and a berth in the 1994 NAIA Tournament.

**Education:** B.A., Taylor, Psychology, 1994. M.A., Ball State, Athletic Administration, 2000.

**Personal:** Native of Nicholasville, Ky. Birthdate: 11-11-71. He and his wife Lori have one daughter, Nora Jane.

#### **HOLTMANN'S RECORD**

Career Record (four years)	
BIG EAST Regular Season Record (one year)	0-1 (.000)
NCAA Record	0-0 (.000)

#### **YEAR-BY-YEAR**

		Overall	Conference	Conf. Tourn.	Postseason
2010-11	Gardner-Webb	11-21	6-12/9th	0-1	
2011-12	Gardner-Webb	12-20	6-12/10th	0-1	
2012-13	Gardner-Webb	21-13	11-5/2nd (So.Div.	.) 1-1	CIT 0-1
2014-15	Butler	23-11	12-6/T2nd	0-1	NCAA 1-1

#### **REGULAR SEASON GAMES**

Home Record: 8-10

Best Home Record: 6-3 in 2014-15 Worst Home Record: 2-7 in 2013-14

Most Consecutive Home Wins: 5 in 2014-15 Most Consecutive Home Losses: 4 in 2013-14

Road Record: 8-10

Best Road Record: 6-3 in 2014-15 Worst Road Record: 2-7 in 2013-14 Most Consecutive Road Wins: N/A

Most Consecutive Road Losses: 2, three times in 2014-15

Longest Winning Streak: 4 in 2013-14 Longest Losing Streak: 7 games in 2013-14

#### **BIG EAST REGULAR SEASON RESULTS**

Year	Won-Lost	Home	Away	Finish	Championship Seed
2013-14	4-14	2-7	2-7	9th	#9
2014-15	12-6	6-3	6-3	T2nd	#3

#### **BIG EAST CHAMPIONSHIP RESULTS (2013-15)**

VS.	Won	Los
Seton Hall	0	1
Xavier	0	1
Total	0	2

**CAREER LEADERS** 

#### 2014-15 RESULTS (23-11, 12-6 BIG EAST)

(HOME: 13-3/AWAY: 7-4/NEUTRAL: 3-4)

				Attendance	High Scorer/Rebounder
NOVEMB	ER				
15		Maine	W, 99-57	7,652	Dunham 18/Two with 6
18		Chattanooga	W, 70-48	5,409	Dunham 26/Woods 16
22		Loyola (Md.)	W, 80-39	6,058	Martin 23/Martin 7
Battle4					
26	VS.	North Carolina	W, 74-66	3,136	Two with 17Woods 13
27	VS.	Oklahoma	L, 59-46	3,204	Dunham 17/Jones 6
28	VS.	Georgetown	W, 64-58	1,542	Dunham 16/Woods 7
DECEMB	ER				
3	at	Indiana State	W, 77-54	5,528	Two with 14/Woods 12
6		Northwestern	W, 65-56	7,920	Dunham 19/Woods 9
8		Kennesaw State	W, 93-51	5,103	Jones 19/Jones 7
14	at	Tennessee	L, 67-55	14,058	Dunham 16/Woods 16
Crossro	ads Cla	assic, Indianapolis, Ind	l.		
20	VS.	Indiana	L, 82-73		Dunham 23/Woods 12
22		Tennessee-Martin	W, 64-37	5,891	Chrabascz 17/Woods 9
28		Belmont	W, 67-56	7,752	Jones 20/Wideman 9
31	at	VILLANOVA	L, 67-55	6,500	Two with 12/Jones 9
JANUARY	1				
3	at	ST. JOHN'S	W, 73-69	5,602	Dunham 28/Woods 10
6		PROVIDENCE	L, 66-62	5,755	Dunham 18/Woods 11
10		XAVIER	W, 88-76	9,100	Chrabascz 19/Woods 11
13	at	SETON HALL	W, 79-75 ot	7,574	Jones 23/Woods 15
17	at	GEORGETOWN	L, 61-59	14,281	Jones 28/Three with 6
21		CREIGHTON	W, 64-61	6,114	Jones 18/Jones 10
25		SETON HALL	W, 77-57	8,823	Chrabascz 16/Woods 8
31	at	MARQUETTE	W, 72-68 ot	15,342	Chrabascz 30/Woods 18
FEBRUA	RY				
3		ST. JOHN'S	W, 85-62	7,132	Dunham 21/Woods 12
7		DE PAUL	W, 83-73	9,100	Dunham 24/Woods 7
14		VILLANOVA	L, 68-65	9,231	Two with 19/Woods 12
16	at	CREIGHTON	W, 58-56	17,971	Dunham 19/Woods 11
21	at	XAVIER	L, 73-56	10,492	Jones 14/Woods 9
25	at	MARQUETTE	W, 73-52	7,830	Dunham 22/Wideman 8
28	at	DE PAUL	W, 73-52 W, 67-53	8,805	Dunham 24/Two with 6
MARCH					
MAKCH 3		CEUDCETUMN	1 60 54	0.100	Woode 15 Moode 16
	۰,	GEORGETOWN	L, 60-54	9,100	Woods 15/Woods 16
7	at	PROVIDENCE	W, 68-64	12,400	Jones 16/Woods 12
12	VS.	XAVIER (BET)	L, 67-61 ot	13,245	Barlow 22/Woods 14
19	VS.	Texas (NCAA)	W, 56-48	15,818	Dunham 20/Woods 9
21	VS.	Notre Dame (NCAA)	L, 67-64 ot	18,762	Jones 23/Woods 15

(BET) BIG EAST Tournament

CARLER LEADERS	T. I. I. A
Points	Total-Avg.
Chad Tucker, 1983-88	2,321
Darrin Fitzgerald, 1983-87	2,019
Matt Howard, 2007-11	1,939
A. J. Graves, 2004-08	1,807
Lynn Mitchem, 1979-83	1,798
Darin Archbold, 1988-92	1,744
Billy Shepherd, 1969-72	1,733
Jermaine Guice, 1990-94	1,607
Darren Fowlkes, 1985-89	1,543
Wayne Burris, 1973-77	1,531
Rebounds	Total-Avg.
Daryl Mason, 1971-74	961
Kameron Woods, 2011-15	956
Jeff Blue, 1961-64	953
Matt Howard, 2007-11	884
Darren Fowlkes, 1985-89	748
Lynn Mitchem, 1979-83	742
Mike Marshall, 1996-00	722
Jon Neuhouser, 1994-98	719
Joel Cornette, 1999-03	712
Chad Tucker, 1983-88	689
Ken Pennington, 1957-60	675
Tion Formington, 1007 00	0,0
Assists	Total
Thomas Jackson, 1998-02	540
Ronald Nored, 2008-12	497
Tim Bowen, 1989-93	471
Jeff Rogers, 1994-98	457
Darrin Fitzgerald, 1983-87	411
Shelvin Mark, 2008-11	357
Avery Sheets, 2002-06	323
Mike Green, 2006-08	316
A.J. Graves, 2004-08	316
Mike Monserez, 2001-04	310
Roosevelt Jones, 2011-	310
Steals	Total
Thomas Jackson, 1998-02	207
Ronald Nored, 2008-12	207
Alex Barlow, 2011-15	187
A.J. Graves, 2004-08	183
Darren Fowlkes, 1985-89	176
Darrin Fitzgerald, 1983-87	156
Rylan Hainje, 1998-02	153
Joel Cornette, 1999-03	128
Brandon Miller, 2000-03	122
Mike Marshall, 1996-00	122
, 2000 00	
Blocked Shots	Total
Rolf van Rijn, 1994-98	203
Joel Cornette, 1999-03	144
Matt Howard, 2007-11	131
Kameron Woods, 2011-15	125
J.P. Brens, 1989-93	100
Darren Fowlkes, 1985-89	82
Mike Miller, 1978-81	76
Brandon Polk, 2004-06	73
Tim Hacolov 1001 05	72

Tim Haseley, 1981-85 Andrew Smith, 2009-13 72

65

### Creighton







#### **QUICK FACTS**

Location: Omaha, NE Enrollment: 8,230 Founded: 1878 Nickname: Bluejays Colors: Blue and White

Home Court: CenturyLink Center (17,390)

#### **COACHING STAFF**

#### **Head Coach**

Greg McDermott (Northern Iowa '71) Office Phone: (402) 280-1795

#### **Assistant Coaches**

Darian DeVries (Northern Iowa '98) Steve Lutz (Texas Lutheran '95) Preston Murphy (Rhode Island '99)

#### **ADMINISTRATION**

#### President

Rev. Daniel Hendrickson, S.J., Ph. D.

#### **Director of Athletics**

Bruce Rasmussen

Athletics Phone: (402) 280-2720

#### **Sports Information Director**

Rob Anderson

Office Phone: (402) 280-5544 Cell Phone: (402) 660-5854 Email: randerson@creighton.edu

#### 2015-16 SCHEDULE

NOV	EMBER	
14	Texas Southern (FS2)	9:30
17	Texas-San Antonio (FS2)	8:00
Gav	itt Tipoff Games	
19	at Indiana (BTN)	7:00
Men	Who Speak Up Main Event	
23	vs. Rutgers	Midnight
25	vs. Clemson/UMass (ESPN2)	TBD
28	Western Illinois (FS2)	8:00
DEC	EMBER	
2	Arizona State (CBSSN)	9:00
5	at Loyola (III.)	
9	Nebraska (CBSSN)	7:00
12	IUPUI (FS1)	
19	at Oklahoma (ESPNU)	
21	North Texas (FS1)	
28	Coppin State (FS1)	
31	AT ST. JOHN'S (FS1)	2:00
JAN	UARY	
2	VILLANOVA (FS1)	
5	GEORGETOWN (FS1)	
9	AT SETON HALL (FS1)	
12	PROVIDENCE (FS1)	
17	AT DEPAUL (FS1)	
23	BUTLER (FS1)	
26	AT GEORGETOWN (FS1)	
30	SETON HALL (FSN)	8:00
	RUARY	
3	AT VILLANOVA (CBSSN)	
6	DEPAUL (FS1)	
9	XAVIER (CBSSN)	
13	AT MARQUETTE (FSN)	
16	AT BUTLER (FS1)	
24	MARQUETTE (CBSSN)	
28	ST. JOHN'S (FS1)	2:30
MAF	RCH	

All times are Eastern.

#### **BLUEJAYS PREVIEW**

#### The Big Picture

The Bluejays were in an expected retooling mode last year after the magnificent Doug McDermott era ended. They continued their emphasis on strong perimeter play last season (five players made at least 43 3-pointers) and were much more competitive than their 14-19 record indicates. The Bluejays suffered four one-point losses and lost five more games between two and four points. Coach Greg McDermott has only one true returning starter, but he's got many other experienced choices for his starting lineup. He can plug in a pair of quality transfers who figure to contribute immediately along with a group that includes five freshmen and a junior college hopeful.

#### Who's Back:

Forward Toby Hegner, a 6-10 sophomore, averaged 6.7 points and 3.4 rebounds while starting 28 games as a rookie. Junior guard Isaiah Zierden, a sharp perimeter shooter, averaged 9.5 points until going down with a knee injury in February. Guard James Milliken finished strong last season and averaged 9.6 points for the year. Center Geoffrey Groselle was a valuable reserve last year while averaging 5.4 points and 2.5 rebounds. Zach Hanson, a 6-9 forward, averaged 11.5 minutes per game and averaged 3.8 points and 2.4 rebounds.

#### Who's Gone:

Point guard Austin Chatman, who started every game for the past three seasons, has graduated. Last year, he led the team with an 11.5 scoring average and a 3.7 assist mark. Forward Rick Kreklow averaged 7.5 points and was a dependable 3-point shooter. Center Will Artino made 16 starts and averaged 6.1 points and 4.7 rebounds. Guard Devin Brooks also started 16 times while averaging 7.8 points and a team-leading 5.0 rebounds. Guard Avery Dingman averaged 4.1 points in 17 starts.

#### Storylines:

Point guard Mo Watson Jr. and 6-8 forward Cole Huff are the two transfers who figure to play immediately. Both are juniors. The Bluejays are expected to have Isaiah Zierden back from his knee surgery. The continued progress of Milliken should help fortify the backcourt where junior college transfer Malik Albert along with freshmen Khyri Thomas Ronnie Harrell, Jr. may find their way into the rotation. Closer to the basket, Groselle figures to support Huff and Hegner with freshmen Martin Krampelj and Justin Patton pushing to be noticed.

20	14-15 STATIST	'IC	5				TOTAL			3-PTS					RE	BOUN	IDS									
##	Player	GP	GS	Min	Avg	FG	FGA	Pct	3FG	FGA	Pct	FT	FTA	Pct	Off	Def	Tot	Avg	PF	F0	Α	T0	Blk	Stl	Pts	Avg
01	CHATMAN, Austin	33	33	1115	33.8	117	316	.370	45	145	.310	102	126	.810	21	93	114	3.5	59	0	121	67	2	16	381	11.5
	Conference-Only	18	18	601	33.4	55	163	.337	24	79	.304	44	58	.759	9	40	49	2.7	36	0	54	42	2	10	178	9.9
23	MILLIKEN, James	31	12	811	26.2	95	234	.406	45	117	.385	62	79	.785	9	73	82	2.6	51	0	56	30	0	13	297	9.6
	Conference-Only	18	10	547	30.4	60	160	.375	27	76	.355	48	60	.800	7	44	51	2.8	39	0	40	18	0	12	195	10.8
21	ZIERDEN, Isaiah	20	7	558	27.9	55	139	.396	44	111	.396	36	40	.900	3	42	45	2.3	25	0	29	13	1	12	190	9.5
	Conference-Only	7	3	162	23.1	10	35	.286	7	27	.259	4	5	.800	0	14	14	2.0	10	0	7	4	0	1	31	4.4
05	BROOKS, Devin	33	16	758	23.0	83	237	.350	17	70	.243	74		.733	46	118	164	5.0	46	0	101	76	3	32	257	7.8
	Conference-Only	18	7	388	21.6	45	125	.360	8	31	.258	43	58	.741	22	61	83	4.6	25	0	50	39	2	16	141	7.8
15	KREKLOW, Rick	32	19	783	24.5	76	177	.429	43	113	.381	45	63	.714	34	66	100	3.1	77	1	48	44	6	24	240	7.5
	Conference-Only	17	10	482	28.4	56	115	.487	33	73	.452	19	31	.613	23	39	62	3.6	48	1	31	21	4	15	164	9.6
32	HEGNER, Toby	33	28	632	19.2	72	172	.419	45	125	.360	33		.825	27	84	111	3.4	73	0	25	26	12	5	222	6.7
0.1	Conference-Only	18	13	302	16.8	31	80	.388	22	59	.373	15	17	.882	18	43	61	3.4	39	0	12	12	3	2	99	5.5
31	ARTINO, Will	33	16	534	16.2	86	155	.555	0	0	.000	29	60	.483	54	100	154	4.7	73	I	12	24	15	20	201	6.1
	Conference-Only	18	8	274	15.2	42	75	.560	0	0	.000	8	22	.364	24	53	77	4.3	34	1	8	12	7	7	92	5.1
41	GROSELLE, Geoffrey	31	9	382	12.3	72	111	.649	0	0	.000	24	36	.667	33	43	76	2.5	52	2	9	28	18	5	168	5.4
0.0	Conference-Only	17	7	241	14.2	48	76	.632	0	0	.000	18	28	.643	26	28	54	3.2	31	1	8	23	11	2	114	6.7
22	DINGMAN, Avery	28	17	552	19.7	35	104	.337	18	56	.321	28	43	.651	12	66	78	2.8	53	2	28	25	10	7	116	4.1
40	Conference-Only	18	11	364	20.2	22	70	.314	10	36	.278	24	35	.686	9	43	52	2.9	32	1	15	16	8	4	78	4.3
40	HANSON, Zach	30	8	344	11.5	47	86	.547	0	0	.000	19	30	.633	30	42	72	2.4	51	1	4	33	10	10	113	3.8
0.0	Conference-Only	15	3	146	9.7	18	40	.450	0	0	.000	7	9	.778	14	13	27	1.8	22	0	0	17	6	3	43	2.9
00	GILMORE III, Leon	8	0	39	4.9 4.0	1	7	.143	1	3	.333	6	10	.600	2	7 1	9 2	1.1 0.7	5	0	3	3 0	0	0	9 6	1.1
11	Conference-Only	26	0	12 145	5.6	1 5	3 23	.333	4	2 16	.500 .250	3	4	.750 .429	1	12	13	0.7	0 15	0	0 13	11	0	0	17	2.0
11	CLEMENT, Tyler	18	0	90	5.0	ວ 1	23 9	.111	0	5	.000	3 2	5	.429	1	7	8	0.5	11	0	15 8	7	0	1	4	0.7
50	Conference-Only OGINNI, Mogboluwaga	18	0	25	2.3	2	8	.250	0	0	.000	2	5 5	.400	5	3	8	0.4	7	0	ð	3	0	0	6	0.2
30	Conference-Only	5	0	9	1.8	1	o 5	.200	0	0	.000	1	2	.500	2	3	5	1.0	0	0	0	0	0	0	3	0.5
02	CONNEALY, Gabriel	10	0	22	2.2	0	7	.000	0	3	.000	4	_	1.000	4	2	6	0.6	2	0	0	1	0	1	4	0.0
UΖ	Conference-Only	4	0	7	1.8	0	4	.000	0	2	.000	2	-	1.000	3	0	3	0.0	0	0	0	0	0	0	2	0.4
	Team	4	U	1	1.0	U	4	.000	U	۷	.000	۷	2	1.000	67	39	106	3.2	2	U	U	7	U	U	۷	0.5
	Conference-Only														39	21	60	3.3	2			2				
	Total	33				746	1776	.420	262	759	.345	467	644	.725	348	790		34.5	591	7	449	391	77	147	2221	67.3
	Conference-Only	18				390	960	.406	132	390	.338	238	•	.708	198	410		33.8	329	,	233	213	43	73	1150	63.9
	Opponents	33				779	1781	.437	242	636	.381	407		.684	309	764	1073		613	-	428	361	112		2207	66.9
	Conference-Only	18				440	972	.453	135	348	.388	230		.708	170	417		32.6	326			178	74	101	1245	69.2
	comorono only	10				770	012	. 700	100	070	.000	200	020	.,00	170	717	001	JZ.U	020		270	170	, ,	101	1270	50.2

#### 2015-16 ROSTER

No.	Name	Pos.	Ht.	Wt.	CI.	Hometown/Previous School
12	Malik Albert	G	6-1	175	Jr.	Detroit, Mich./Mott JC
5	Drew Cayce	G	6-2	165	Fr.	La Porte, Ind./La Lumiere
11	Tyler Clement	G	6-1	185	So.	Overland Park, Kan./St. Thomas Aquinas
41	Geoffrey Groselle	C	7-0	242	Sr.	Plano, Texas/West
4	Ronnie Harrell	G	6-7	190	Fr.	Denver, Colo./East
40	Zach Hanson	С	6-9	244	Jr.	Pierre, S.D./T.F. Riggs
32	Toby Hegner	F	6-10	225	So.	Berlin, Wis./Berlin
13	Cole Huff	F	6-8	205	Jr.	Altadena, Calif./Univ. of Nevada
15	Martin Krampelj	F	6-9	205	Fr.	Grosuplje, Slovenia/Impact Academy (Fla.)
23	James Milliken	G	6-2	185	Sr.	SIler City, N.C./Cowley County JC
20	Alex O'Neill	F	6-8	235	Fr.	Peoria, III./Peoria Christian
0	Justin Patton	С	6-11	215	Fr.	Omaha, Neb./North
1	Marlon Stewart	G	6-1	210	Fr.	Eldridge, Iowa/North Scott
2	Khyri Thomas	G	6-3	200	Fr.	Omaha, Neb./Fork Union Military Acad. (Va.)
10	Mo Watson, Jr.	G	5-10	175	Jr.	Philadelphia, Pa./Boston Univ.
21	Isaiah Zierden	G	6-2	185	Jr.	Minneapolis, Minn./Benilde-St. Margaret's

#### **2015-16 NEWCOMERS**

Malik Albert, G, Jr., 6-1, 175 Detroit, Mich./Mott JC

Ronnie Harrell, G, Fr., 6-7, 190 Denver, Colo./East

Cole Huff, F, Jr., 6-8, 205 Altadena, Ca./U. of Nevada

Martin Krampelj, F, Fr., 6-9, 205 Grosuplje, Slovenia/Impact Academy (Fla.)

Justin Patton, C, Fr., 6-11, 215 Omaha, Neb./North

Marlon Stewart, G, Fr., 6-1, 210 Rock Island, Iowa/North Scott

Khyri Thomas, G, Fr., 6-3, 200 Omaha, Neb./Fork Union Military Acad. (Va.)

Mo Watson, G, Jr., 5-10, 170 Philadelphia, Pa./Boston U.





#### HEAD COACH GREG M°DERMOTT

Hired at Creighton: April 27, 2010

Coaching File:Head coach, Iowa State, 2006-10; Head coach, Northern Iowa, 2001-06; Head coach, North Dakota State, 2000-01; Head coach, Wayne State (Neb.), 1994-2000; Assistant coach, North Dakota, 1989-94.

**Highlights:** 2014 NCAA Tournament; 2012-13 MVC Coach of the Year and NABC District 16 Coach of the Year;

His Creighton team tied a school record for wins with a 29-12 mark. His 2005-06 Northern lowa team earned an AP ranking for the first time in school history; Was '99-00 Northern Sun Coach of the Year; Two of his teams were inducted into the school's Hall of Fame. He was inducted into the Wayne State Hall of Fame in 2006.

**Collegiate File:** Was a 1,000-point scorer and a four-year letterman as a center at Northern Iowa (1984-88).

Professional File: Played in Switzerland in 1988-89.

**Education:** B.A., (1988), Northern Iowa. Master's degree (1994) from the U.S. Sports Academy.

**Personal:** Native of Cascade, Iowa; Birthdate 11-25-64. He and his wife Stephanie have Theresa had three children: Nick, Doug and Sydney. His son Doug is a former BIG EAST Player of the Year and plays for the Chicago Bulls.

#### MCDERMOTT'S RECORD

Career Record (21 years)	401-252 (.614)
Creighton Record (five years)	121-57 (.680)
lowa State (four years)	59-68 (.465)
Northern Iowa (five years)	90-63 (.588)
North Dakota State (one year)	15-11 (.577)
Wayne State (six years)	116-53 (.686)
BIG EAST Regular Season Record (two years)	18-18 (.500)
BIG EAST Tournament Record (two years)	3-2 (.600)
BIG EAST Overall Record (two years)	21-20 (.512)
NCAA Record (six appearances)	3-6 (.333)
NIT Record	0-0 (.000)
CBI Record (one appearance)	4-2 (.667)

#### YEAR-BY-YEAR

		Overall	Conference	Conf. Tourn.	Postseason
1994-95	Wayne State	14-13			
1995-96	Wayne State	12-15			
1996-97	Wayne State	21-7			
1997-98	Wayne State	20-7			
1998-99	Wayne State	23-5			NCAA DII
1999-00	Wayne State	26-6			NCAA DII
2000-01	North Dakota State	15-11	7-11		
2001-02	Northern Iowa	14-15	8-10/7th	1-1	
2002-03	Northern Iowa	11-17	7-11/7th	0-1	
2003-04	Northern Iowa	21-10	12-6/T2nd	3-0/1st	NCAA 0-1
2004-05	Northern Iowa	21-11	11-7/T3rd	0-1	NCAA 0-1
2005-06	Northern Iowa	23-10	11-7/t5th	1-1	NCAA 0-1
2006-07	Iowa State	15-16	6-10/T7th	0-1	
2007-08	Iowa State	14-18	4-12/11th	0-1	
2008-09	Iowa State	15-17	4-12/10th	0-1	
2009-10	Iowa State	15-17	4-12/T9th	0-1	
2010-11	Creighton	23-16	10-8/T4th	1-1	CBI 4-2/2nd
2011-12	Creighton	29-6	14-4/2nd	3-0/1st	NCAA 1-1
2012-13	Creighton	28-8	13-5/1st	3-0/1st	NCAA 1-1
2013-14	Creighton	27-8	14-4/2nd	2-1/2nd	NCAA 1-1
2014-15	Creighton	14-19	4-14/T9th	1-1	

#### **REGULAR SEASON GAMES**

Home Record: 11-7

**Best Home Record:** 9-0 in 2013-14 **Worst Home Record:** 2-7 in 2014-15

Most Consecutive Home Wins: 9 in 2013-14
Most Consecutive Home Losses: 3 twice in 2014-15

Road Record: 7-11

Best Road Record: 5-4 in 2013-14 Worst Road Record: 2-7 in 2013

Most Consecutive Road Wins: 3 in 2013-14 Most Consecutive Road Losses: 5 in 2014-15 Longest Winning Streak: 5 in 2013-14 Longest Losing Streak: 8 games in 2014-15

#### **BIG EAST REGULAR SEASON RESULTS**

Year	Won-Lost	Home	Away	Finish	Championship Seed
2013-14	14-4	9-0	5-4	2nd (tie)	#2
2014-15	4-14	2-7	2-7	9th (tie)	#10

#### **BIG EAST CHAMPIONSHIP RESULTS (2013-15)**

VS.	Won	Lost
DePaul	2	0
Georgetown	0	1
Providence	0	1
Xavier	1	0
Total	3	2

## 2014-15 RESULTS (14-19, 4-14 BIG EAST)

(HOME: 9-8/AWAY: 3-9/NEUTRAL: 2-2)

				Attendance	High Scorer/Rebounder
NOVEMBE	R				
14		Central Arkansas	W, 104-77	18,160	Kreklow 18/Artino 10
16		Chicago State	W, 84-66	16,143	Artino 20/Artino 8
19		Oklahoma	W, 65-63	17,393	Chatman 17/Chatman 11
Emerald (	Coast	Classic, Niceville, Fla.			
23		North Carolina Central	W, 65-45	17,290	Zierden 20/Chatman 6
25		Eastern Illinois	W, 75-53	17,408	Groselle 15/Milliken 10
28	VS.	Mississippi	L, 75-68	1,600	Zierden 18/Three with 5
29	VS.	Middle Tennessee State	W, 57-47	1,215	Zierden 10/Two with 4
DECEMBE	R				
3	at	Tulsa	L, 77-64	4,383	Chatman 19/Two with 7
7	at	Nebraska	W, 65-55	15,782	Chatman 19/Chatman 7
9		South Dakota	W, 91-88 2ot	16,270	Chatman 24/Two with 8
13		Saint Mary's	L, 71-67 ot	16,435	Chatman 19/Brooks 6
19		Texas-Pan American	W, 75-60	17,196	Chatman 20/Brooks 8
21	at	North Texas	L, 62-58	4,227	Hegner 13/Brooks 7
31	at	PROVIDENCE	L, 65-53	8,961	Groselle 14/Brooks 6
JANUARY					
3	at	GEORGETOWN	L, 76-61	11,164	Two with 11/Brooks 7
7	u.	DE PAUL	L, 70-60	16,126	Hegner 15/Artino 6
10		SETON HALL	L, 68-67	17,397	Milliken 20/Artino 11
14	at	MARQUETTE	L, 53-52	13,069	Kreklow 13/Two with 6
17		PROVIDENCE	L, 74-65	17,640	Milliken 22/Three with 4
21	at	BUTLER	L, 64-61	6,114	Kreklow 16/Brooks 10
25	at	VILLANOVA	L, 71-50	6,500	Milliken 13/Two with 6
28		ST. JOHN'S	W, 77-74	16,544	Hegner 21/Dingman 6
31		GEORGETOWN	L. 67-40	17,499	Dingman 8/Hegner 8
FEBRUAR	v				
4	• at	XAVIER	W, 79-72 ot	9,843	Kreklow 17/Brooks 12
7	at	ST. JOHN'S MSG	L, 84-66	10,759	Groselle 13/Kreklow 10
14	ut	MARQUETTE	W, 77-70	17,248	Krekow 19/Artino 14
16		BUTLER	L, 58-56	17,971	Two with 17/Kreklow 7
24	at	DE PAUL	W, 75-62	6,157	Milliken 18/Three with 7
28	at	SETON HALL	L, 67-66	8,507	Chatman 23/Two with 8
MARCH					
<b>МАК</b> СП 3		VILLANOVA	L, 76-72	16,337	Chatman 21/Artino 6
7		XAVIER	L, 74-73	16,751	Chatman 18/Kreklow 5
11	VS.	DEPAUL (BET)	L, 74-73 W, 78-63	12,588	Milliken 22/Artino 8
12	VS.	GEORGETOWN (BET)	w, 76-63 L, 60-55	13,245	Milliken 17/Brooks 9
12	٧٥.	GLONGLIOWN (DL1)	L, 00-33	13,243	MILLINGII 17/DIOOKS 3

MSG Madison Square Garden (BET) BIG EAST Tournament

CAREER LEADERS	
Points	Total-Avg.
Doug McDermott, 2010-14	3,150
Rodney Buford, 1995-99	2,116
Bob Harstad, 1987-91 Chad Gallagher, 1987-91	2,110 1,983
Bob Portman, 1966-69	1,876
Kyle Korver, 1999-03	1,801
Nate Funk, 2002-07	1,754
Rick Apke, 1974-78	1,682
Paul Silas, 1961-64	1,661
Vernon Moore, 1981-85	1,654
Rebounds	Total-Avg.
Paul Silas, 1961-64	1,751
Bob Harstad, 1987-91 Doug McDermott, 2010-14	1,126 1,088
Benoit Benjamin, 1982-85	1,005
Bob Portman, 1966-69	979
Chad Gallagher, 1987-91	891
Kenny Lawson, Jr., 2006-11	762
Rodney Buford, 1995-99	716
Rick Apke, 1974-78 Wally Anderzunas, 1965-67, 68-69	709 696
Wally fillucizatias, 1303 07, 00 03	
Assists	Total
Ryan Sears, 1997-01 Ralph Bobik, 1971-74	570 549
Antoine Young, 2008-12	505
Grant Gibbs, 2011-14	498
Austin Chatman, 2011-15	493
Randy Eccker, 1974-78	458
Tyler McKinney, 2001-05	430
Vernon Moore, 1981-85	418
Josh Dotzler, 2005-09 Duan Cole, 1987-92	388 382
,	
Steals Ryan Sears, 1997-01	<b>Total</b> 283
Josh Dotzler, 2005-09	196
Rodney Buford, 1995-99	195
Duan Cole, 1987-92	186
Kyle Korver, 1999-03	172
Johnny Mathies, 2003-06	157
Latrell Wrightsell, 1998-02	154
Vernon Moore, 1981-85 Ben Walker, 1997-01	150 148
Reggie Morris, 1982-86	129
Blocked Shots	Total
Benoit Benjamin, 1982-85	411
Chad Gallagher, 1987-91	183
Gregory Echenique, 2010-13	174
Kenny Lawson, Jr., 2006-11	153
Brody Deren, 2001-04	138
Anthony Tolliver, 2003-07 Doug Swenson, 1997-99	136 109
Joe Dabbert, 2000-04	109
Adam Reid, 1994-97	79
Livan Pyfrom, 1999-01	76







#### **QUICK FACTS**

Location: Chicago, IL
Enrollment: 18,052
Founded: 1898
Nickname: Blue Demons
Colors: Royal Blue and Scarlet
Home Court: Allstate Arena (18,500)

## **COACHING STAFF**

**Head Coach** 

Dave Leitao (Northeastern '83) Office Phone: (773) 325-7521

#### **Assistant Coaches**

Rick Carter (Michigan State '02) Billy Garrett (Indianapolis '91) Patrick Sellers (Cent. Conn. St. '91)

#### ADMINISTRATION

#### President

Rev. Dennis H. Holtschneider, C.M.

#### **Director of Athletics**

Jean Lenti Ponsetto

Athletics Phone: (773) 325-7504

#### **Director of Athletic Communications**

Greg Greenwell

Office Phone: (773) 325-7546 Cell Phone: (773) 343-3722 Email: ggreenwe@depaul.edu

#### 2015-16 SCHEDULE

	EWBEK	
14	Western Michigan - FSN	9.00
	itt Tipoff Games	
17	at Penn State -ESPNU	5:00
Para	adise Jam	
20	vs. South Carolina - CBSSN	7:00
21	vs. Hofstra/Florida State	
23	TBD	
DEC	EMBER	
2	at Illinois-Chicago	1:00
5	Chicago State — FS1	
9	at Drake - TBA	
12	Arkansas-Little Rock — FS1	
15	at Stanford - TBD	
19	Northwestern — FS1	
22	George Washington — FS1	
30	GEORGETOWN - FS1	9:00
JAN	UARY	
2	AT SETON HALL – FS1	
5	BUTLER – FSN	
9	AT GEORGETOWN – FS1	
12	AT XAVIER – FS1	
17	CREIGHTON – FS1	
20	AT MARQUETTE – FS1	
27	AT BUTLER – CBSSN	
30	XAVIER – CBSSN	2:00
FEB	RUARY	
2	PROVIDENCE – FS1	
6	AT CREIGHTON — FSN	
9	VILLANOVA – FS1	
17	AT ST. JOHN'S — CBSSN	
20	MARQUETTE – FSN	
25	ST. JOHN'S – FS1	
27	AT PROVIDENCE – CBSSN	4:00
MAF	RCH	
1	AT VILLANOVA — FS1	7:00

### **BLUE DEMONS PREVIEW**

## The Big Picture

New head coach Dave Leitao returns to DePaul where he had a successful three-year run from 2002-05. He is the last coach to lead the Blue Demons to the NCAA Tournament. Leitao's first team in his second DePaul tenure features three-double figure scorers back from last year and three reserves who played between 13 and 17 minutes per game last year. His group of six newcomers will give the Blue Demons some needed size.

#### Who's Back:

Guard Billy Garrett, Jr. was an All-BIG EAST Honorable Mention selection last year after averaging 12.3 points and 3.9 assists. Two seasons ago, he was the BIG EAST Rookie of the Year. In his first season with the Blue Demons after transferring from Illinois, forward Myke Henry averaged 12.0 points and a teamhigh 5.4 rebounds. Forward Tommy Hamilton IV returns for his junior year after averaging 10.0 points and 5.3 boards. Forward Rashaun Stimage and guard Aaron Simpson, a pair of junior college transfers, helped last season by averaging 4.9 and 4.8 ppg, respectively. Guard Darrick Wood, also a newcomer last year, averaged 4.3 points coming off the bench.

#### Who's Gone

The Blue Demons lost one full-time starter and two part-time starters. Guard Jamee Crockett, a solid 3-point shooting threat, averaged 11.9 points and was the team's third leading scorer. He led the team in minutes played (31.0 per game). Forward Forest Robinson averaged 6.4 points and 3.2 rebounds while making 12 starts. Guard Durrell McDonald averaged 23.9 minutes per game while starting 21 games. He averaged 4.3 points.

## Storylines:

All times are Eastern.

SETON HALL - FSN.....Noon

Leitao can look to Garrett, Jr. to be a steadying floor leader. Henry and Hamilton IV should be solid contributors at forward. Newcomers in the frontcourt should get some opportunity to contribute immediately. Six-ten Oumar Barry, 6-9 Develle Phillips and 6-7 Frederick Scott-all freshmenare the frontcourt hopefuls. Freshman guards Eli Cain and Erten Gazi could help right away. Cain can play either guard spot and Gazi brings international experience playing for the Turkish junior national team. Some continued progress shown by Stimage, Simpson and Wood would help the Blue Demons become a deeper and stronger squad.

20	14-15 STATIST	'IC	S				TOTAL			3-PTS					RE	BOUN	IDS									
##	Player	GP	GS	Min	Avg	FG	FGA	Pct	3FG	FGA	Pct	FT	FTA	Pct	Off	Def	Tot	Avg	PF	F0	Α	T0	Blk	Stl	Pts	Avg
05	GARRETT, Billy	32	32	961	30.0	100	252	.397	35	107	.327	158	190	.832	4	74	78	2.4	90	2	126	74	8	21	393	12.3
	Conference-Only	18	18	560	31.1	58	144	.403	18	63	.286	82	104	.788	2	49	51	2.8	49	2	74	41	4	10	216	12.0
04	HENRY, Myke	32	32	898	28.1	148	319	.464	31	83	.373	57	83	.687	66	108	174	5.4	113	6	38	70	18	35	384	12.0
	Conference-Only	18	18	508	28.2	71	164	.433	16	44	.364	28	38	.737	32	63	95	5.3	59	3	18	31	7	16	186	10.3
21	CROCKETT, Jamee	32	32	993	31.0	137	292	.469	42	123	.341	64	91	.703	36	62	98	3.1	82	3	43	49	18	45	380	11.9
	Conference-Only	18	18	582	32.3	78	176	.443	25	73	.342	25	35	.714	16	41	57	3.2	44	3	26	26	11	26	206	11.4
02	HAMILTON, Tommy	30	16	773	25.8	103	201	.512	23	49	.469	72	107	.673	42	117	159	5.3	65	1	30	65	24	16	301	10.0
	Conference-Only	16	3	324	20.3	42	81	.519	13	23	.565	23	37	.622	18	38	56	3.5	28	0	8	24	7	6	120	7.5
11	ROBINSON, Forrest	32	12	635	19.8	68	167	.407	46	126	.365	22	25	.880	25	78	103	3.2	83	2	11	27	18	11	204	6.4
	Conference-Only	18	11	360	20.0	38	96	.396	26	70	.371	8	9	.889	13	43	56	3.1	44	1	5	18	8	4	110	6.1
03	STIMAGE, Rashaun	17	5	264	15.5	31	65	.477	1	6	.167	20	38	.526	26	27	53	3.1	36	2	0	7	22	8	83	4.9
	Conference-Only	16	5	249	15.6	30	60	.500	1	4	.250	20	38	.526	25	27	52	3.3	36	2	0	7	21	8	81	5.1
15	SIMPSON, Aaron	32	10	544	17.0	50	131	.382	27	78	.346	25	37	.676	17	48	65	2.0	54	1	36	31	2	13	152	4.8
	Conference-Only	18	9	335	18.6	32	82	.390	16	45	.356	18	26	.692	12	29	41	2.3	37	1	23	15	2	5	98	5.4
01	WOOD, Darrick	27	0	364	13.5	45	124	.363	15	45	.333	12	24	.500	11	28	39	1.4	45	0	29	42	1	9	117	4.3
	Conference-Only	14	0	184	13.1	23	67	.343	8	20	.400	7	14	.500	6	15	21	1.5	24	0	17	27	1	4	61	4.4
25	McDONALD, Durrell	32	21	764	23.9	51	134	.381	21	69	.304	15	21	.714	13	76	89	2.8	78	5	72	43	7	43	138	4.3
	Conference-Only	18	8	398	22.1	23	70	.329	10	40	.250	10	13	.769	6	37	43	2.4	45	2	35	22	4	19	66	3.7
00	CURINGTON, R.J.	21	0	123	5.9	18	38	.474	7	15	.467	10	13	.769	4	10	14	0.7	20	0	5	9	2	4	53	2.5
0.0	Conference-Only	10	0	63	6.3	11	23	.478	3	7	.429	5	-	1.000	4	5	9	0.9	10	0	2	3	1	4	30	3.0
33	HANEL, Joe	15	0	60	4.0	4	7	.571	0	1	.000	2	2	1.000	2	3	5	0.3	4	0	2	0	2	3	10	0.7
10	Conference-Only	8	0	51	6.4	3	6	.500	0	1	.000	0	0	.000	2	3	5	0.6	4	0	2	0	1	3	6	8.0
13	DOLINS, Cory	9	0	10	1.1	1	2	.500	0	0	.000	1	2	.500	1	1	2	0.2	2	0	1	1	0	0	3	0.3
10	Conference-Only	3	0	4	1.3	1	2	.500	0	0	.000	1	2	.500	1	0	1	0.3	0	0	0	0	0	0	3	1.0
10	MOLINARI, David	10	0	14	1.4	1	5	.200	0	3	.000	0	0	.000	0	1	1	0.1	0	0	2	0	0	1	2	0.2
40	Conference-Only	4	0	7	1.8	1	2	.500	0	0	.000	0	0	.000	0	0	0	0.0	0	0	1	0	0	1	2	0.5
42	SEQUELE, Greg	5 0	0	22 0	4.4	0	2	.000	0	0	.000	0	2	.000	3	1	4	0.8	0	0	0	2	0	1	0	0.0
	Conference-Only TEAM	U	U	U	0.0	0	U	.000	0	0	.000	0	U	.000	0 42	0 43	0 85	0.0 2.7	0	U	U	8	U	0	0	0.0
															26	45 25	60 51	2.7	0			0 6				
	Conference-Only Total	32				757	1739	.435	248	705	.352	458	635	.721	20 <b>292</b>	677	969	2.0 <b>30.3</b>	6 <b>79</b>	22	395	428	122	210	2220	69.4
	Conference-Only	32 18				411	973	.433	136	705 390	.349	227			163	375	538	30.3 29.9	380		211	220	67		1185	65.8
	•	32				789	573 1715	.422	166	532	.312	610	835		371	773	1144		564	14	381	406	101	227	2354	73.6
	Opponents	32 18				419	930	.460 .451	94	308	.305	363		.744	205			35.9	300	-		214	61			73.0 71.9
	Conference-Only	10				413	ฮงบ	.431	J4	300	.ასე	202	400	./44	200	441	040	ວບ.ປ	300	0	222	214	01	112	1233	/ 1.3

No.	Name	Pos.	Ht.	Wt.	Yr.	Hometown/Previous School
25	Oumar Barry	F	6-10	226	Fr.	Camp Springs, Md./Bishop O'Connell (Va.)
11	Eli Cain	G	6-6	201	Fr.	Willingboro, N.J./St. Benedict's Prep
0	R.J. Curington	G	6-5	200	Jr.	Dyer, Ind./Oak Hill Academy
13	Cory Dolins	G	6-0	182	Sr.	Northbrook, III./Niles West
5	Billy Garrett, Jr.	G	6-6	205	Jr.	Chicago, III./Morgan Park
23	Erten Gazi	G	6-4	200	Fr.	Guselyurt, Cyprus/Istanbul Bostanci Doga Coll.
2	Tommy Hamilton IV	С	6-11	255	Jr.	Chicago, III./IMG Academy (Fla.)
33	Joe Hanel	F	6-7	220	So.	Savage, Minn./Holy Family Catholic
4	Myke Henry	F	6-6	228	Sr.	Chicago, III./Univ. of Illinois
32	David Leitao III	F	6-7	220	Jr.	Virginia Beach, Va./Peru State (Neb.)
10	David Molinari	G	6-0	185	Sr.	Peoria, III./IIIinois Wesleyan
12	Develle Phillips	F	6-9	210	Fr.	Bowie, Md./Clinton Christian
30	Peter Ryckbosch	F	6-10	242	Sr.	Chicago, III./St. Ignatius
14	Frederick Scott	F	6-7	235	Fr.	Munster, Ind./Simeon (III.)
15	Aaron Simpson	G	5-11	152	Sr.	North Chicago, III./Lincoln JC
3	Rashaun Stimage	F	6-8	217	Sr.	Chicago III./Daytona State JC (Fla.)
10	Darrick Wood	G	6-5	190	Jr.	Alexandria, Va./Hutchinson JC (Kan.)

## **2015-16 NEWCOMERS**

Oumar Barry, F, Fr., 6-10, 226 Conakry, Guinea/Bishop O'Connell (Va.)

• Selected to play in the DMVElite80 game for the top players in Washington D.C. area.

## Eli Cain, F, Fr., 6-6, 201 Willingboro, N.J./St. Benedict's Prep

• Totaled over 2,000 career points at Medford Tech and St. Benedict's Prep.

## Erten Gazi, G, Fr., 6-4, 200

## Guselyurt, North Cyprus/Istanbul Bostanci Doga Coll.

• Played for Turkey at the 2013 U16 European Championships and the 2015 U18 European Championships.

## Develle Phillips, F, Fr., 6-9, 210 Bowie, Md./Clinton Christian

• Selected to play in the DMVElite80 game for the top players in Washington D.C. area.

## Frederick Scott, F, Fr., 6-7, 235 Munster, Ind./Simeon (III.)

• Averaged 19.6 points and 9.4 rebounds in the adidas Gauntlet Series in Dallas in spring of 2015.





## HEAD COACH DAVE LEITAO

Hired at DePaul: March 29, 2015

Coaching File: Assistant coach, Tulsa 2014-15; Assistant coach, Missouri, 2012-14; Head coach, Maine Red Claws, 2011-12; Head coach, Virginia, 2005-09; Head coach, DePaul, 2002-05; Associate head coach, Connecticut, 1996-2002; Head coach, Northeastern, 1994-96; Assistant coach, Connecticut, 1986-94; Assistant coach, Northeastern, 1984-86.

**Highlights:** CBI Semifinals with Virginia, 2008; NCAA Second Round, 2007. ACC Regular Season Co-Champions and ACC Coach of the Year, 2006-07; NIT, 2006; NIT Second Round with DePaul, 2005; NCAA Second Round, 2004. C-USA Regular Season Champions, 2003-04; NIT, 2003; In six seasons at Connecticut, he helped the team to the 2009 NCAA title and two NCAA Elite Eight appearances.

**Collegiate File:** Was a two-year captain at Northeastern and played in two NCAA Tournaments under coach Jim Calhoun whom he would follow to Connecticut.

Education: B.S., Business Administration, Northeastern, 1983

**Personal:** A native of New Bedford, Mass.; Birthdate 5-18-60; he and his wife Joyce have three sons, David III, Reese and Tyson.

#### **LEITAO'S RECORD**

143-129 (.526)
22-35 (.386)
58-34 (.630)
155-116 (.572)
9-63 (.125)
1-4 (.200)
10-67 (.130)
1-2 (.333)
1-3 (.250)
2-1 (.000)

#### **YEAR-BY-YEAR**

		Overall	Conference	Conf. Tourn.	Postseason
1994-95	Northeastern	18-11	10-6/3rd	2-1/2nd	
1995-96	Northeastern	4-24	2-16/10th	1-1	
2002-03	DePaul	16-13	8-8/T6th	0-1	NIT 0-1
2003-04	DePaul	22-10	12-4/1st	2-1/2nd	NCAA 1-1
2004-05	DePaul	20-11	10-6/T4th	1-1	NIT 1-1
2005-06	Virginia	15-15	7-9/T7th	1-1	NIT 0-1
2006-07	Virginia	21-11	11-5/T1st	0-1	NCAA 1-1
2007-08	Virginia	17-16	10th	0-1	CBI 2-1
2008-09	Virginia	10-18	11th	0-1	

## **REGULAR SEASON GAMES**

Home Record: 23-65

Best Home Record: 6-2 in 2006-07 Worst Home Record: 0-9 in 2008-09 Most Consecutive Home Wins: 5 in 2006-07

Most Consecutive Home Losses: 15, 2008-09 through 2009-10

and 2009-10 through 2010-11

Road Record: 13-73

Best Road Record: 3-5 in 2006-07

Worst Road Record: 0-9 in 2008-09 and 2009-10 Most Consecutive Road Wins: 2 in 2005-06

**Most Consecutive Road Losses:** 19 over 2007-08 and 2009-10 **Longest Winning Streak:** 3 games in 2006-07 and 2014-15 **Longest Losing Streak:** 30, 2007-08 through 2010-11

## **BIG EAST REGULAR SEASON RESULTS**

Year	Won-Lost	Home	Away	Finish	Championship Seed
2005-06	5-11	3-5	2-6	T-13th	DNQ
2006-07	9-7	6-2	3-5	T-7th	#8
2007-08	6-12	4-5	2-7	T-12th	DNQ
2008-09	0-18	0-9	0-9	16th	#16
2009-10	1-17	1-8	0-9	16th	#16
2010-11	1-17	0-9	1-8	16th	#16
2011-12	3-15	2-7	1-8	16th	#16
2012-13	2-16	1-8	1-8	16th	#14
2013-14	3-15	2-7	1-8	10th	#10
2014-15	6-12	4-5	2-7	T-7th	#7

## **BIG EAST CHAMPIONSHIP RESULTS (2006-15)**

VS.	Won	Los
Cincinnati	1	0
Connecticut	0	2
Creigthton	0	2
DePaul	0	0
Georgetown	1	0
Louisville	0	0
Marquette	0	0
Notre Dame	0	0
Pittsburgh	0	0
Providence	0	1
Rutgers	0	1
St. John's	0	0
Seton Hall	0	0
USF	0	1
Syracuse	0	0
Villanova	0	1
West Virginia	0	0
Total	2	8

# **2014-15 RESULTS (12-20, 6-12 BIG EAST)** (HOME: 9-7/AWAY: 3-9/NEUTRAL: 0-4)

				Attendance	High Scorer/Rebounder
NOVEMB	ER				
14		Illinois-Chicago (McGA)	W, 72-71	3,501	Hamilton 17/Hamilton 8
18		Drake	W, 80-62	5,340	Garrett, Jr. 15/Two with seven
26		Lehigh	L, 86-74	5,785	Henry 24/Henry 10
30		Stanford	W, 87-72	5,990	Henry 29/Hamilton 7
DECEMBI	ER				
2		Northern Illinois	W, 78-67	5,457	Two with 15/Two with 5
4	at	Chicago State	W, 84-60	754	Hamilton 25/Hamilton 8
7		Milwaukee	W, 83-61	6,149	Garrett, Jr. 18/Hamilton 9
11	at	George Washington	L, 81-68	2,712	Henry 22/Three with 6
14		Illinois State	L, 78-72	6,323	Crockett 22/Hamilton 10
18	at	Oregon State	L, 90-59	3,906	Crockett 14/Hamilton 7
Diamond	Head (		,	,	
22	VS.	Colorado	L, 82-68	8,297	Hamilton 16/Hamilton 12
23	VS.	Ohio	L, 99-78	7,875	Wood 15/Robinson 6
25	VS.	Loyola Marymount	L, 92-69	5,125	Garrett, Jr. 16/Hamilton 12
31		MARQUETTE	W, 61-58	8,079	Garrett, Jr. 19/Crockett 7
JANUARY					
3		XAVIER	W, 71-68	6,827	Robinson 17/Garrett, Jr. 5
7	at	CREIGHTON	W, 70-60	16,126	Robinson 20/Robinson 9
10	at	VILLANOVA	L, 81-64	6,500	Hamilton 20/Simpson 7
13		GEORGETOWN	L, 78-72	6,263	Henry 17/Henry 7
18		ST. JOHN'S	W, 71-67 ot	6,243	Garrett, Jr. 20/Henry 12
22	at	SETON HALL	W, 64-60	7,743	Henry 14/Henry 8
24	at	XAVIER	L, 89-76	10,250	Hamilton 15/Henry 8
29	at	PROVIDENCE	L, 83-72	3,568	Hamilton 22/Henry 5
31	u.	VILLANOVA	L, 68-55	7,532	Garrett, Jr. 14/Two with 4
FEBRUAF	RΥ				
3		SETON HALL	W, 75-62	5,431	Crockett 21/Stiimage 7
7	at	BUTLER	L, 83-73	9,100	Crockett 14/Henry 6
11	at	ST. JOHN'S	L, 86-78	5,040	Two with 18/Hamilton 9
18		PROVIDENCE	L, 84-57	5,923	Garrett, Jr. 11/Henry 6
21	at	GEORGETOWN	L, 68-63	7,984	Smith-Rivera 19/Smith 11
24	ut	CREIGHTON	L, 75-62	6,157	Robinson 14/Two with 5
28		BUTLER	L, 67-53	8,805	Crockett 20/Henry 4
MARCH					
7	at	MARQUETTE	L, 58-48	15,293	Crockett 14/Three with 6
11	VS.	CREIGHTON (BET)	L, 78-63	12,588	Crockett 15/Henry 9

(BET) BIG EAST Tournament (McGA) McGrath Arena

CAREER LEADERS	
Points	Total-Avg
Mark Aguirre, 1978-81	2182-24.5
David Booth, 1988-92	1933-15.5
Brandon Young, 2010-14	1899-15.1
Dave Corzine, 1974-78	1896-17.0
George Mikan, 1942-46	1870-19.1
Tom Kleinschmidt, 1991-95	1837-16.3
Cleveland Melvin, 2010-14	1792-16.3
Stephen Howard, 1988-92	1691-12.7
Dallas Comegys, 1983-87 Terry Davis, 1989-93	1613-13.7 1534-12.5
Rebounds	Total-Avg.
Dave Corzine, 1974-78	1151-10.4
M.C. Thompson, 1960-63	972-13.7
Tyrone Corbin, 1981-85	893-7.4
Ken Warzynski, 1967-70	890-11.6
Stephen Howard, 1988-92	883-7.0
Errol Palmer, 1964-67	874-11.7
Terry Cummings, 1979-82	857-10.0
Andre Brown, 2000-04	855-8.0
Stanley Brundy, 1985-89 Curtis Watkins, 1975-79	835-7.5 810-7.0
Assists	Total
Kenny Patterson, 1981-85	669
Clyde Bradshaw, 1977-81	606
Rod Strickland, 1985-88	557
Brandon Young, 2010-14	521
Terence Greene, 1985-89	449
Rashon Burno, 1998-02	439
Sammy Mejia, 2003-07	396
Tom Kleinschmidt, 1991-95	386
Gary Garland, 1975-79	385
Cliff Clinkscales, 2004-08	373
Steals Kenny Patterson, 1981-85	<b>Total</b> 280
Rod Strickland, 1985-88	204
Rashon Burno, 1998-02	201
Brandon Young, 2010-14	188
Stanley Brundy, 1985-89	167
David Booth, 1988-92	165
Willie Coleman, 1997-98	152
Jeremiah Kelly, 2008-12	152
Will Walker, 2006-10	152
Peter Patton, 1992-96	149
Blocked Shots	Total
Dallas Comegys, 1983-87	297
George Milkan, 1942-46	154
Cleveland Melvin, 2010-14	131
Steve Hunter, 1999-01 Jeff Stern, 1990-92	128 121
Stanley Brundy, 1985-89	121
David Booth, 1988-92	113
Walter Downing, 1981-83	105
Bryant Bowden, 1992-96	100
- '	

## Georgetown





## **QUICK FACTS**

Location: Washington, D.C. Enrollment: 6,806 Founded: 1789 Nickname: Hoyas

Colors: Blue and Gray

Home Court: Verizon Center (20,600)

## **COACHING STAFF**

#### **Head Coach**

John Thompson III (Princeton '88) Office Phone: (202) 687-2374

## **Assistant Coaches**

Tavaras Hardy (Northwestern '02) Kevin Sutton (James Madison '88) Kevin Broadus (Bowie State '90)

#### **ADMINISTRATION**

#### President

John J. DeGioia, Ph.D.

#### **Director of Athletics**

Lee Reed

Athletics Phone: (202) 687-2435

#### **Assistant Athletic Director / Communications**

Mex Carey

Office Phone: (202) 687-2475 Home Phone: (917) 576-7445 Email: mbc32@georgetown.edu



## **2015-16 SCHEDULE**

NOV	'EMBER	
14	Radford (FS2)	
17	at Maryland (ESPN2)	9:00
2K (	Classic	
20	vs. Wisconsin <sup>MSG</sup> (ESPN2)	
21	vs. Duke/VCU <sup>MSG</sup> (ESPN)	3:30
28	Bryant (FS2)	Noon
DEC	EMBER	
1	UMES (FS1)	7:00
5	Syracuse (FOX)	
7	Brown (FS2)	
12	UNC Wilmington (CBSSN)	
15	Monmouth (FS1)	
19	UNC-Asheville (FSN)	
22	at Charlotte	
30	AT DEPAUL (FS1)	
ΙΔΝ	UARY	
2	MARQUETTE (FS1)	5.30
5	AT CREIGHTON (FS1)	
9	DEPAUL (FS1)	
13	AT ST. JOHNS <sup>MSG</sup> (FS1)	
16	VILLANOVA (CBS)	
19	AT XAVIER (FS1)	
23	at Connecticut (CBS)	
26	CREIGHTON (FS1)	
30	PROVIDENCE (FS1)	
FFR	RUARY	
2	AT BUTLER (FS1)	7:00
6	SETON HALL (CBSSN)	9:00
8	ST. JOHN'S (FS1)	
13	AT PROVIDENCE (FOX)	
17	SETON HALL (FS1)	
20	XAVIER (FOX)	
27	BUTLER (CBS)	
MAF		
1	AT MARQUETTE (FS1)	9.00
2	AT VILLANOVAWF (FOX)	
-	7.1 7.1.2.7.110 77. (1 07.)	

#### **HOYAS PREVIEW**

#### The Big Picture

The Hoyas got back into the NCAA Tournament last year and advanced to the third round. It was Georgetown's eighth NCAA bid in 11 seasons under coach John Thompson III. The Hoyas finished 22-11 overall, tied for second place in the BIG EAST with a 12-6 mark and were No. 22 in the final Associated Press poll. The backcourt of D'Vauntes Smith-Rivera and Jabril Trawick gave the team a quality dose of offense, defense and leadership.

## Who's Back:

Smith-Rivera was a first team All-BIG EAST selection after averaging 16.3 points and shooting 38.7 percent from 3-point range. His 85.5 percentage from the foul line ranked second in the BIG EAST. He also averaged 4.2 rebounds. Three freshmen forwards showed plenty of promise last year. L.J. Peak averaged 7.9 points and was a regular starter. Isaac Copeland averaged 6.8 points and 3.8 rebounds. Both made the BIG EAST All-Rookie Team. Paul White averaged 5.0 points and shot 37.7 percent from beyond the arc. Another rookie, Tre Campbell, averaged 3.4 points as a reserve point guard. Forwards Reggie Cameron and Trey Mourning will help the frontcourt depth.

#### Who's Gone:

Trawick was a defensive standout who also averaged 9.1 points. His statistics and leadership will be missed. Center Joshua Smith averaged 10.8 points and 5.8 rebounds while shooting 62.1 percent from the floor. Mikael Hopkins, a defensive and rebounding stalwart, averaged 5.1 points and 5.8 rebounds. He also blocked 52 shots. Aaron Bowen was a valuable reserve at forward, averaging 5.6 points.

#### Storylines:

MSG Madison Square Garden; WF Wells Fargo Arena

All times are Eastern.

Smith-Rivera enters his senior season as one of the league's top players and again will assume a leadership role. Freshman center Jesse Govan figures to be a strong contender for an open starting spot. Senior Bradley Hayes, who saw very limited action during the regular season, blossomed in the NCAA Tournament and will compete at center. With the continued improvement of last year's freshmen class and some contributions from some of the newcomers, the Hoyas should be poised for another excellent season.

20	14-15 STATIST	:IC	S				TOTAL			3-PTS					RE	BOUN	IDS									
##	Player	GP	GS	Min	Avg	FG	FGA	Pct	3FG	FGA	Pct	FT		Pct	Off	Def	Tot	Avg		F0	Α	T0	Blk	Stl	Pts	Avg
04	SMITH-RIVERA, D.	32	32	1102	34.4	157	373	.421	72	186	.387	136	158	.861	26	108	134	4.2	67	1	101	52	6	51	522	16.3
	Conference-Only	17	17	608	35.8	85	200	.425	46	108	.426	71	83	.855	16	56	72	4.2	39	0	50	27	5	31	287	16.9
24	SMITH, Joshua	33	32	677	20.5	131	211	.621	0	0	.000	93		.646	84	106	190	5.8	115		39	67	22	34	355	10.8
	Conference-Only	18	17	370	20.6	63	99	.636	0	0	.000	56		.644	45	61	106	5.9	64	3	23	35	12	19	182	10.1
55	TRAWICK, Jabril	33	33	921	27.9	98	199	.492	33	81	.407	70		.680	25	94	119	3.6	94	2	78	61	13	32	299	9.1
	Conference-Only	18	18	503	27.9	54	114	.474	20	52	.385	42	58	.724	10	47	57	3.2	46	0	40	34	8	17	170	9.4
00	PEAK, L.J.	33	32	834	25.3	91	231	.394	17	69	.246	61	87	.701	24	51	75	2.3	67	1	32	44	12	28	260	7.9
	Conference-Only	18	17	457	25.4	46	125	.368	6	34	.176	32	44	.727	13	29	42	2.3	47	1	15	21	9	14	130	7.2
11	COPELAND, Isaac	33	11	661	20.0	83	184	.451	21	54	.389	38	47	.809	30	97	127	3.8	46	0	23	36	19	8	225	6.8
0.0	Conference-Only	18	7	409	22.7	52	114	.456	12	33	.364	24	30	.800	20	73	93	5.2	27	0	17	27	15	4	140	7.8
23	BOWEN, Aaron	33	0	496	15.0	74	140	.529	9	30	.300	27	52	.519	26	41	67	2.0	51	0	32	36	8	28	184	5.6
0.0	Conference-Only	18	0	260	14.4	30	71	.423	3	17	.176	16	27	.593	10	27	37	2.1	24	0	18	18	5	14	79	4.4
03	HOPKINS, Mikael	33	23	733	22.2	53	121	.438	0	0	.000	63	101	.624	75	116	191	5.8	110	-	42	63	52	33	169	5.1
10	Conference-Only	18	12	405	22.5	32	63	.508	0	0	.000	35	62	.565	42	64	106	5.9	57	3	21	33	26	18	99	5.5
13	WHITE, Paul	33	0	607	18.4	59	146	.404	23	61	.377	24	34	.706	13	79	92	2.8	62	2	41	30	19	14	165	5.0
01	Conference-Only	18	0	290	16.1	24	75	.320	9	33	.273	10	15	.667	10	41	51	2.8	40	1	24	17	11	6	67	3.7
01	CAMPBELL, Tre	33	1	453	13.7	37	98	.378	21	58	.362	18	26	.692	4	30	34	1.0	30	0	29	10	0	19	113	3.4
10	Conference-Only	18	1	275	15.3	26	58	.448	13	31	.419	13	18	.722	1	19	20	1.1	18	0	17	6	0	6	78	4.3
10	ADAMS, Tyler	1	1	0	0.0	1	1	1.000	0	0	.000	0	0	.000	0	0	0	0.0	1	0	0	0	0	0	2	2.0
OΕ	Conference-Only	1	-	105	0.0	-	1	1.000	0	0	.000	0	0	.000	0	0	0	0.0	1	0	0	•	•	0	2	2.0
05	CAMERON, Reggie	23 13	0	105 34	4.6	8	29	.276	5 0	24 7	.208	6	/	.857	1	6	7	0.3	/	0	5 2	6	2	0	27 6	1.2
42	Conference-Only	17	0	69	2.6 4.1	2 7	11 11	.182	0	0	.000	2	2 5	1.000	12	12	24	1.4	2 11	0	2	2	2	2	16	0.5
42	HAYES, Bradley Conference-Only	8	0	24	3.0	1	4	.030	0		.000	0	0	.000	2	3	24 5	0.6	5	0	0	1	0	۷ 1	2	0.9
21	WILLIAMS, Riyan	8	0	10	1.3	0	3	.000	0	0	.000	2	•	1.000	2	1	3	0.0	1	0	0	0	1	0	2	0.3
21	Conference-Only	4	0	5	1.3	0	0	.000	0	0	.000	0	0	.000	0	1	ა 1	0.4	0	0	0	0	0	0	0	0.0
12	ALLEN, David	10	0	20	2.0	0	2	.000	0	2	.000	1	3	.333	0	1	1	0.3	2	0	0	1	0	1	1	0.0
12	Conference-Only	5	0	7	1.4	0	1	.000	0	1	.000	1	2	.500	0	1	1	0.1	2	0	0	0	0	0	1	0.1
33	MOURNING, Trey	6	0	12	2.0	0	4	.000	0	3	.000	0	0	.000	1	1	2	0.2	3	0	3	1	0	0	0	0.0
55	Conference-Only	2	0	3	1.5	0	1	.000	0	1	.000	0	0	.000	0	1	1	0.5	0	0	1	0	0	0	0	0.0
	TEAM		U	J	1.5	U	1	.000	U	1	.000	U	U	.000	44	42	86	2.6	1	U	1	6	U	U	U	0.0
	Conference-Only														16	19	35	1.9	0			2				
	Total	33				799	1753	.456	201	569	.353	541	769	.704	367	785	1152	34.9	668	15	427	415	156	251	2340	70.9
	Conference-Only	18				416	937	.444	109	317	.344	302	428	.706	185	443	628	34.9	372	8	228	222	91	130	1243	69.1
	Opponents	33				698	1716	.407	220	608	.362	537	756	.710	352	704	1056	32.0	660	-	366	438	121	198	2153	65.2
	Conference-Only	18				372	928	.401	123	329	.374	295	428	.689	189	399	588	32.7	354	8	209	227	68	109	1162	64.6

No.	Name	Pos.	Ht.	Wt.	Yr.	Hometown /Previous School
22	Akoy Agau	F	6-8	235	So.	Omaha, Neb./Univ. of Louisville
5	Reggie Cameron	F	6-7	225	Jr.	Hackensack, N.J. /Hudson Catholic
1	Tre Campbell	G	6-2	170	So.	Washington, D.C./St. John's College HS
11	Isaac Copeland	F	6-9	220	So.	Raleigh, N.C./Brewster Academy (N.H.)
24	Marcus Derrickson	F	6-7	250	Fr.	Bowie, Md./Brewster Academy (N.H.)
15	Jessie Govan	C	6-10	270	Fr.	Manhasset, N.Y./Wings Academy
42	Bradley Hayes	C	7-0	275	Sr.	Jacksonville, Fla. /Sandalwood
32	Kaleb Johnson	G/F	6-6	205	Fr.	Martinsville, Va./Carlisle School
33	Trey Mourning	F	6-9	230	So.	Miami, Fla./Ransom Everglades
0	L.J. Peak	G/F	6-5	215	So.	Gaffney, S.C./Gaffney
4	D'Vauntes Smith-Rivera	G	6-3	215	Sr.	Indianapolis, Ind./Oak Hill Academy (Va.)
13	Paul White	F	6-8	230	So.	Chicago, III./Whitney Young
21	Riyan Williams	G	6-4	185	Sr.	Dunkirk, Md./Archbishop Carroll(D.C.)

## **2015-16 NEWCOMERS**

Akoy Agau, F, So., 6-8, 235 Omaha, Neb./U. of Louisville

- Transferred from Louisville and will be eligible in December.
- Saw limited action at Louisville in first semester of 2014-15

## Marcus Derrickson, F, Fr., 6-7, 250 Bowie, Md./Brewster Academy (N.H.)

- Led Brewster to a 34-1 record in 2014-15.
- Was a two-time All-Met Selection as a sophomore and junior at Paul VI HS (Va.).

## Jessie Govan, C, Fr., 6-10, 270 Manhasset, N.Y./Wings Academy

- Averaged 22.7 points, 12.7 rebounds and 3.2 blocks as a senior.
- At Madison Square Garden, he helped Wings Academy win its first New York City title.

## Kaleb Johnson, G/F, Fr., 6-6, 205 Martinsville, Va./Carlisle School

- Was a team captain as a senior when he averaged 23.3 points.
- Shot 43 percent from 3-point range in his prep career.





## HEAD COACH JOHN THOMPSON III

Hired at Georgetown: April 20, 2004

Coaching File: Head coach, Princeton (2000-04). Led team to three Ivy League titles. Assistant coach, Princeton (1995-2000). Team made postseason play each season and was ranked in the top 10 in 1997-98.

**Highlights:** 2015 NCAA (third round); 2014 NIT (second round); 2013 NCAA; 2013 BIG EAST Coach of the Year;

2012 NCAA (second round); 2011 NCAA; 2010 NCAA; 2009 NIT; 2008 NCAA (second round); 2008 BIG EAST regular-season champions; 2007 NCAA Final Four; 2007 BIG EAST Championship and regular-season champions; 2006 NCAA Sweet 16; 2005 NIT quarterfinals; While at Princeton, 2004 NCAA Tournament; 2002 NIT; 2001 NCAA.

**Collegiate File:** A forward at Princeton, he still ranks fourth on the school's all-time assist list with 347. He was a team co-captain as a senior. Played for Hall of Fame coach Pete Carril.

Education: B.S. in Politics, Princeton, 1988.

**Personal:** Native of Washington, D.C. Birthdate: 12-4-61. He and his wife Monica have three children, Morgan, John and Matthew. His father, John Thompson, Jr., coached Georgetown to a 231-123 record and the 1984 NCAA Championship over 20 seasons.

## **THOMPSON'S RECORD**

Career Record (15 years)	317-157 (.669)
Georgetown Record (11 years)	249-115 (.684)
Princeton Record (four years)	68-42 (.618)
BIG EAST Regular Season Record (11 years)	119-73 (.620)
BIG EAST Tournament Record (11 years)	14-10 (.583)
BIG EAST Overall Record (11 years)	133-83 (.616)
NCAA Record (nine appearances)	9-10 (.474)
NIT Record (four appearances)	3-4 (.429)

#### YEAR-BY-YEAR

		Overall	Conference	Conf. Tourn	. Postseason
2000-01	Princeton	16-11	11-3/1st	NA	0-1 NCAA
2001-02	Princeton	16-12	11-3/T1st	NA	0-1 NIT
2002-03	Princeton	16-11	10-4/3rd	NA	
2003-04	Princeton	20-8	13-1/1st	NA	0-1 NCAA
2004-05	Georgetown	19-13	8-8/Tie 7th	1-1	2-1 NIT
2005-06	Georgetown	23-10	10-6/Tie 4th	2-1	2-1 NCAA
2006-07	Georgetown	30-7	13-3/1st	3-0/1st	4-1 NCAA/Final 4
2007-08	Georgetown	28-6	15-3/1st	2-1/2nd	1-1 NCAA
2008-09	Georgetown	16-15	7-11/T12th	0-1	0-1 NIT
2009-10	Georgetown	23-11	10-8/T7th	3-1/2nd	0-1 NCAA
2010-11	Georgetown	21-11	10-8/8th	0-1	0-1 NCAA
2011-12	Georgetown	24-9	12-6/T4th	1-1	1-1 NCAA
2012-13	Georgetown	25-7	14-4/T1st	1-1	0-1 NCAA
2013-14	Georgetown	18-15	8-10/7th	0-1	1-1 NIT
2014-15	Georgetown	22-11	12-6/T2nd	1-1	1-1 NCAA

## **REGULAR SEASON GAMES**

Home Record: 215-82

Best Home Record: 9-0 in 1995-96 and 2007-08

Worst Home Record: 3-6 in 1998-99, 3-5 in 2002-03 and 2003-04

Most Consecutive Home Wins: 16 over 1987-88/88-89/89-90 seasons

Most Consecutive Home Losses: 3 in 1998-99, 2008-09 & 2013-14

Road Record: 143-154

Best Road Record: 8-0 in 1983-84

Worst Road Record: 1-8 in 1997-98, 1-7 in 2004-05 Most Consecutive Road Wins: 11 over 1983-84/84-85 seasons Most Consecutive Road Losses: 6 in 1992-93 and 1997-98 Longest Winning Streak: 10 games over 1983-84/84-85 seasons Longest Winning Streak (single season): 9 games in 1983-84 Longest Losing Streak: 5 games in 1992-93, 2002-03, 2004-05

## **BIG EAST REGULAR SEASON RESULTS**

Year	Won-Lost	Home	Away	Finish	Championship Seed
1979-80	5-1	2-1	3-0	1st (3 tied)	#3
1980-81	9-5	6-1	3-4	2nd	#2
1981-82	10-4	6-1	4-3	2nd	#2
1982-83	11-5	7-1	4-4	4th	#4
1983-84	14-2	6-2	8-0	1st	#1
1984-85	14-2	7-1	7-1	2nd	#2
1985-86	11-5	7-1	4-4	3rd	#3
1986-87	12-4	7-1	5-3	1st (3 tied)	#1
1987-88	9-7	7-1	2-6	3rd (tie)	#3
1988-89	13-3	8-0	5-3	1st	#1
1989-90	11-5	6-2	5-3	3rd	#3
1990-91	8-8	6-2	2-6	6th	#6
1991-92	12-6	6-3	6-3	1st (tie)	#2
1992-93	8-10	6-3	2-7	8th	#8
1993-94	10-8	7-2	3-6	4th (tie)	#6
1994-95	11-7	7-2	4-5	4th	#4
1995-96	13-5	9-0	4-5	1st, BE 7	#2
1996-97	11-7	6-3	5-4	1st, BE 7	#2
1997-98	6-12	5-4	1-8	5th (tie), BE 7	#13
1998-99	6-12	3-6	3-6	10th	#10
1999-00	6-10	4-4	2-6	8th (tie)	#9
2000-01	10-6	5-3	5-3	2nd (tie), West	#2 West
2001-02	9-7	4-4	5-3	3rd (tie), West	#3 West
2002-03	6-10	3-5	3-5	5th, West	#5 West
2003-04	4-12	3-5	1-7	12th (tie)	#12
2004-05	8-8	5-3	3-5	7th (tie)	#7
2005-06	10-6	7-1	3-5	5th (tie)	#5
2006-07	13-3	7-1	6-2	1st	#1
2007-08	15-3	9-0	6-3	1st	#1
2008-09	7-11	4-5	3-6	11th (tie)	#12
2009-10	10-8	6-3	4-5	7th (tie)	#8
2010-11	10-8	5-4	5-4	8th	#8
2011-12	12-6	8-1	4-5	4th (tie)	#5
2012-13	14-4	8-1	6-3	1st (tie)	#1
2013-14	8-10	6-3	2-7	7th	#7
2014-15	12-6	7-2	5-4	2nd (tie)	#2

# **2014-15 RESULTS (22-11, 12-6 BIG EAST)** (HOME: 13-3/AWAY: 5-4/NEUTRAL: 4-4)

NOVEMD	rn.			Attendance	High Scorer/Rebounder
NOVEMB	EK	Ot F (N V )	W 00 C0	7.054	DI-02/III: 10
15		St. Francis (N.Y.)	W, 83-62	7,854	Peak 23/Hopkins 10
18		Texas A&M-Corpus Christi	W, 78-62	4,887	Smith 20/Smith 12
22		Robert Morris	W, 80-66	8,017	Smith 22/Smith 11
Battle4A			M CC CE -t	2.240	Consider Division 17/Time with C
26	VS.	Florida	W, 66-65 ot	3,240	Smith-Rivera 17/Two with 6
27	VS.	Wisconsin	L, 68-65	3,204	Smith-Rivera 29/Two with 5
28	VS.	Butler	L, 64-58	1,542	Copeland 16/Smith 9
DECEMB	ER				
7		Towson	W, 78-46	8,756	Smith-Rivera 16/Smith 7
10		Kansas	L, 75-70	14,164	Smith 20/Smith-Rivera 10
13		Radford	W, 76-29	6,843	Bowen 16/Smith 6
20		Charlotte	W, 81-78	7,858	Peak 18/Trawick 10
27	VS.	Indiana <sup>MSG</sup>	W, 91-87 ot	8,651	Smith-Rivera 29/Trawick 7
31	at	XAVIER	L, 70-53	9,558	Smith-Rivera 18/Two with 5
JANUARY					
3		CREIGHTON	W, 76-61	11,164	Smith 16/Three with 4
6		MARQUETTE	W, 65-59	8,762	Smith-Rivera 12/Smith 10
10	at	PROVIDENCE	L, 60-57 ot	10,786	Two with 15/Smith 12
13	at	DE PAUL	W, 78-72	6,263\$	mith-Rivera 25/Smith-Rivera 8
17		BUTLER	W, 61-59	14,281	Smith-Rivera 14/Hopkins 8
19		VILLANOVA	W, 78-58	13,872	Two with 17/Smith 8
24	at	MARQUETTE	W, 95-85 ot	15,713	Smith-Rivera 19/Smith 15
27		XAVIER	L, 66-53	8,576	Smith-Rivera 13/Trawick 6
31	at	CREIGHTON	W, 67-40	17,499	Smith-Rivera 24/Two with 8
FEDDUAL	nv.				
FEBRUAF 4	KY.	DDOVIDENCE	1 74 71	7 001	Smith Divora 24/Canaland 7
7	o.t	PROVIDENCE VILLANOVA WF	L, 74-71	7,981 20,587	Smith-Rivera 24/Copeland 7
•	at		L, 69-53		Peak 15/Hopkins 7
10	at	SETON HALL	W, 86-67	8,357	Smith-Rivera 23/Copeland 8 Five with 12/Smith-Rivera 10
17 21		ST. JOHN'S	W, 79-57	8,685	
	-1	DE PAUL	W, 68-63	7,984	Smith-Rivera 19/Smith 11
28	at	ST. JOHN'S MSG	L, 81-70	13,615	Smith-Rivera 29/Hopkins 14
MARCH					
3	at	BUTLER	W,60-54	9 100 9	mith-Rivera 16/Smith-Rivera 7
7	αι	SETON HALL	W, 73-67	14,392	Trawick 19/Bowen 7
12	VS.	CREIGHTON BET	W, 75-67 W, 60-55	13,245	Smith-Rivera 25/Three with 5
13	VS.	XAVIER (BET)	L, 65-63	15,194	Trawick 19/Copeland 7
19	VS.	Eastern Washington (NCAA)	W, 84-74	14,279	Smith-Rivera 25/Hopkins 9
21	VS.	Utah (NCAA)	L, 75-64	17,370	Peak 18/Smith 6
71	vs.	otan (NOAA)	L, / J-04	17,570	i can 10/3iiillii 0

<sup>&</sup>lt;sup>MSG</sup> Madison Square Garden

(BET) BIG EAST Tournament

## **BIG EAST CHAMPIONSHIP RESULTS (1980-2015)**

VS.	Won	Lost	VS.	Won	Lost	VS.	Won	Lost
Boston College	3	2	Pittsburgh	4	1	USF	1	0
Cincinnati	1	1	Providence	7	1	Villanova	5	0
Connecticut	2	6	Rutgers	0	1	Virginia Tech	0	0
DePaul	0	1	St. John's	5	1	West Virginia	2	1
Marquette	2	0	Seton Hall	4	4	Xavier	0	1
Miami	6	2	Syracuse	7	7	Total	51	28
Notre Dame	2	0				1		

CAREER LEADERS	
Points	Total-Avg.
Eric Floyd, 1978-82	2304-17.7
Patrick Ewing, 1981-85	2184-15.3
Reggie Williams, 1983-87	2117-15.3
Alonzo Mourning, 1988-92	2001-16.7
Othella Harrington, 1992-96	1839-13.9
David Wingate, 1982-86	1781-12.8
Austin Freeman, 2007-11	1761-13.6
Mike Sweetney, 2000-03	1750-18.2
Kevin Braswell, 1998-02	1735-13.5
Derrick Jackson, 1974-78	1673-15.3
Rebounds	Total-Avg.
Patrick Ewing, 1981-85	1316-9.2
Merlin Wilson, 1972-76	1230-11.4
Alonzo Mourning, 1988-92	1032-8.6
Othella Harrington, 1992-96	983-7.4
Mike Sweetney, 2000-03	887-9.2
Reggie Williams, 1983-87	886-6.4
Mike Laughna, 1969-72	833-10.8
Dikembe Mutombo, 1988-91	823-8.6
Roy Hibbert, 2004-08	808-5.9
Bill Martin, 1981-85	740-5.2
Assists	Total
Kevin Braswell, 1998-02	695
Joey Brown, 1990-94	677
Michael Jackson, 1982-86	671
John Duren, 1976-80	583
Dwayne Bryant, 1986-90	527
Chris Wright, 2007-11	442
Jim Brown, 1963-66	408
Fred Brown, 1980-84	390
Jonathan Wallace, 2004-08	378
David Wingate, 1982-86	364
Steals	Total
Kevin Braswell, 1998-02	349
Eric Floyd, 1978-82	253
Joey Brown, 1990-94	236
Allen Iverson, 1994-96	213
David Wingate, 1982-86	209
Reggie Williams, 1983-87	206
Fred Brown, 1980-84	199
Gene Smith, 1980-84	191
Dwayne Bryant, 1986-90	187
John Duren, 1976-80	184
Blocked Shots	Total
Patrick Ewing, 1981-85	493
Alonzo Mourning, 1988-92	453
Dikembe Mutombo, 1988-91	354
Roy Hibbert, 2004-08	259
Ruben Boumtje Boumtje, 1997-01	255
Othella Harrington, 1992-96	201
Mike Sweetney, 2000-03	180
Jahidi White, 1994-98	152
Jameel Watkins, 1996-00	150

WF Wells Fargo Center

## Marquette





## **QUICK FACTS**

Location: Milwaukee, WI Enrollment: 12.000 Founded: 1881 Nickname: Golden Eagles

Colors: Blue and Gold

Home Court: BMO Harris Bradley Center (18,600)

## **COACHING STAFF**

#### **Head Coach**

Steve Wojciechowski (Duke '98) Office Phone: (414) 288-7130

## **Assistant Coaches**

Chris Carrawell (Duke '00) Brett Nelson (Florida '04) Mark Phelps (Old Dominion '96)

#### **ADMINISTRATION**

#### President

Dr. Michael R. Lovell

### Vice President/Director of Athletics

Bill Scholl

Athletics Phone: (414) 288-5885

#### Associate AD/Media Relations

Scott Kuykendall

Office Phone: (414) 288-4794 Cell Phone: (414) 807-3490

Email: scott.kuykendall@marquette.edu



20	15-16 SCHEDULE
NOV	EMBER
13	Belmont (FSN)9:00
16	IUPUI (FS1)9:00
Gav	itt Tipoff Games
19	lowa (FS1)
Lege	ends Classic
23	LSU <sup>BC</sup> (ESPN2)
24	Ariz. State/NC State (ESPN2/U)8:00
29	Jackson State (FS1)1:30
DEC	EMBER
2	Grambling State (FS2)8:00
5	Maine (FSN)
8	San Jose State (FS2) 8:00
12	at Wisconsin (ESPN2)1:30
21	Chicago State (FS1)
27	Presbyterian (FS1)2:00
30	SETON HALL (FS1)
JANI	UARY
2	AT GEORGETOWN (FS1)
5	PROVIDENCE (FS1)
9	ST. JOHN'S (FSN)
13	AT VILLANOVA (FS1) 8:30
16	XAVIER (FS1)2:00
20	DEPAUL (FS1)8:00
23	AT ST. JOHN'S MSG (CBSSN)8:00
27	STETSON (FS1)9:00
30	BUTLER (FS1)Noon
FEB	RUARY
3	AT SETON HALL (FS1) 8:30
6	AT XAVIER (FS1)Noon
10	PROVIDENCE (CBSSN)
13	CREIGHTON (FSN)
20	AT DEPAUL (FSN)2:00
24	AT CREIGHTON (CBSSN)8:00
27	VILLANOVA (FOX)2:00
MAR	RCH
1	GEORGETOWN (FS1)9:00
5	AT BUTLER (FOX/FSN)
MCC 8.4	1' 0 0 1 PCD 1 0 1

MSG Madison Square Garden; BC Barclays Center

All times are Eastern

#### **GOLDEN EAGLES PREVIEW**

#### The Big Picture

Marquette's second season under coach Steve Wojciechowski will be filled with optimism as the Golden Eagles welcome a very highly regarded recruiting class to go along with a pair of returning starters and some experienced reserves. Guard Duane Wilson and center Luke Fischer established themselves as solid starters in their first seasons at MU. The Golden Eagles want to return to the postseason for the first time since their Elite Eight run in 2012-13.

#### Who's Back:

Guard Duane Wilson made the BIG EAST All-Rookie Team after averaging 11.9 points which led all freshmen in the league. He ranked first in the BIG EAST in assist/turnover radio at 2.92. Center Luke Fischer averaged 11.0 points, 4.8 rebounds and 2.2 blocks after becoming eligible after the first semester. He was fifth in the BIG EAST in field goal shooting, making 60.9 percent was fourth in blocked shots. Junior guard Jajuan Johnson returns after averaging 7.9 points mostly on the wing. Another perimeter performer, Sandy Cohen III, averaged 3.8 points as a freshman.

#### Who's Gone:

Three starters were lost. Guard Matt Carlino averaged a team-leading 15.0 points and shot 41.9 percent 3-point range as a one-year graduate transfer. His scoring average ranked seventh in the BIG EAST and he led the league with 83 3-point baskets. Derrick Wilson averaged 5.6 points, 4.7 assists and 3.9 rebounds as a reliable point guard. Forward Juan Anderson averaged 8.3 points and 5.7 rebounds. Reserve forward Steve Taylor, Jr. averaged 5.9 points and 5.0 boards.

#### Storylines:

Some members of the heralded recruiting class figure to grab starting positions. Forward Henry Ellenson is the most highly touted newcomer and will play power forward. The point guard position could be a battle between freshmen Haanif Cheatham and Traci Carter. Wilson will play the other guard spot, though he can also slide to the point. Wilson and Fischer give the Golden Eagles a solid base. How effectively the newcomers can mesh with the returnees may decide how far Marquette moves up in the standings.

2014-15 STATISTICS						TOTAL					3-PTS REBOU							INDS								
##	Player	GP	GS	Min	Avg	FG	FGA	Pct	3FG	FGA	Pct	FT	FTA	Pct	Off	Def	Tot	Avg	PF	F0	Α	T0	Blk	Stl	Pts	Avg
13	CARLINO, Matt	28	27	924	33.0	129	320	.403	83	198	.419	78	95	.821	16	88	104	3.7	55	1	88	64	2	40	419	15.0
	Conference-Only	14	13	478	34.1	77	190	.405	48	120	.400	39	47	.830	12	44	56	4.0	27	0	37	38	0	26	241	17.2
01	WILSON, Duane	32	29	899	28.1	121	307	.394	49	138	.355	89	125	.712	13	64	77	2.4	79	0	68	59	8	38	380	11.9
	Conference-Only	18	18	521	28.9	72	190	.379	33	90	.367	44	67	.657	7	39	46	2.6	45	0	38	37	3	18	221	12.3
40	FISCHER, Luke	24	19	704	29.3	106	174	.609	0	1	.000	53	91	.582	39	76	115	4.8	81	3	22	43	53	13	265	11.0
	Conference-Only	18	17	523	29.1	70	130	.538	0	1	.000	39	68	.574	28	48	76	4.2	62	3	13	36	37	13	179	9.9
10	ANDERSON, Juan	31	27	883	28.5	97	198	.490	16	46	.348	47	85	.553	68	110	178	5.7	77	3	54	64	12	35	257	8.3
	Conference-Only	17	13	465	27.4	42	98	.429	8	29	.276	21	33	.636	37	52	89	5.2	39	2	19	31	7	15	113	6.6
23	JOHNSON, Jajuan	31	9	673	21.7	84	225	.373	16	73	.219	41	55	.745	15	66	81	2.6	34	0	55	49	11	34	225	7.3
	Conference-Only	17	5	379	22.3	38	125	.304	7	38	.184	25	33	.758	13	41	54	3.2	18	0	30	25	5	13	108	6.4
30	BURTON, Deonte	8	0	129	16.1	17	36	.472	4	10	.400	13	17	.765	5	6	11	1.4	16	0	2	11	3	10	51	6.4
	Conference-Only	0	0	0	0.0	0	0	.000	0	0	.000	0	0	.000	0	0	0	0.0	0	0	0	0	0	0	0	0.0
25	TAYLOR JR., Steve	32	14	707	22.1	80	166	.482	8	31	.258	20	40	.500	62	99	161	5.0	46	0	14	29	5	17	188	5.9
	Conference-Only	18	2	343	19.1	40	81	.494	3	17	.176	7	14	.500	33	55	88	4.9	26	0	4	15	3	9	90	5.0
12	WILSON, Derrick	32	28	1053	32.9	68	165	.412	9	39	.231	34	72	.472	29	97	126	3.9	65	1	150	51	10	38	179	5.6
	Conference-Only	18	18	623	34.6	35	89	.393	6	24	.250	13	32	.406	18	65	83	4.6	50	1	90	29	7	22	89	4.9
05	COHEN III, Sandy	31	7	465	15.0	39	105	.371	22	66	.333	17	28	.607	5	44	49	1.6	48	2	26	22	7	16	117	3.8
	Conference-Only	17	4	315	18.5	24	70	.343	12	42	.286	8	14	.571	2	28	30	1.8	29	1	16	16	5	10	68	4.0
42	MACHE, Michael	4	0	6	1.5	1	2	.500	0	0	.000	0	0	.000	2	0	2	0.5	0	0	0	0	0	0	2	0.5
	Conference-Only	2	0	2	1.0	0	0	.000	0	0	.000	0	0	.000	1	0	1	0.5	0	0	0	0	0	0	0	0.0
54	MACHE, Matthew	3	0	3	1.0	0	0	.000	0	0	.000	0	0	.000	0	0	0	0.0	0	0	0	0	0	0	0	0.0
	Conference-Only	1	0	1	1.0	0	0	.000	0	0	.000	0	0	.000	0	0	0	0.0	0	0	0	0	0	0	0	0.0
02	DAWSON, John	1	0	4	4.0	0	1	.000	0	0	.000	0	0	.000	0	0	0	0.0	0	0	0	0	0	0	0	0.0
	Conference-Only	0	0	0	0.0	0	0	.000	0	0	.000	0	0	.000	0	0	0	0.0	0	0	0	0	0	0	0	0.0
	TEAM														52	44	96	3.0	4			10				
	Conference-Only														30	24	54	3.0	3			8				
	Total	32				742	1699	.437	207	602	.344	392			306	694	1000	•	505		479	402	111	241	2083	65.1
	Conference-Only	18				398	973	.409	117	361	.324	196	308	.636	181	396	577	32.1	299	7	247	235	67		1109	61.6
	Opponents	32				762	1787	.426	234	650	.360	387	542	.714	398	749	1147	35.8	577	-	478	438	124		2145	67.0
	Conference-Only	18				426	1025	.416	134	362	.370	244	341	.716	243	441	684	38.0	300	4	286	231	79	117	1230	68.3

No.	Name	Pos.	Ht.	Wt.	Yr.	Hometown /Previous School)
2	Sacar Anim	G/F	6-5	205	Fr.	Minneapolis, Minn./DeLaSalle
21	Traci Carter	G	6-0	175	Fr.	Philadelphia, Pa./Life Center Academy
25	Hannif Cheatham	G	6-5	180	Fr.	Fort Lauderdale, Fla./Pembroke Pines
5	Sandy Cohen III	F	6-6	205	So.	Seymour, Wis./Seymour
13	Henry Ellenson	F	6-10	240	Fr.	Rice Lake, Wis./Rice Lake
22	Wally Ellenson	G	6-6	200	Jr.	Rice Lake, Wis./Rice Lake
40	Luke Fischer	С	6-11	245	Jr.	Germantown, Wis./Indiana U.
41	Christian Haffner	G	6-1	155	Fr.	Gresham, Wis./Gresham
12	Matt Heidt	С	6-10	255	Fr.	Neenah, Wis./Neenah
23	JaJuan Johnson	G	6-5	205	Jr.	Memphis, Tenn./Southwind
42	Michael Mache	F	6-5	200	Sr.	Glen Ellyn, III./Glenbard West
52	Cam Marotta	G	6-0	160	Fr.	Mequon, Wis./Homestead
1	Duane Wilson	G	6-2	185	So.	Milwaukee, Wis./Dominican HS

## **2015-16 NEWCOMERS**

Sacar Anim, G/F, Fr., 6-5, 205 Minneapolis, Minn./DeLaSalle

• Named AP Player of the Year in Minnesota as a senior.

## Traci Carter, G, Fr., 6-0, 175 Philadelphia, Pa./Life Center Academy (N.J.)

 Averaged 16.0 points and 7.0 as a senior while playing for coach Pervis Ellison.

## Haanif Cheatham, G, Fr., 6-5, 180 Fort Lauderdale, Fla./Pembroke Pines

• A consensus top 100 recruit, he played five seasons at varsity level in high school.

## Henry Ellenson, F, Fr., 6-10, 230 Rice Lake. Wis./Rice Lake

• Was named a Parade and McDonald's All-American as a senior.

## Wally Ellenson, F, Jr., 6-6, 210 Rice Lake, Wis./U. of Minnesota

• A transfer from Minnesota, he is also an All-American in the high jump.

## Matt Heldt, C, Fr., 6-10, 240 Neenah, Wis./Neenah

 Was a first team all-state selection and league MVP as a senior.





## HEAD COACH STEVE WOJCIECHOWSKI

Hired at Marquette: April 1, 2014

**Coaching File:** Assistant/Associate head coach, Duke (1999-2014).

Highlights: During his coaching tenure at Duke, the Blue Devils won two NCAA national championships (2010, 2001) and compiled a 441-92 record. Duke played in the NCAA Tournament every season. Served as court coach and scout for the USA Basketball Men's Senior National Team (2006-12), including the gold medal teams in the 2008 Beijing Olympics and the 2012 London Olympics.

**Collegiate File:** At Duke, he was named the top defensive player in the country as a senior. Was a two-time AII-ACC selection and honorable mention Associated Press AII-America.

Education: B.S. Duke, 1998. Major: Sociology.

**Personal:** Native of Severna Park, Md.; Birthdate: 8-11-76. Steve and his wife Lindsay have two sons, Jack and Charlie.

#### **WOJCIECHOWSKI'S RECORD**

Career Record (1 year)	
BIG EAST Regular Season Record (1 year)	1-1 (.500)
NCAA Record	

## YEAR-BY-YEAR

	Overall	Conference	Conf. Tourn.	Postseason
2014-15	13-19	4-14	1-1	

## **REGULAR SEASON GAMES**

Home Record: 66-22

Best Home Record: 9-0 in 2011-12 and 2012-13

**Worst Home Record:** 3-6 in 2014-15

Most Consecutive Home Wins: 21 in 2011-12 through 2012-13

Most Consecutive Home Losses: 6 in 2014-15

Road Record: 38-50

Best Road Record: 5-4 in 2008-09, 2009-10, 2011-12, 2012-13

Worst Road Record: 1-8 in 2014-15 Most Consecutive Road Wins: 5 in 2009-10

Most Consecutive Road Losses: 7, 2 in 2013-14 and 5 in 2014-15

**Longest Winning Streak:** 9 games in 2008-09 **Longest Losing Streak:** 6 twice in 2014-15

## **BIG EAST REGULAR SEASON RESULTS**

Year	Won-Lost	Home	Away	Finish	Championship Seed
2005-06	10-6	7-1	3-5	T-4th	#4
2006-07	10-6	6-2	4-4	T-5th	#6
2007-08	11-7	7-2	4-5	T-5th	#6
2008-09	12-6	7-2	5-4	5th	#5
2009-10	11-7	6-3	5-4	T-5th	#5
2010-11	9-9	6-3	3-6	T-9th	#11
2011-12	14-4	9-0	5-4	2nd	#2
2012-13	14-4	9-0	5-4	T-1st	#3
2013-14	9-9	6-3	3-6	6th	#6
2014-15	4-14	3-6	1-8	T9th	#9

## **BIG EAST CHAMPIONSHIP RESULTS (1980-2015)**

VS.	Won	Lost
Cincinnati	0	0
Connecticut	0	0
DePaul	0	0
Georgetown	0	2
Louisville	0	2
Notre Dame	1	1
Pittsburgh	0	2
Providence	1	0
Rutgers	0	0
St. John's	3	0
Seton Hall	2	0
USF	0	0
Syracuse	0	0
Villanova	1	2
West Virginia	1	0
Xavier	0	1
Total	9	10

# **2014-15 RESULTS (22-12, 11-7 BIG EAST)** (HOME: 13-4/AWAY: 5-6/NEUTRAL: 4-2)

				Attendance	High Scorer/Rebounder
NOVEMB	BER				
15		Albany	W, 64-60	9,599	Harris 23/Henton 11
Hall of F	ame 1				
17		Binghamton	W, 66-45	4,033	Henton 12/Desrosiers 10
20		Navy	W, 88-51	6,051	Henton 22/Dunn 7
22	VS.	Florida State MS	W, 80-54	7,815	Henton 24/Henton 10
23	VS.	Notre Dame MS	W, 75-74	6,513	Henton 38/Desrosiers 6
28		Yale	W, 72-66	8,045	Henton 29/Harris 7
30	at	Kentucky	L, 58-38	23,601	Two with 10/Two with 6
DECEME	BER				
5	at	Boston College	L, 69-60	6,155	Dunn 24/Desrosiers 6
8		Brown	L, 77-67	4,124	Two with 16/Henton 8
10		Rhode Island	W, 68-60	12,246	Dunn 22/Dunn 9
13		Stony Brook	W, 79-61	5,132	Henton 19/Dunn 7
20		Massachusetts	W, 85-65	7,975	Henton 27/Desrosiers 9
22	VS.	Miami, Fla. BC	W, 76-62	6,519	Henton 25/Desrosiers 7
31		CREIGHTON	W, 65-53	8,961	Henton 35/Henton 8
JANUAR	v				
JANUAR 3	ı at	MARQUETTE	L, 75-66	15,134	Henton 28/Four with 5
6	at	BUTLER	W, 66-62	5,755	Dunn 25/Chukwu 9
10	αι	GEORGETOWN	W, 60-57 ot	10,786	Henton 19/Desrosiers 10
14		ST. JOHN'S	L, 83-70	8,176	Henton 22/Bentil 10
17	at	CREIGHTON	W, 74-65	17,640	Dunn 21/Two with 8
22	ut	XAVIER	W, 69-66 ot	8,250	Henton 24/Two with 10
29		DE PAUL	W, 83-72	3,569	Dunn 27/Dunn 13
31	at	ST. JOHN'S MSG	L, 75-66	8,973	Dunn 23/Henton 12
FFDDUA	DV				
FEBRUA 4		CEODCETOWN	W 74 71	7 001	Two with 16/Bentil 11
7	at at	GEORGETOWN XAVIER	W, 74-71	7,981 10,250	Henton 24/Henton 9
11	at	VILLANOVA	L, 78-69	10,230	Henton 23/Dunn 6
14		SETON HALL	L, 74-68 W, 69-62	12,410	Henton 22/Henton 9
18	at	DE PAUL	w, 69-62 W, 84-57	5,923	Henton 22/Henton 11
24	at at	VILLANOVA	v, 84-57 L, 89-61	6,500	Harris 18/Dunn 5
24	at	VILLANOVA	L, 0J-01	0,300	mains 10/Duini 5
MARCH					
1		MARQUETTE	W, 77-66	12,568	Henton 25/Henton 15
4	at	SETON HALL	W, 67-51	7,162	Two with 21/Bentil 10
7		BUTLER	L, 68-64	12,400	Dunn 23/Henton 7
12	VS.	ST. JOHN'S (BET)	W, 74-57	15,197	Henton 20/Bentil 13
13	VS.	VILLANOVA (BET)	L, 63-61	15,194	Dunn 22/Bentil 10
20	VS.	Dayton (NCAA)	L, 66-53	17,584	Henton 18/Henton 11

<sup>™</sup> Mohegan Sun, Uncasville, Conn.

CAREER LEADERS	
Points Jerel McNeal, 2005-09 Lazar Hayward, 2006-10 George Thompson, 1966-69 Dominic James, 2005-09 Butch Lee, 1974-78 Travis Diener, 2001-05 Brian Wardle, 1997-01 Tony Smith, 1986-90 Wesley Matthews, 2005-09 Bo Ellis, 1973-77	Total-Avg. 1985-15.3 1859-13.5 1773-20.4 1749-13.6 1735-15.1 1691-14.1 1690-14.4 1688-14.8 1673-13.2 1663-14.0
Rebounds Don Kojis, 1958-61 Bo Ellis, 1973-77 Terry Rand, 1953-56 Walt Mangham, 1957-60 Lazar Hayward, 2006-10 Tom Flynn, 1963-66 Paul Carbins, 1963-67 Trevor Powell, 1987-91 John Glaser, 1955-58 Damon Key, 1990-94	Total-Avg. 1222-15.1 1085-9.1 978-12.7 938-12.3 910-6.6 771-9.9 768-9.7 765-6.8 753-10.6 739-6.39
Assists Tony Miller, 1992-95 Dominic James, 2005-09 Travis Diener, 2001-05 Aaron Hutchins, 1995-98 Lloyd Walton, 1974-76 Tony Smith, 1987-90 Jerel McNeal, 2005-09 Junior Cadougan, 2009-13 Cordell Henry, 1999-02 Glenn Rivers, 1981-83	Total 956 632 617 550 480 469 455 435 430
Steals Jerel McNeal, 2005-09 Michael Wilson, 1979-82 Mandy Johnson, 1982-85 Dominic James, 2005-09 Glenn Rivers, 1981-83 Tony Smith, 1987-90 Michael Sims, 1985-88 Tony Miller, 1992-95 Aaron Hutchins, 1995-98 Travis Diener, 2001-05 Lazar Hayward, 2006-10 Kerry Trotter, 1983-86	Total 287 272 253 238 203 190 188 185 165 158 158
Blocked Shots Jim McIlavine, 1991-94 Amal McCaskill 1992, 94-96 Faisal Abraham, 1994-97 Chris Otule, 2008-12 Michael Wilson, 1979-82 Scott Merritt, 2000-04 Walter Downing, 1985-86	Total 399 175 172 145 119 113 103

BC Barclays Center

MSG Madison Square Garden (BET) BIG EAST Tournament

## Providence





## **QUICK FACTS**

Location: Providence, RI Enrollment: 3,866 Founded: 1917 Nickname: Friars

Colors: Black, White and Silver

Home Court: Dunkin' Donuts Center (12,993)

### **COACHING STAFF**

#### **Head Coach**

Ed Cooley (Stonehill '94) Office Phone: (401) 865-2266

#### Associate Head Coach

Andre LaFleur (Northeastern, 1987)

#### **Assistant Coaches**

Jeff Battle (Marshall '85) Brian Blanev (Roanoke '94)

## ADMINISTRATION

#### President

Rev. Brian J. Shanley, O.P.

#### **Director of Athletics**

Robert Driscoll, Jr.

Athletics Phone: (401) 865-2265

#### **Associate AD/Communications**

**Arthur Parks** 

Office Phone: (401) 865-2759 Cell Phone: (401) 378-7334 Email: aparks@providence.edu



#### NOVEMBER Brown (FSN)......7:00 NJIT (FS1) .......6:30 Wooden Legacy 26 vs. Arizona/Santa Clara (ESPN2)......11:30 27 29 TBD ...... TBD DECEMBER Hartford-FSN......7:00at Rhode Island – ESPNU .......7:00 Boston College – FS1 ...... 7:00 Bryant - FS1.....Noon 12 19 Rider – FSN......8:00 at Massachusetts - CBSSN .......7:00 31 **JANUARY** 2 12 16 19 BUTLER (FS1)......6:30 AT VILLANOVA WF (FOX)......Noon 26 XAVIER (FS1)......8:30 30 AT GEORGETOWN (FS1) ......8:00 **FEBRUARY**

VILLANOVA (FS1)......2:30

GEORGETOWN (FOX)......Noon

DEPAUL (CBSSN)......4:00

2015-16 SCHEDULE

## **FRIARS PREVIEW**

## The Big Picture

Coach Ed Cooley guided his Friar team to its second straight NCAA berth last vear, the first time PC has been in consecutive NCAA Tournaments since 1989-90. The Friars finished 22-12 and 11-7 in the BIG EAST. While the Friars lost a few key components of last year's success, the optimism for this season starts with guard Kris Dunn who shared BIG EAST Player of the Year honors with Villanova's Ryan Arcidiacono and BIG EAST Defensive Player of the Year honors with St. John's Sir'Dominic Pointer. As Cooley assembles his cast around Dunn he has a few sophomore options who showed some promise as rookies and some talented newcomers.

## Who's Back:

Dunn figures to be one of the top players in the BIG EAST, if not the country. He is the first guard in the history of the BIG EAST to earn Player of the Year and Defensive Player of the Year recognition in the same season. Last year, he averaged 15.6 points, 5.5 rebounds, a league-leading 7.5 assists and 2.7 steals. His assist and steal averages led the BIG EAST. Dunn was third nationally in assists and fifth in steals. Forward Ben Bentil is back after starting 23 games as a freshman. He averaged 6.4 points and 4.9 rebounds. Guard Jalen Lindsey averaged 3.8 points while making 13 starts in his rookie season. Guard Kyron Cartwright averaged 18.8 minutes and 3.5 points. Junior forward Junior Lomomba, a defensive specialist, also made 13 starts and averaged 1.7 points.

## Who's Gone

Forward LaDontae Henton, the team's top scorer and an AII-BIG EAST First Team selection, averaged a league-leading 19.7 points and 6.5 rebounds. He was first in the BIG EAST in playing time, averaging 37.0 minutes per game. Center Carson Desrosiers averaged 6.7 points, 4.4 rebounds and 2.5 blocks. His blocked shot average ranked second in the league. Forward Tyler Harris was an effective scorer in a sixth man role, averaging 9.9 points.

10

13

17

27

MARCH

## Storylines:

MsG Madison Square Garden; WF Wells Fargo Center

Dunn is a do-it-all type of player. Last year, he became the 14th player in BIG EAST history to record a tripledouble in a league game. Cooley's team will be young with no seniors on the roster. Bentil is a promising frontcourt performer. Six-eight Rodney Bullock, who missed all of last season with a knee injury, will have a chance to fit his way into the frontcourt rotation. In the backcourt, Lindsey, Cartwright and Lomomba should see their minutes increase. Four freshmen should get ample opportunity to contribute: forward Quadree Smith and guards Drew Edwards, Ryan Fazekas and Ricky Council II.

20	14-15 STATIST	'IC	5				TOTAL			3-PTS					RE	BOUN	IDS									
##	Player	GP	GS	Min	Avg	FG	FGA	Pct	3FG	FGA	Pct	FT	FTA	Pct	Off	Def	Tot	Avg	PF	F0	Α	T0	Blk	Stl	Pts	Avg
23	HENTON, LaDontae	34	34	1257	37.0	230	516	.446	64	189	.339	145	191	.759	60	162	222	6.5	76	1	29	68	16	46	669	19.7
	Conference-Only	18	18	692	38.4	116	266	.436	36	106	.340	94		.770	36	89	125	6.9	42	0	11	37	12	19	362	20.1
03	DUNN, Kris	33	33	1123	34.0	185	390	.474	27	77	.351	118	172	.686	28	152	180	5.5	101	1	247	138	10	90	515	15.6
	Conference-Only	18	18	656	36.4	108	227	.476	18	50	.360	72		.679	15	91	106	5.9	55	0	139	75	6	50	306	17.0
25	HARRIS, Tyler	34	12	908	26.7	118	280	.421	22	77	.286	80		.734	43	94	137	4.0	81	1	34	38	7	30	338	9.9
	Conference-Only	18	0	435	24.2	59	141	.418	13	43	.302	32	42	.762	21	38	59	3.3	44	0	12	21	5	14	163	9.1
33	DESROSIERS, Carson	32	31	804	25.1	75	167	.449	6	15	.400	58	80	.725	49	91	140	4.4	94	2	27	29	79	11	214	6.7
	Conference-Only	16	15	390	24.4	40	88	.455	0	5	.000	23	32	.719	21	39	60	3.8	49	1	14	11	38	2	103	6.4
00	BENTIL, Ben	34	23	730	21.5	75	172	.436	9	30	.300	57	82	.695	79	87	166	4.9	89	2	21	40	12	9	216	6.4
	Conference-Only	18	18	399	22.2	40	88	.455	2	14	.143	44	55	.800	41	48	89	4.9	48	2	15	20	7	5	126	7.0
21	LINDSEY, Jalen	33	13	590	17.9	43	119	.361	31	94	.330	10	18	.556	17	34	51	1.5	39	0	6	8	3	14	127	3.8
	Conference-Only	18	7	287	15.9	18	60	.300	9	45	.200	5	12	.417	13	19	32	1.8	23	0	1	5	1	8	50	2.8
24	CARTWRIGHT, Kyron	34	8	639	18.8	46	121	.380	4	33	.121	23	31	.742	7	46	53	1.6	41	0	89	41	2	22	119	3.5
	Conference-Only	18	0	282	15.7	24	56	.429	1	8	.125	12	18	.667	3	19	22	1.2	21	0	34	14	0	6	61	3.4
13	CHUKWU, Paschal	34	3	335	9.9	33	50	.660	0	0	.000	24	40	.600	33	50	83	2.4	63	2	5	19	23	9	90	2.6
	Conference-Only	18	3	210	11.7	18	23	.783	0	0	.000	12	22	.545	21	31	52	2.9	37	2	3	12	16	5	48	2.7
32	LOMOMBA, Junior	31	13	344	11.1	15	46	.326	2	11	.182	21	32	.656	11	26	37	1.2	27	0	13	13	1	8	53	1.7
	Conference-Only	17	11	245	14.4	9	34	.265	1	7	.143	19	28	.679	9	19	28	1.6	18	0	11	8	0	5	38	2.2
22	BANCROFT, Ted	21	0	90	4.3	6	16	.375	5	14	.357	4	7	.571	4	11	15	0.7	10	0	3	3	2	3	21	1.0
	Conference-Only	12	0	47	3.9	0	6	.000	0	5	.000	0	0	.000	2	2	4	0.3	7	0	1	2	1	2	0	0.0
34	PLANEK, Tom	8	0	13	1.6	1	4	.250	0	0	.000	3	6	.500	4	2	6	8.0	2	0	0	4	0	0	5	0.6
10	Conference-Only	2	0	4	2.0	1	2	.500	0	0	.000	2	4	.500	1	0	1	0.5	0	0	0	1	0	0	4	2.0
12	WOODRING, Casey	/	0	12	1.7	1	/	.143	1	5	.200	0	0	.000	1	0	1	0.1	1	0	0	0	0	0	3	0.4
	Conference-Only	1	0	3	3.0	1	1	1.000	1	1	1.000	0	0	.000	0	0	0	0.0	0	0	0	0	0	0	3	3.0
14	CHAMBERS, Tyree	3	0	5	1.7	0	1	.000	0	1	.000	0	0	.000	0	0	0	0.0	2	0	0	0	0	0	0	0.0
	Conference-Only	1	0	0	0.0	0	0	.000	0	0	.000	0	0	.000	0	0	0	0.0	2	0	0	0	0	0	0	0.0
	TEAM														75	62	137	4.0	2			6				
	Conference-Only					000	1000	400	171	F 40	010	F 40	700	707	35	24	59	3.3	1	•	474	4	155	040	0070	00.7
	Total	34				828	1889	.438	171	546	.313	543		.707	411	817	1228	36.1	628	-	474	407	155		2370	69.7
	Conference-Only	18				434	992	.438	81	284	.285	315		.714	218	419		35.4	347	-	241	210	86			70.2
	Opponents	34				760	1804	.421	218	654	.333	489		.690	334		1093		656		411	442	107			65.5
	Conference-Only	18				413	957	.432	127	344	.369	286	39 <i>1</i>	.720	174	401	3/3	31.9	358	7	231	221	62	108	1239	68.8

No.	Name	Pos.	Ht.	Wt.	Yr.	Hometown/Previous School
0	Ben Bentil	F	So.	6-9	235	Wilmington, Del./St. Andrew's School
5	Rodney Bullock	F	So.	6-8	225	Hampton, Va./Kecoughtan
24	Kyron Cartwright	G	So.	5-11	185	Compton, Calif./Compton
14	Tyree Chambers	G	So.	6-2	182	Bayreuth, Germany/Medi Bayreuth
22	Ricky Council II	G	Fr.	6-5	200	Durham, N.C./Moravian Prep
3	Kris Dunn	G	Jr.	6-4	220	New London, Conn./New London
25	Drew Edwards	G	Fr.	6-3	185	Perry Hall, Md./Calvert Hall
35	Ryan Fazekas	G	Fr.	6-8	205	Chesterton, Ind./Marquette Catholic
32	Junior Lomomba	F	Jr.	6-5	205	Montreal, Que./Cleveland State
21	Jalen Lindsey	G	So.	6-7	210	Murfreesboro, Tenn./Huntington Prep (W.Va.)
34	Tom Planek	F	So.	6-6	205	Oak Park, III./Fenwick
10	Quadree Smith	F	Fr.	6-8	285	Temple Hills, Md./IMG Academy (Fla.)
12	Casey Woodring	G	Jr.	6-2	185	Darien, Conn./Cushing Academy

## **2015-16 NEWCOMERS**

Rodney Bullock, G, So., 6-8, 255 Hampton, Va./Kecoughtan

• Sat out the 2014-15 season with a knee injury

Ricky Council II, G, Fr., 6-5, 200 Durham, N.C./Moravian Prep

- Led his team to a 38-7 record as a senior.
- Averaged 28.3 points for the season and shot 45 percent from 3-point range.

## Drew Edwards, G, Fr., 6-3, 185 Perry Hall, Md./Calvert Hall

- Averaged 18.0 points and 7.0 rebounds as a senior.
- Named first team All-Metro as a junior and a senior when he also served as team captain.


## Ryan Fazekas, G, Fr., 6-8, 205 Chesterton, Ind./Marquette Catholic

- Averaged 25 points and 10 rebounds as a senior.
   Scored 1,464 career points.
- Had 34 points, including a record seven 3-pointers, in helping his team win the Indiana state championship.

## Quadree Smith, F, Fr., 6-8, 205 Temple Hills, Md./IMG Academy (Fla.)

 At Potomac HS, he helped his team with the Maryland 2A state championship.





## HEAD COACH

Hired at Providence: March 22, 2011

Coaching File: Fairfield, Head coach (2007-11); Boston College, Assistant coach (1997-06); Rhode Island, Assistant coach (1996-97); Stonehill College, Assistant coach (1995-96); UMass-Dartmouth, Assistant coach (1994-95).

**Highlights:** 2015 NCAA; 2014 NCAA; 2014 BIG EAST Tournament title; 2013 NIT quarterfinals; 2011 NIT second round;

Collegiate File: Was a four-year player at Stonehill College and a three-time captain.

Education: B.A., History, Stonehill, 1994.

**Personal:** A native of Providence, attended Central High School and earned two Rhode Island High School player of the Year honors before attending Stonehill. He and his wife, Nurys, have one daughter Olivia, and one son, Isaiah.

## **COOLEY'S RECORD**

Career Record (nine years)	79-56 (.612)
BIG EAST Regular Season Record (four years)	4-3 (.571)
NCAA Record (two appearances)	

#### **YEAR-BY-YEAR**

		<b>Overall</b>	Conference	Conf. Tourn.	Postseason
2006-07	Fairfield	13-19	10-8/T5th	0-1	
2007-08	Fairfield	14-16	11-7/T5th	0-1	
2008-09	Fairfield	17-15	9-9/T4th	1-1	
2009-10	Fairfield	23-11	13-5/2nd	2-1/2nd	
2010-11	Fairfield	25-8	15-3/1st	1-1	1-1 NIT
2011-12	Providence	15-17	4-14/15th	0-1	
2012-13	Providence	19-15	9-9/T9th	0-1	2-1 NIT
2013-14	Providence	23-12	10-8/T3rd	3-0/1st	0-1 NCAA
2014-15	Providence	22-12	11-7/4th	1-1	0-1 NCAA

## **REGULAR SEASON GAMES**

**Home Record:** 153-144

Best Home Record: 8-1 in 1993-94 Worst Home Record: 0-3 in 1979-80

Most Consecutive Home Wins: 8 over 1995-96 and 1996-97 seasons Most Consecutive Home Losses: 7 over 1979-80/80-81 seasons

Road Record: 89-208

Best Road Record: 6-2 in 2003-04 Worst Road Record: 0-9 in 2010-11

Most Consecutive Road Wins: 3 in 1988-89, 1989-90 and 2000-01
Most Consecutive Road Losses: 15 over 2009-10 and 2010-11 seasons

Longest Winning Streak: 6 games in 1986-87

**Longest Losing Streak**: 11 games over 1979-80/80-81 seasons **Longest Losing Streak (single season)**: 10 games in 2009-10

## **BIG EAST REGULAR SEASON RESULTS**

DIG FW2	I VEGO	TWV 2F	'Y2OI	IVESOFI	3
Year	Won-Lost	Home	Away	Finish	Championship Seed
1979-80	0-6	0-3	0-3	7th	#7
1980-81	3-11	2-5	1-6	8th	#8
1981-82	2-12	2-5	0-7	7th (tie)	#7
1982-83	4-12	2-6	2-6	8th	#8
1983-84	5-11	4-4	1-7	7th (tie)	#8
1984-85	3-13	2-6	1-7	8th	#8
1985-86	7-9	4-4	3-5	5th	#5
1986-87	10-6	6-2	4-4	4th (tie)	#4
1987-88	5-11	5-3	8-0	8th	#8
1988-89	7-9	4-4	3-5	5th (tie)	#6
1989-90	8-8	4-4	4-4	5th (tie)	#6
1990-91	7-9	6-2	1-7	7th (tie)	#7
1991-92	6-12	4-5	2-7	9th	#9
1992-93	9-9	6-3	3-6	4th (tie)	#5
1993-94	10-8	8-1	2-7	4th (tie)	#4
1994-95	7-11	5-4	2-7	6th (tie)	#6
1995-96	9-9	5-4	4-5	3rd, BE 7	#6
1996-97	10-8	7-2	3-6	2nd BE 7	#4
1997-98	7-11	4-5	3-6	4th, BE 7	#8
1998-99	9-9	4-5	5-4	6th (tie)	#7
1999-00	4-12	2-6	2-6	12th	#12
2000-01	11-5	6-2	5-3	2nd, East	#2 East
2001-02	6-10	5-3	1-7	6th, East	#6 East
2002-03	8-8	5-3	3-5	3rd (tie), East	#3 East
2003-04	11-5	5-3	6-2	3rd (tie)	#3
2004-05	4-12	2-6	2-6	9th	#9
2005-06	5-11	3-5	2-6	13th	(DNQ)
2006-07	8-8	6-2	2-6	10th	#10
2007-08	6-12	4-5	2-7	12th (tie)	#2
2008-09	10-8	6-3	4-5	7th (tie)	#8
2009-10	4-14	2-7	2-7	15th	#15
2010-11	4-14	4-5	0-9	14th	#14
2011-12	4-14	3-6	1-8	15th	#15
2012-13	9-9	5-4	4-5	9th (tie)	#9
2013-14	10-8	6-3	4-5	3rd (tie)	#4
2014-15	11-7	6-3	5-4	4th	#4

## **BIG EAST CHAMPIONSHIP RESULTS (1980-2015)**

VS.	Won	Lost
Boston College	1	1
Cincinnati	0	1
Connecticut	2	2
Creighton	1	0
DePaul	1	0
Georgetown	1	7
Louisville	0	1
Marquette	0	1
Miami	0	0
Notre Dame	1	0
Pittsburgh	0	1
Rutgers	1	0
St. John's	5	2
Seton Hall	3	5
Syracuse	1	2
Villanova	1	7
Virginia Tech	0	0
West Virginia	2	3
Total	20	33

# **2014-15 RESULTS (22-12, 11-7 BIG EAST)** (HOME: 13-4/AWAY: 5-6/NEUTRAL: 4-2)

				Attendance	High Scorer/Rebounder
NOVEMBE	R				
15		Albany	W, 64-60	9,599	Harris 23/Henton 11
Hall of Fa	ame Tip				
17		Binghamton	W, 66-45	4,033	Henton 12/Desrosiers 10
20		Navy	W, 88-51	6,051	Henton 22/Dunn 7
22	VS.	Florida State MS	W, 80-54	7,815	Henton 24/Henton 10
23	VS.	Notre Dame <sup>MS</sup>	W, 75-74	6,513	Henton 38/Desrosiers 6
28		Yale	W, 72-66	8,045	Henton 29/Harris 7
30	at	Kentucky	L, 58-38	23,601	Two with 10/Two with 6
DECEMBE	ER				
5	at	Boston College	L, 69-60	6,155	Dunn 24/Desrosiers 6
8		Brown	L, 77-67	4,124	Two with 16/Henton 8
10		Rhode Island	W, 68-60	12,246	Dunn 22/Dunn 9
13		Stony Brook	W, 79-61	5,132	Henton 19/Dunn 7
20		Massachusetts	W, 85-65	7,975	Henton 27/Desrosiers 9
22	VS.	Miami, Fla. <sup>BC</sup>	W, 76-62	6,519	Henton 25/Desrosiers 7
31		CREIGHTON	W, 65-53	8,961	Henton 35/Henton 8
JANUARY					
3	at	MARQUETTE	L, 75-66	15,134	Henton 28/Four with 5
6	at	BUTLER	W, 66-62	5,755	Dunn 25/Chukwu 9
10		GEORGETOWN	W, 60-57 ot	10,786	Henton 19/Desrosiers 10
14		ST. JOHN'S	L, 83-70	8,176	Henton 22/Bentil 10
17	at	CREIGHTON	W, 74-65	17,640	Dunn 21/Two with 8
22		XAVIER	W, 69-66 ot	8,250	Henton 24/Two with 10
29		DE PAUL	W, 83-72	3,569	Dunn 27/Dunn 13
31	at	ST. JOHN'S MSG	L, 75-66	8,973	Dunn 23/Henton 12
FEBRUAR	Υ				
4	at	GEORGETOWN	W, 74-71	7,981	Two with 16/Bentil 11
7	at	XAVIER	L, 78-69	10,250	Henton 24/Henton 9
11		VILLANOVA	L, 74-68	12,410	Henton 23/Dunn 6
14		SETON HALL	W, 69-62	12,120	Henton 22/Henton 9
18	at	DE PAUL	W, 84-57	5,923	Henton 22/Henton 11
24	at	VILLANOVA	L, 89-61	6,500	Harris 18/Dunn 5
MARCH					
1		MARQUETTE	W, 77-66	12,568	Henton 25/Henton 15
4	at	SETON HALL	W, 67-51	7,162	Two with 21/Bentil 10
7	ut	BUTLER	L, 68-64	12,400	Dunn 23/Henton 7
12	VS.	ST. JOHN'S (BET)	W, 74-57	15,197	Henton 20/Bentil 13
13	VS.	VILLANOVA (BET)	L, 63-61	15,194	Dunn 22/Bentil 10
20	VS.	Dayton (NCAA)	L, 66-53	17,584	Henton 18/Henton 11
20	v٥.	Payton (NOAA)	L, 00-33	17,504	HOHIOH TO/HOHIOH II

<sup>™</sup> Mohegan Sun, Uncasville, Conn.


CAREER LEADERS	
----------------	--

CAREER LEADERS	
Points Ryan Gomes, 2001-05 LaDontae Henton, 2011-15 Jimmy Walker, 1963-67 Eric Murdock, 1987-91 Bryce Cotton, 2010-14 Jamel Thomas, 1995-99 Marvin Barnes, 1970-74 Joe Hassett, 1973-77 Bruce Campbell, 1974-78 Ernie DiGregorio, 1969-73	Total-Avg. 2138-18.4 2,059-15.3 2045-25.2 2021-17.3 1975-15.2 1971-15.9 1839-20.7 1828-14.7 1809-14.8 1760-20.5
Rebounds Marvin Barnes, 1970-74 Jim Hadnot, 1958-62 John Thompson, 1960-64 Geoff McDermott, 2005-09 LaDontae Henton, 2011-15 Michael Smith, 1991-94 Ryan Gomes, 2001-05 Bruce Campbell, 1974-78 Otis Thorpe, 1980-84 Bill Eason, 1974-78 LaDontae Henton, 2011-14 Dickey Simpkins, 1990-94	Total-Avg. 1592-17.9 1299-15.5 1061-13.4 1055-8.7 1,054-7.8 1038-11.4 1028-8.9 949-7.8 902-7.8 800-6.9 832-8.2 790-6.3
Assists Ernie DiGregorio, 1969-73 Vincent Council, 2009-13 Billy Donovan, 1983-87 Carlton Screen, 1986-90 Ricky Tucker, 1979-83 Bob Misevicius, 1974-78 Eric Murdock, 1987-91 Vinnie Ernst, 1959-63 Geoff McDermott, 2005-09 Sharaud Curry. 2005-10	Total 662 725 546 532 520 490 487 487 478
Steals John Linehan, 1997-02 Eric Murdock, 1987-91 Carlton Screen, 1986-90 Harold Starks, 1982-86 Geoff McDermott, 2005-09 Corey Wright, 1996-99 Ryan Gomes, 2001-05 Joe Hassett, 1973-77 Michael Brown, 1992-96 Weyinmi Efejuku, 2005-09	Total 385 376 228 207 205 181 181 176 174
Blocked Shots Marvin Barnes, 1970-74 Marcus Douthit, 2000-04 Bob Cooper, 1973-77 Herbert Hill, 2004-07 Steve Wright, 1984-88 Caroson Desrosiers, 2011-15 Randall Hanke, 2004-09 Rich Hunger, 1977-81 Bilal Dixon, 2009-12 Bob Misevicius, 1974-78	Total 333 295 284 189 184 161 155 144 141 121

BC Barclays Center

MSG Madison Square Garden (BET) BIG EAST Tournament





#### **QUICK FACTS**

Location: Queens, NY Enrollment: 20,729 Founded: 1870 Nickname: Red Storm Colors: Red and White

**Home Courts:** Carnesecca Arena (5,602) Madison Square Garden (19,786)

#### **COACHING STAFF**

**Head Coach** 

Chris Mullin (St. John's '85) Office Phone: (718) 990-6225

#### **Assistant Coaches**

Barry Rohrssen (St. Francis, N.Y. '83) Matt Abdelmassih (St. John's '07) Greg St. Jean (Wesleyan '13)

#### **ADMINISTRATION**

President

Conrado "Bobby" Gempesaw, Ph.D.

#### **Interim Director of Athletics**

Joseph Oliva, Esq.

Athletics Phone: (718) 990-622



#### 2015-16 SCHEDULE

20	15-16 SCHEDULE	
NOV	EMBER	
13	Wagner (FS1)	6:00
16	UMBC (FS1)	7:00
Gav	itt Tipoff Games	
19	Rutgers (FS1)	7:00
Mau	ıi Invitational	
23	Vanderbilt (ESPN2)	
24	Wake Forest/Indiana (ESPN/2)	TBD
25	TBD	TBD
DEC	EMBER	
<u>ре</u> (	Fordham	TDD
6	St. Francis (NY) <sup>MSG</sup> (FS1)	טטו 11.00
13	Syracuse MSG (FS1)	Noon
18	Incarnate Word (FS1)	۱۱۰۰۱۱
20	NJIT MSG (FS1)	
	of Fame Shootout	١٩٥٥١١
22	South Carolina MS (CBSSN)	9.00
31	CREIGHTON (FS1)	
31	CREIGITION (131)	2:00
JAN	UARY	
2	AT PROVIDENCE (FS1)	
6	XAVIER (FS1)	9:00
9	AT MARQUETTE (FSN)	2:00
13	GEORGETOWN MSG (FS1)	
16	AT BUTLER (FS1)	Noon
23	MARQUETTE MSG CBSSN	8:00
27	AT SETON HALL (FS1)	7:00
31	VILLANOVA MSG (FOX)	Noon
FFR	RUARY	
3	AT XAVIER (FS1)	6.30
6	BUTLER (FSN)	
8	AT GEORGETOWN (FS1)	
13	AT VILLANOVA WF (CBSSN)	8.00
17	DEPAUL (CBSSN)	
21	SETON HALL MSG (FS1)	Noon
25	AT DEPAUL (FS1)	
28	AT CREIGHTON (FS1)	
MAF		
5	PROVIDENCE (MSG) (FS1)	12:30

MH Mohegan Sun; MSG Madison Square Garden; WF Wells Fargo Center

## **RED STORM PREVIEW**

## The Big Picture

Chris Mullin, one of the legendary players in St. John's and BIG EAST history, has returned to his alma mater to be the head coach after a successful career in the NBA as a player and front office executive. A member of the Naismith Basketball Hall of Fame, his hiring has energized the St. John's community. Mullin's first Red Storm team won't bear any resemblance to last year's squad as newcomers dominate the roster. The new faces will include a mix of graduate transfers, a junior college transfer and some freshmen.

## Who's Back:

The Red Storm have only three players back from last year's squad, all reserves. Guard Felix Balamou played in 22 games and made three starts. He averaged 1.3 points. Six-nine forward Amar Alibegovic played just over eight minutes per game as a freshman and averaged 1.5 points and 1.5 rebounds. Christian Jones, a 6-7 junior, averaged 1.2 points and 1.2 boards while seeing action in 20 games.

## Who's Gone:

Sir'Dominic Pointer, an NBA Draft choice, averaged 13.5 points and 7.6 rebounds. He was named BIG EAST Most Improved Player and shared BIG EAST Defensive Player of the Year honors. D'Angelo Harrison made All-BIG EAST First Team after averaging 17.4 points. Guard Phil Greene IV was a 1,000-point scorer who averaged 13.2 points last year. Chris Obekpa. the BIG EAST's blocked shot leader for the past three seasons, transferred. Last year, he averaged 5.8 points, 7.0 rebounds and 3.1 blocks. Guard Rysheed Jordan decided to pursue a professional career after playing two seasons. He averaged 14.3 points, 3.7 rebounds and 3.1 assists last year.

## Storylines:

Mullin is working with nearly a blank canvas in terms of player experience in the program, but he has some talented options. Graduate transfer Durand Johnson from Pittsburgh is an experienced 6-6 guard. Other frontcourt candidates include 6-11 freshman Yankuba Sima, 6-8 junior college transfer Darien Williams and 6-7 freshman Kassoum Yakwe, Highly regarded freshman Marcus LoVett, Jr. may be a strong contender to start at point guard. Other candidates in the backcourt are 6-6 Ron Mvouika, a 6-6 graduate transfer from Missouri State, and freshmen Federico Mussini and Malik Ellison.

20	14-15 STATIST	'IC	5				TOTAL			3-PTS					RE	BOUN	IDS									
##	Player	GP	GS	Min	Avg	FG	FGA	Pct	3FG	FGA	Pct	FT	FTA	Pct	Off	Def	Tot	Avg	PF	F0	Α	T0	Blk	Stl	Pts	Avg
11	HARRISON, D'Angelo	33	33	1150	34.8	178	429	.415	66	179	.369	155	194	.799	38	143	181	5.5	114	8	64	55	14	37	577	17.5
	Conference-Only	18	18	634	35.2	94	228	.412	39	100	.390	85	108	.787	13	74	87	4.8	64	5	37	33	9	19	312	17.3
23	JORDAN, Rysheed	31	21	952	30.7	143	329	.435	43	118	.364	109	166		37	77	114	3.7	82	1	95	93	10	54	438	14.1
	Conference-Only	17	14	540	31.8	76	176	.432	27	69	.391	56	80	.700	13	47	60	3.5	39	0	56	44	5	26	235	13.8
15	POINTER, Sir'Dominic	33	32	1143	34.6	175	334	.524	2	25	.080	100	138		64	189	253	7.7	99	6	98	66	80	63	452	13.7
	Conference-Only	18	18	642	35.7	101	200	.505	2	14	.143	61	86	.709	42	93	135	7.5	56	3	51	37	52	27	265	14.7
01	GREENE IV, Phil	33	33	1150	34.8	164	385	.426	63	161	.391	39	54	.722	16	90	106	3.2	31	0	53	36	1	30	430	13.0
	Conference-Only	18	18	661	36.7	99	215	.460	44	96	.458	23	33	.697	13	48	61	3.4	14	0	34	22	0	14	265	14.7
12	OBEKPA, Chris	30	24	819	27.3	66	143	.462	0	1	.000	42	81	.519	72	137	209	7.0	97	7	16	34	94	30	174	5.8
	Conference-Only	16	10	405	25.3	31	63	.492	0	1	.000	15	30	.500	35	52	87	5.4	49	2	9	20	48	17	77	4.8
00	BRANCH, Jamal	30	14	673	22.4	59	127	.465	10	31	.323	17	23	.739	16	58	74	2.5	51	1	71	29	0	18	145	4.8
	Conference-Only	15	5	314	20.9	30	67	.448	7	18	.389	7	8	.875	7	29	36	2.4	23	1	35	12	0	8	74	4.9
14	ALIBEGOVIC, Amar	24	2	201	8.4	15	43	.349	6	26	.231	1	7	.143	13	24	37	1.5	42	0	3	9	3	4	37	1.5
	Conference-Only	15	2	167	11.1	12	33	.364	3	16	.188	0	5	.000	12	20	32	2.1	33	0	2	5	2	4	27	1.8
02	STEWART, Myles	20	1	96	4.8	10	33	.303	8	27	.296	0	0	.000	1	7	8	0.4	10	0	2	3	3	2	28	1.4
	Conference-Only	8	0	21	2.6	4	11	.364	2	8	.250	0	0	.000	0	1	1	0.1	1	0	0	1	0	1	10	1.3
10	BALAMOU, Felix	22	3	203	9.2	11	36	.306	0	0	.000	7	11	.636	14	15	29	1.3	28	0	4	14	1	6	29	1.3
0.4	Conference-Only	12	3	137	11.4	8	27	.296	0	0	.000	4	6	.667	8	10	18	1.5	21	0	3	7	1	3	20	1.7
04	JONES, Christian	20	0	124	6.2	10	19	.526	0	1	.000	4	6	.667	8	16	24	1.2	11	0	0	4	1	1	24	1.2
	Conference-Only	7	0	37	5.3	1	3	.333	0	1	.000	2	2	1.000	2	2	4	0.6	5	0	0	2	0	0	4	0.6
34	DE LA ROSA, Joey	18	2	85	4.7	4	10	.400	0	0	.000	1	/	.143	6	10	16	0.9	20	0	0	3	3	I	9	0.5
0.5	Conference-Only	12	2	47	3.9	2	5	.400	0	0	.000	0	1	.000	I	4	5	0.4	12	0	0	1	0	0	4	0.3
05	LIPSCOMB, David	13	0	15	1.2	0	1	.000	0	0	.000	0	0	.000	0	4	4	0.3	1	0	2	1	0	0	0	0.0
٥٢	Conference-Only	5	0	9	1.8	0	1	.000	0	0	.000	0	0	.000	0	2	2	0.4	0	0	1	0	0	0	0	0.0
35	NDIAYE, Khadim	11	0	14	1.3	0	1	.000	0	0	.000	0	0	.000	0	0	0	0.0	1	0	0	0	0	0	0	0.0
	Conference-Only	5	0	11	2.2	0	1	.000	0	0	.000	0	0	.000	0	0	0	0.0	0	0	0	0	0	0	0	0.0
	TEAM														51	58	109	3.3	0			5				
	Conference-Only	33				025	1890	.442	198	569	240	475	687	.691	34 <b>336</b>	31 <b>828</b>	65 <b>1164</b>	3.6 <b>35.3</b>	0 <b>587</b>	22	408	3 <b>352</b>	210	240	2343	71.0
	Total					835				323	.348	475							317							71.0
	Conference-Only	18				458	1030	.445	124	323 697	.384	253 424		.705 .653	180 444			32.9	612	11	228	187 436	117 112	119 170	1293 2240	71.8 67.9
	Opponents	33 18				793 461	1948 1076	.407 .428	230 139	397	.330 .350	424 254		.692		849 458	1293 711	39.2 39.5	328	7	445 256	213	64	17U 89	1315	67.9 73.1
	Conference-Only	10				401	10/0	.420	133	33 <i>1</i>	.500	234	30 <i>1</i>	.032	233	430	/11	<b>JJ.</b> J	320	1	200	213	04	03	1313	13.1

No.	Name	Pos.	Ht.	Wt.	Yr.	Hometown/Previous School
1	Amir Alibegovic	F	6-9	235	So.	Rome, Italy/Istituto Tecnico Minerva
10	Felix Balamou	G	6-4	205	Sr.	Conakry, Guinea/Our Savior New American (N.Y.)
0	Malik Ellison	G	6-6	200	Fr.	Voorhees, N.J./Life Center Academy (N.J.)
12	Elijah Holifield	G	6-2	170	Fr.	Atlanta, Ga./Pace Academy
2	Christian Jones	F	6-7	235	Jr.	Arlington, Texas/IMG Academy (Fla.)
5	Durand Johnson	G	6-6	205	Gr.	Baltimore, Md./Univ. of Pittsburgh
3	Marcus LoVett	G	6-0	165	Fr.	Fort Wayne, Ind./Morgan Park (III.)
4	Federico Mussini	G	6-1	155	Fr.	Reggio Emilia, Italy/Grissin Bon Reggio Emilia
24	Ron Mvouika	G	6-6	205	Gr.	Paris, France/Missouri State
35	Yankuba Sima	С	6-11	205	Fr.	Girona, Spain/Elev8 Academy
45	Darien Williams	F	6-8	230	So.	San Francisco, Calif./City College of San Francisco
14	Kassoum Yakwe	F	6-7	200	Fr.	Bamako, Mali/Our Savior New American (N.Y.)

## 2015-16 NEWCOMERS

Malik Ellison, G, Fr., 6-6, 175 Voorhees, N.J./Life Center Academy (N.J.)

Elijah Holifield, G, Fr., 6-3, 170 Atlanta, Ga./Pace Academy

Durand Johnson, G, Fr., 6-6, 210 Baltimore, Md./U. of Pittsburgh

Marcus LoVett, G, Fr., 6-0, 165 Fort Wayne, Ind./Morgan Park (III.)

Federico Mussini, G, Fr., 6-1, 150 Reggio Emilia, Italy/Grissin Bon Reggio Emilia

Ron Mvouika, F, Gr., 6-6, 201 Paris, France/Missouri State U.

Yankuba Sima, C, Fr., 6-11, 215 Girona, Spain/Elev8 Academy

Darien Williams, F, So., 6-8, 210 San Francisco, Ca./City Coll. Of San Francisco

Kassoum Yakwe, F, Fr., 6-7, 210 Bamako, Mali/Our Savior New American (N.Y.)





## HEAD COACH CHRIS MULLIN

Hired at St. John's: March 31, 2015

Coaching File: First year as a head coach.

#### **Professional Administrative File:**

Special Advisor, Sacramento Kings, 2013-15; Executive Vice President of Basketball Operations, Golden State Warriors, 2004-09; Special Assistant, Golden State Warriors, 2002-04.

**Professional Playing File:** Inducted into the Naismith Memorial Hall of Fame as

a player and as a member of the 1992 Olympic Team ("Dream Team"). Was a five-time NBA All-Star. Scored 17,911 career points and average 18.2 ppg during his 11-year career with Golden State and the Indiana Pacers. Was drafted seventh overall by Golden State in the 1985 draft.

**Collegiate File:** At St. John's (1981-85), he is still the school's all-time scorer with 2,440 points. Was a consensus first team All-America selection as a senior. Led St. John's to four NCAA Tournament bids, including the 1985 Final Four. Is the only player in BIG EAST history to be named BIG EAST Player of the Year three times (1983-85). His jersey number 20 has benn retired by the school.

Education: B.S. Management, St. John's, 1998.

**Personal:** Birthdate: 7-30-63; He and his wife, Liz, have four children: Sean, Christopher, Liam and Kiera.

## **MULLIN'S RECORD**

First Year as a Head Coach

## **BIG EAST CHAMPIONSHIP RESULTS (1980-2015)**

VS.	Won	Lost
Boston College	4	2
Connecticut	4	2
Georgetown	1	5
Marquette	0	3
Miami	2	1
Notre Dame	1	1
Pittsburgh	2	2
Providence	2	5
Rutgers	2	0
Seton Hall	2	1
Syracuse	1	4
Villanova	5	3
Virginia Tech	0	0
West Virginia	0	0
Total	26	29

## **REGULAR SEASON GAMES**

Home Record: 186-111

Best Home Record: 8-0 in 1985-86, 1999-00; 7-0 in 1980-81

Worst Home Record: 1-7 in 2003-04

Most Consecutive Home Wins: 16 over 1998-99/99-00/00-01 seasons Most Consecutive Home Losses: 7 games over 1993-94/94-95 seasons

**Road Record: 120-176** 

**Best Road Record:** 8-0 in 1984-85

Worst Road Record: 0-8 in 2003-04 and 2004-05

Most Consecutive Road Wins: 9 over 1984-85/85-86 seasons Most Consecutive Road Losses: 16 games over 2003-04 and 2004-05

Longest Winning Streak: 14 games in 1984-85

**Longest Losing Streak:** 10 games over 2003-04 and 2004-05

## **BIG EAST REGULAR SEASON RESULTS**

Year	Won-Lost	Home	Away	Finish	Championship Seed
1979-80	5-1	2-1	3-0	1st (3 tied)	#2
1980-81	8-6	7-0	1-6	3rd (3 tied)	#3
1981-82	9-5	4-3	5-2	3rd	#3
1982-83	12-4	7-1	5-3	1st (3 tied)	#3
1983-84	8-8	5-3	3-5	4th (tie)	#5
1984-85	15-1	7-1	8-0	1st	#1
1985-86	14-2	8-0	6-2	1st (tie)	#1
1986-87	10-6	6-2	4-4	4th (tie)	#5
1987-88	8-8	4-4	4-4	5th (tie)	#5
1988-89	6-10	5-3	1-7	7th (tie)	#8
1989-90	10-6	4-4	6-2	4th	#4
1990-91	10-6	7-1	3-5	2nd	#2
1991-92	12-6	8-1	4-5	1st (tie)	#3
1992-93	12-6	8-1	4-5	2nd	#2
1993-94	5-13	3-6	2-7	9th	#9
1994-95	7-11	4-5	3-6	6th (tie)	#8
1995-96	5-13	4-5	1-8	5th, BE 6	#11
1996-97	8-10	3-6	5-4	4th, BE 6	#10
1997-98	13-5	6-3	7-2	2nd, BE 6	#3
1998-99	14-4	7-2	7-2	3rd	#3
1999-00	12-4	8-0	4-4	3rd	#3
2000-01	8-8	6-2	2-6	3rd (tie), East	#3 East
2001-02	9-7	7-1	2-5	3rd, East	#3 East
2002-03	7-9	3-5	4-4	5th, East	#5 East
2003-04	1-15	1-7	8-0	14th	DNQ
2004-05	3-13	3-5	8-0	11th	N/A
2005-06	5-11	3-5	2-6	13th (tie)	DNQ
2006-07	7-9	6-2	1-7	11th	#11
2007-08	5-13	3-6	2-7	14th	DNQ
2008-09	6-12	5-4	1-8	13th	#13
2009-10	6-12	3-6	3-6	13th	#13
2010-11	12-6	7-2	5-4	3rd (tie)	#5
2011-12	6-12	4-5	2-7	11th (tie)	#12
2012-13	8-10	5-4	3-6	11th	#11
2013-14	10-8	6-3	4-5	T3rd	#5
2014-15	10-8	7-2	3-6	5th	#5


# **2014-15 RESULTS (21-12, 10-8 BIG EAST)** (HOME: 16-4/AWAY: 4-6/NEUTRAL: 1-2)

NOVEM	DED			Attendance	High Scorer/Rebounder
14	DEK	NJIT CA	W, 77-58	4,703	Jordan 18/Obekpa 13
NIT Tip	-Nff	וועוו	W, 77-30	4,703	Juluan 10/Ubekha 13
17	-011	Franklin Pierce CA	W, 94-81	3,553	Harrison 31/Harrison 17
19		Long Island CA	W, 66-53	3,733	Pointer 18/ Obekpa 8
26	VS.	Minnesota MSG	W, 70-61	5,128	Harrison 19/Pointer 11
28	VS.	Gonzaga <sup>MSG</sup>	L, 73-66	5,548	Greene IV 20/Pointer 9
20	vs.	dulizaga	L, 73-00	3,340	dicelle IV 20/1 officer 3
DECEM	BER				
2		Niagara <sup>CA</sup>	W, 78-67	4,475	Harrison 16/Two with 9
6	at	Syracuse	W, 69-57	24,884	Harrison 24/Obekpa 16
10		Fairleigh Dickinson <sup>CA</sup>	W, 74-52	4,528	Harrison 26/Obekpa 12
	olidav	Festival	, / . 02	.,020	
14	VS.	Fordham	W, 74-53	8,074	Jordan 24/Jones 6
19		Saint Mary's CA	W, 53-47	4,645	Harrison 21/Pointer 11
22		Long Beach State CA	W, 66-49	5,014	Two with 16/Harrison 10
Brookly	yn Hod	ops Winter Festival	,	- / -	
28	VS.	Tulane BC	W, 82-57		Pointer 24/Obekpa 8
31	at	SETON HALL	L, 78-67	9,183	Harrison 25/Two with 7
JANUAR	Υ				
3		BUTLER CA	L, 73-69	5,602	Harrison 31/Pointer 8
6		VILLANOVA MSG	L, 90-72	8,565	Harrison 25/Obekpa 5
14	at	PROVIDENCE	W, 83-70	8,176	Two with 20/Pointer 8
18	at	DE PAUL	L, 71-67 ot	6,243	Two with 17/Three with 5
21		MARQUETTE MSG	W, 60-57	7,532	Two with 15/Pointer 12
25		Duke MSG	L, 77-68	19,812	Pointer 21/Pointer 10
28	at	CREIGHTON	L, 77-74	16,544	Harrison 18/Pointer 10
31		PROVIDENCE MSG	W, 75-66	8,973	Pointer 20/Obekpa 10
					•
FEBRU/	ARY				
3	at	BUTLER	L, 85-62	7,132	Pointer 19/Pointer 6
7		CREIGHTON MSG	W, 84-66	10,759	Jordan 25/Harrison 10
11		DE PAUL CA	W, 86-78	5,040	Harrison 33/Pointer 11
14	at	XAVIER	W, 78-70	10,250	Pointer 24/Four with 5
17	at	GEORGETOWN	L, 79-57	8,685	Greene IV 18/Pointer 8
21		SETON HALL CA	W, 85-72	5,602	Pointer 22/Pointer 10
23		XAVIER MSG	W, 58-57	6,634	Harrison 20/Pointer 9
28		GEORGETOWN MSG	W, 81-70	13,615	Greene IV 26/Two with 7
MARCH					
4	at	MARQUETTE	W, 67-51	14,201	Jordan 23/Pointer 13
7	at	VILLANOVA WF	L, 105-68	19,161	Jordan 21/Two with 4
12	VS.	PROVIDENCE (BET)	L, 74-57	15,197	Jordan 18/Obekpa 9
20	VS.	San Diego State (NCAA)	L, 76-64	16,945	Pointer 21/Pointer 10

 $<sup>^{\</sup>text{CA}}$  Carnesecca Arena;  $^{\text{MSG}}$  Madison Square Garden;  $^{\text{BC}}$  Barclays Center;  $^{\text{WF}}$  Wells Fargo Center (BET) BIG EAST Tournament

CAREER LEADERS	
Points	Total-Avg.
Chris Mullin, 1981-85	2440-19.5
Malik Sealy, 1988-92	2402-18.9
D'Angelo Harrison, 2011-15	2178-17.4
Felipe Lopez, 1994-98	1927-16.9
Bob Zawoluk, 1949-52	1826-20.1
Zendon Hamilton, 1994-98	1810-15.9
George Johnson, 1974-78	1763-15.1
David Russell, 1979-83	1753-14.6
Glenn Williams, 1973-77	1727-14.9
Tony Jackson, 1958-61	1603-21.1
Rebounds	Total-Avg.
George Johnson, 1974-78	1240-10.6
Lloyd "Sonny" Dove, 1964-67	1036-12.5
Tony Jackson, 1958-61	991-13.0
Zendon Hamilton, 1994-98	949-8.3
LeRoy Ellis, 1959-62	927-12.2
Malik Sealy, 1988-92	880-6.9
Mel Davis, 1970-72	845-15.6
David Russell, 1979-83	832-6.9
Wayne McKoy, 1977-81	824-7.0
Charles Minlend, 1992-97	784-6.9
Assists	Total
Mark Jackson, 1983-87	738
Jason Buchanan, 1989-92	665
Eugene Lawrence, 2004-08	520
Frank Alagia, 1972-76	478
Chris Mullin, 1981-85	449
Bernard Rencher, 1977-80	352
Mel Utley, 1972-75	345
Kevin Cluess, 1972-75	319
David Cain, 1989-92	312
Greg "Boo" Harvey, 1987-90	311
Steals	Total
Malik Sealy, 1988-92	238
Jason Buchanan, 1988-92	220
Chris Mullin, 1981-85	213
Marcus Hatten, 2001-03	205
Sir'Dominic Pointer, 2011-15	200
Eugene Lawrence, 2005-08 D.J. Kennedy, 2008-11	196 183
Mark Jackson, 1983-87	174
Erick Barkley, 1998-00	167
D'Angelo Harrison, 2011-15	158
2 7 11 1 2 2 2 2 2 2 2 2 2 2 2 2 2 2 2 2	100
Blocked Shots	Total
Chris Obekpa, 2012- 15	321
Robert Werdann, 1988-92	188
Sir'Dominic Pointer, 2011-15	173
Wayne McKoy, 1977-81	164
Bill Wennington, 1981-85	152
George Johnson, 1974-78 Walter Berry, 1984-86	130 121
Lamont Hamilton, 2003-07	171
Lamont Hannitoll, ZUUJ-U/	112
Malik Sealy, 1988-92	118 114







#### **QUICK FACTS**

Location: South Orange, NJ Enrollment: 9,800 Founded: 1856 Nickname: Pirates

Colors: Blue, Silver and Grey

Home Courts: Prudential Center (18,500)

## **COACHING STAFF**

#### **Head Coach**

Kevin Willard (Pittsburgh '97) Office Phone: (973) 761-9070

#### **Associate Head Coach**

Shaheen Holloway (Seton Hall, '00)

#### **Assistant Coaches**

Fred Hill (Montclair State '81)

#### **ADMINISTRATION**

#### President

Dr. A. Gabriel Esteban

#### Director of Athletics

Patrick Lyons

Athletics Phone: (973) 761-9492

#### Associate AD/Communications

Thomas Chen

Office Phone: (973) 761-9694 Email: Thomas.Chen@shu.edu Cell Phone: (914) 843-7185

#### 2015-16 SCHEDULE

NOV	EMBER
13	Dartmouth (FSN)
15	Wagner WG (FS1)1:30
Gild	an Charleston Classic
19	vs. Long Beach State7:00
20	va. Bradley/Virginia (ESPN2)TBD
22	TRD
28	vs. Georgia (FS1)
DEC	EMBER
2	at George Washington (ASN)7:00
5	at Rutgers (ESPNews)Noon
10	Troy (FS1)8:00
13	St. Peter's (FS1)
19	Wichita State (FOX)Noon
22	South Florida (FS2)6:30
30	AT MARQUETTE (FS1)7:00
LAMI	JARY
JANI 2	DEPAUL (FS1)11:00 a.m.
6	AT VILLANOVA (FS1)
9	
16	CREIGHTON (FS1)         2:00           AT PROVIDENCE (FS1)         4:30
20	VILLANOVA (CBSSN) 9:00
23	
23 27	AT XAVIER (FSN)
	ST. JOHN'S (FS1)
30	AT CREIGHTON (FSN)8:00
FEB	RUARY
3	MARQUETTE (FS1)
6	GEORGETOWN (CBSSN)9:00
10	BUTLER (FS1)
17	AT GEORGETOWN (FS1)
21	AT ST. JOHN'S MSG (FS1)Noon
25	PROVIDENCE (FS1)
28	XAVIER (FS1)
MAR	CH
2	AT BUTLER (FS1)
5	AT DEPAUL (FSN)
	adison Square Garden; WG Walsh Gymnasium

## **PIRATES PREVIEW**

## The Big Picture

Last year, the Pirates got through the first half of their BIG EAST schedule with a 5-4 record, but they slipped in the second half and settled with a 6-12 league mark and a 16-15 record overall. Last season's heralded freshman recruiting class is back with a year of seasoning under its belt and coach Kevin Willard expects two graduate transfers to provide some immediate experienced help as Seton Hall attempts to move up in the standings.

## Who's Back:

Angel Delgado and Isaiah Whitehead were part of the top-level recruiting class and both enjoyed strong seasons. Delgado, a 6-9 forward, was named BIG EAST Rookie of the Year after averaging 9.8 points and 5.0 rebounds. He won the BIG EAST rebounding crown by averaging 10.7 boards in league games. Whitehead, the BIG EAST Preseason Rookie of the Year, overcame a foot injury in the middle of the season and averaged 12.0 points and 3.9 rebounds. Khadeen Carrington was in the guard rotation last year and averaged 8.8 points. Desi Rodriguez, a 6-6 forward, played 16.6 minutes per game and averaged 5.6 points and 4.5 rebounds. He'll be a candidate to start at the small forward spot. Sixseven Ismael Sanogo and 6-9 Rashed Anthony saw limited action, but may see increased playing time.

## Who's Gone:

Sterling Gibbs, who led the team in scoring (16.9) and assists (3.8), left as a graduate transfer. He was second in the BIG EAST in 3-point shooting, hitting 43.6 percent. He made All-BIG EAST Second Team. Senior forward Brandon Mobley was a dependable contributor and averaged 9.8 points and 5.0 rebounds. Guard Haralds Karlis (3.3) and forward Stephane Manga (2.6, 1.5) average just over 12 minutes per game coming off the bench.

## Storylines:

Guard Derrick Gordon and forward Braeden Anderson are the graduate transfers who will add some experience to the lineup. Gordon is a versatile performer who averaged 9.8 points, 4.9 rebounds and 2.7 assists at Massachusetts. He is a 1,000point scorer. The 6-9 Anderson will offer some immediate support near the basket. He started 14 games last season at Fresno State and averaged 2.1 points and 2.4 rebounds. A native of Alberta, he was named Mr. Canada Basketball in 2011. Willard will work to mesh this group of seniors and sophomores. The freshman class includes guard-forward Veer Singh, guard Dalton Soffer and forwards Myles Carter and Michael Nzei.

20	14-15 STATIST	'IC	5				TOTAL			3-PTS					RE	BOUN	IDS									
##	Player	GP	GS	Min	Avg	FG	FGA	Pct	3FG	FGA	Pct	FT	FTA	Pct	Off	Def	Tot	Avg	PF	F0	Α	TO	Blk	Stl	Pts	Avg
04	GIBBS, Sterling	29	28	976	33.7	151	350	.431	75	172	.436	96	137	.701	15	45	60	2.1	45	1	110	58	0	35	473	16.3
	Conference-Only	16	15	580	36.2	91	220	.414	47	112	.420	51	77	.662	9	30	39	2.4	28	1	65	32	0	19	280	17.5
15	WHITEHEAD, Isaiah	22	19	612	27.8	91	248	.367	36	104	.346	47	63	.746	22	63	85	3.9	53	1	78	73	14	30	265	12.0
	Conference-Only	10	7	297	29.7	40	121	.331	18	56	.321	24	31	.774	12	22	34	3.4	26	0	36	36	5	16	122	12.2
02	MOBLEY, Brandon	30	29	735	24.5	106	247	.429	25	79	.316	58	72	.806	44	107	151	5.0	87	4	19	30	33	20	295	9.8
	Conference-Only	17	17	447	26.3	61	150	.407	13	49	.265	35	43	.814	34	60	94	5.5	56	3	9	18	19	9	170	10.0
31	DELGADO, Angel	31	30	873	28.2	121	218	.555	0	1	.000	46	111	.414	112	193	305	9.8	78	1	27	39	39	16	288	9.3
	Conference-Only	18	17	550	30.6	74	140	.529	0	1	.000	28	64	.438	68	124	192	10.7	46	1	18	17	20	11	176	9.8
00	CARRINGTON, Khadeen	31	8	776	25.0	90	235	.383	17	60	.283	76	101	.752	27	62	89	2.9	75	2	57	50	6	24	273	8.8
	Conference-Only	18	8	504	28.0	54	147	.367	11	39	.282	59	72	.819	19	35	54	3.0	47	2	39	32	2	11	178	9.9
30	SINA, Jaren	24	23	772	32.2	51	158	.323	40	125	.320	27	34	.794	21	39	60	2.5	27	0	55	33	0	10	169	7.0
	Conference-Only	12	11	431	35.9	25	86	.291	20	68	.294	11	13	.846	11	19	30	2.5	18	0	28	16	0	4	81	6.8
20	RODRIGUEZ, Desi	31	2	513	16.5	62	139	.446	1	12	.083	50	83	.602	52	87	139	4.5	71	0	14	24	9	25	175	5.6
	Conference-Only	18	1	302	16.8	36	96	.375	1	9	.111	28	46	.609	35	52	87	4.8	43	0	7	17	6	12	101	5.6
13	KARLIS, Haralds	27	5	336	12.4	28	61	.459	17	44	.386	16	24	.667	9	9	18	0.7	31	0	13	24	1	8	89	3.3
	Conference-Only	14	4	186	13.3	20	33	.606	11	22	.500	7	10	.700	2	7	9	0.6	22	0	10	16	0	4	58	4.1
45	MANGA, Stephane	21	9	258	12.3	22	57	.386	2	10	.200	8	16	.500	7	25	32	1.5	30	0	6	24	6	8	54	2.6
	Conference-Only	12	8	167	13.9	10	35	.286	2	10	.200	5	9	.556	4	16	20	1.7	19	0	4	15	4	4	27	2.3
25	ANTHONY, Rashed	30	0	265	8.8	10	17	.588	0	0	.000	6	10	.600	15	26	41	1.4	72	4	3	13	10	4	26	0.9
	Conference-Only	17	0	122	7.2	4	8	.500	0	0	.000	0	1	.000	7	9	16	0.9	38	1	2	3	4	2	8	0.5
14	SANOGO, Ismael	18	1	96	5.3	3	12	.250	0	2	.000	3	9	.333	7	11	18	1.0	17	1	1	5	8	4	9	0.5
	Conference-Only	8	1	43	5.4	1	5	.200	0	1	.000	0	0	.000	3	2	5	0.6	11	1	0	2	3	0	2	0.3
42	AJOU, Chier	10	1	38	3.8	0	3	.000	0	0	.000	3	4	.750	4	6	10	1.0	9	0	1	1	I	I	3	0.3
	Conference-Only	7	1	21	3.0	0	1	.000	0	0	.000	0	0	.000	2	5	7	1.0	4	0	0	1	0	0	0	0.0
	TEAM														56	59	115	3.7	0			11				
	Conference-Only														32	27	59	3.3	0			1				
	Total	31				735	1745	.421	213	609	.350	436	664		391	732	1123	36.2	595		384	385	127	185	2119	68.4
	Conference-Only	18				416	1042	.399	123	367	.335	248		.678	238	408	646	35.9	358	9	218	212	63	92	1203	66.8
	Opponents	31				751	1748	.430	167	557	.300	438		.659	363	737	1100		589	-	411	371	116	207	2107	68.0
	Conference-Only	18				462	1021	.452	102	340	.300	280	416	.673	211	447	658	36.6	337	10	256	187	76	124	1306	72.6

No.	Name	Pos.	Ht.	Wt.	Yr.	Hometown/Previous School
4	Braeden Anderson	F	6-9	240	Sr.	Okotoks, Alberta/Fresno State U.
25	Rashed Anthony	F	6-9	235	So.	Orangeburg, S.C./Flora Macdonald Academy
0	Khadeen Carrington	G	6-3	180	So.	Brooklyn, N.Y./Bishop Loughlin
23	Myles Carter	F	6-9	230	Fr.	Chicago, III./St. Rita's
31	Angel Delgado	F	6-9	230	So.	Bajos De Haina, Dom. Republic/Patrick School (N.J.)
32	Derrick Gordon	G	6-3	205	Sr.	Plainfield, N.J./U. of Massachusetts
1	Michael Nzei	F	6-7	200	So.	Makurdi, Nigeria/Our Savior New American (N.Y.)
22	Trevonn Morton	G	6-1	185	So.	Brooklyn, N.Y./Lincoln
20	Desi Rodriguez	F	6-6	215	So.	Bronx, N.Y./Lincoln
14	Ismael Sanogo	G	6-8	210	So.	Newark, N.J./East Side
33	Veer Singh	G/F	6-7	195	Fr.	New Orleans, La./Thurgood Marshall (N.Y.)
21	Dalton Soffer	G	6-5	205	Fr.	San Diego, Calif./Poway
15	Isaiah Whitehead	G	6-4	210	So.	Brooklyn, N.Y./Lincoln

## **2015-16 NEWCOMERS**

Braeden Anderson, F, Sr., 6-9, 240 Okotoks, Alberta/Fresno State U.

• Started 14 games over the past two seasons at Fresno State.

Myles Carter, F, Fr., 6-9, 230 Chicago, III./St. Rita's

• Helped his team to a 26-4 record and the Chicago Class 4A sectional title game.

Derrick Gordon, G, Sr., 6-3, 205 Plainfield, N.J./U. of Massachusetts

• A graduate transfer from UMass, he is eligible in 2015-16.

Veer Singh, G/F, Fr., 6-7, 195 New Orleans, La./Thurgood Marshall (N.Y.)

• Averaged more than 14 points, six rebounds and four assists as a senior.

Dalton Soffer, G, Fr., 6-5, 205 San Diego, Ca./Poway

• Was a second team All-San Diego selection as a senior.





## HEAD COACH KEVIN WILLARD

Hired at Seton Hall: March 29, 2010

**Coaching File:** Head coach, Iona, 2007-10; Associate head coach and assistant coach, Louisville, 2001-2007; Coaching associate, Boston Celtics, 1997-2001.

**Highlights:** 2012 NIT second round; 2010 MAAC Coach of the Year; Louisville posted a record of 142-58 during his six seasons as an assistant and made the 2005 Final Four.

Playing File: Played three years at

Pittsburgh after competing as a freshman at Western Kentucky. He played for his father, head coach Ralph Willard, at both schools. At Pitt, he played 75 career games and earned BIG EAST All-Academic honors.

**Education:** B.A. University of Pittsburgh, 1997.

**Personal:** Birthdate: 4-6-75. He and his wife, Julie, have two sons, Colin (8) and Chase (6).

#### WILLARD'S RECORD

Career Record (eight years)	127-130 (.494)
Seton Hall Record (five years)	82-81 (.503)
Iona Record (three years)	45-49 (.479)
BIG EAST Regular Season Record (five years)	30-60 (.333)
BIG EAST Tournament Record (five years)	4-5 (.444)
BIG EAST Overall Record (five years)	34-65 (.343)
·	
NCAA Record	0-0
NIT Record (one appearance)	1-1 (.500)

#### **YEAR-BY-YEAR**

		Overall	Conference	Conf. Tourn.	Postseason
2007-08	lona	12-20	8-10	0-1	
2008-09	lona	12-19	7-11	0-1	
2009-10	lona	21-10	12-6	0-1	
2010-11	Seton Hall	13-18	7-11/12th	0-1	
2011-12	Seton Hall	21-13	8-10/T9th	1-1	1-1 NIT
2012-13	Seton Hall	15-18	3-15/T12th	1-1	
2013-14	Seton Hall	17-17	6-12/8th	2-1	
2014-15	Seton Hall	16-15	6-12/T7th	0-1	

## **BIG EAST CHAMPIONSHIP RESULTS (1980-2015)**

VS.	Won	Lost	VS.	Won	Lost
Boston College	1	4	Pittsburgh	1	1
Butler	1	0	Providence	5	3
Connecticut	2	5	Rutgers	0	2
Creighton	0	1	St. John's	1	2
Georgetown	4	4	USF	2	0
Louisville	0	1	Syracuse	2	5
Marquette	0	1	Villanova	2	2
Miami	2	0	Virginia Tech	0	0
Notre Dame	1	1	West Virginia	1	1
			Total	25	33

## **REGULAR SEASON GAMES**

**Home Record:** 150-147

Best Home Record: 9-0 in 1992-93

Worst Home Record: 1-7 in 1984-85 and 1982-83

Most Consecutive Home Wins: 15 over 1991-92/92-93 seasons

Most Consecutive Home Losses: 7 in 1984-85

Road Record: 81-216

**Best Road Record:** 5-3 in 1988-89

Worst Road Record: 0-8 in 1984-85, 1983-84, 1982-83 and 2006-07

Most Consecutive Road Wins: 4 in 1992-93

Most Consecutive Road Losses: 40 from 1980-81 to 1985-86 seasons Longest Winning Streak: 8 games over 1991-92/92-93 seasons and 2002-03

**Longest Losing Streak**: 16 games over 1981-82/82-83 seasons **Longest Losing Streak (single season)**: 15 games in 1984-85

## **BIG EAST REGULAR SEASON RESULTS**

Year	Won-Lost	Home	Away	Finish	Championship Seed
1979-80	1-5	1-2	0-3	6th	#6
1980-81	4-10	3-4	1-6	7th	#7
1981-82	2-12	2-5	0-7	7th (tie)	#8
1982-83	1-15	1-7	0-8	9th	#9
1983-84	2-14	2-6	8-0	9th	#9
1984-85	1-15	1-7	8-0	9th	#9
1985-86	3-13	2-6	1-7	8th (tie)	#9
1986-87	4-12	2-6	2-6	7th	#7
1987-88	8-8	5-3	3-5	5th (tie)	#6
1988-89	11-5	6-2	5-3	2nd	#2
1989-90	5-11	3-5	2-6	7th (tie)	#7
1990-91	9-7	7-1	2-6	3rd (tie)	#4
1991-92	12-6	7-2	5-4	1st (tie)	#1
1992-93	14-4	9-0	5-4	1st	#1
1993-94	8-10	5-4	3-6	7th	#7
1994-95	7-11	4-5	3-6	6th (tie)	#7
1995-96	7-11	6-3	1-8	5th, BE 7	#9
1996-97	5-13	3-6	2-7	6th, BE 6 (tie)	#13
1997-98	9-9	5-4	4-5	3rd, BE 7	#6
1998-99	8-10	6-3	2-7	8th (tie)	#8
1999-00	10-6	5-3	5-3	4th (tie)	#5
2000-01	5-11	4-4	1-7	6th, West	#6 West
2001-02	5-11	3-5	2-6	6th, West	#6 West
2002-03	10-6	7-1	3-5	3rd (tie), West	#3 West
2003-04	10-6	6-2	4-4	5th (tie)	#6
2004-05	4-12	3-5	1-7	9th (tie)	#10
2005-06	9-7	5-3	4-4	7th	#7
2006-07	4-12	4-4	8-0	13th	DNQ
2007-08	7-11	4-5	3-6	11th	#11
2008-09	7-11	4-5	3-6	11th (tie)	#11
2009-10	9-9	6-3	3-6	9th (tie)	#10
2010-11	7-11	4-5	3-6	12th	#12
2011-12	8-10	6-3	2-7	9th (tie)	#10
2012-13	3-15	2-7	1-8	12th (tie)	#12
2013-14	6-12	3-6	3-6	8th	#8
2014-15	6-12	4-5	2-7	7th (tie)	#8

# **2014-15 RESULTS (16-15, 6-12 BIG EAST)** (HOME: 10-5/AWAY: 3-9/NEUTRAL: 3-1)

				Attendance	High Scorer/Rebounder
NOVEMBI	ER				
16		Mercer	W, 63-47	7,075	Mobley 19/Mobley 9
	Jam,	U.S. Virgin Islands			
21	VS.	Nevada	W, 68-60	1,351	Gibbs 15/Delgado 9
22	VS.	Gardner Webb	W, 85-67	2,004	Gibbs 16/Delgado 11
24		Illinois State	W, 84-80	2,955	Gibbs 40/Two with 7
29		George Washington	W, 58-54	7,774	Whitehead 15, Delgado 10
DECEMBI	ER				
2		Mount St. Mary's	W, 78-55	5,912	Carrington 16/Delgado 9
6		Rutgers	W, 81-54	8,710	Whitehead 25/Delgado 13
9	at	Wichita State	L, 77-68	10,506	Whitehead 23/Delgado 7
14		Saint Peter's	W, 67-52	6,502	Mobley 21/Delgado 12
18	at	South Florida	W, 89-69	3,330	Delgado 16/Delgado 6
21	at	Georgia	L, 65-47	7,556	Three with 8/Three with 5
27		Maine WG	W, 72-43	1,833	Gibbs 18/Rodriguez 7
31	VS.	ST. JOHN'S	W, 78-67	9,183	Gibbs 25/Delgado 12
JANUARY					
3		VILLANOVA	W, 66-61 ot	10,701	Gibbs 20/Rodriguez 11
7	at	XAVIER	L, 69-58	10,250	Delgado 12/Rodriguez 7
10	at	CREIGHTON	W, 68-67	17,397	Gibbs 22/Mobley 13
13		BUTLER	L, 79-75 ot	7,574	Gibbs 30/Delgado 15
22		DE PAUL	L, 64-60	7,743	Delgado 19/Delgado 19
25	at	BUTLER	L, 77-57	8,823	Mobley 15/Delgado 7
28	at	MARQUETTE	W, 80-70	14,917	Gibbs 24/Delgado 11
31		XAVIER	W, 90-82	8,205	Gibbs 22/Two with 7
FEBRUAF	RY				
3	at	DE PAUL	L, 75-62	5,431	Gibbs 21/Delgado 7
7		MARQUETTE	L, 57-54	8,566	Gibbs 16/Delgado 12
10		GEORGETOWN	L, 86-67	8,357	Gibbs 17/Delgado 15
14	at	PROVIDENCE	L, 69-62	12,120	Whitehead 20/Delgado 15
16	at	VILLANOVA	L, 80-54	6,500	Whitehead 15/Two with 7
21	at	ST. JOHN'S CA	L, 85-72	5,602	Whitehead 19/Delgado 13
28		CREIGHTON	W, 67-66	8,507	Karlis 14/Delgado 11
MARCH					
4		PROVIDENCE	L, 79-66	7,162	Two with 13/Delgado 7
7	at	GEORGETOWN	L, 73-67	14,392	Gibbs 22/Delgado 13
11	VS.	CREIGHTON (BET)	L, 78-56	12,588	Whitehead 12/Delgado 7

<sup>&</sup>lt;sup>WG</sup> Walsh Gymnasium

(BET) BIG EAST Tournament

CARLLR	TFWNFV2
Points	

CAREER LEADERS	
Points Terry Dehere, 1989-93 Nick Werkman, 1961-64 Jeremy Hazell, 2007-11 Greg Tynes, 1974-78 Dan Callandrillo, 1978-82 Andre McCloud, 1982-86 Mark Bryant, 1984-88 Andre Barrett, 2000-04 Walter Dukes, 1950-53 Ken House, 1969-72	Total-Avg. 2494-19.5 2273-32.0 2146-18.8 2059-18.7 1985-18.4 1976-16.9 1906-16.2 1861-15.3 1789-19.9 1670-21.7
Rebounds Walter Dukes, 1950-53 Glenn Mosley, 1973-77 Ken House, 1969-72 Nick Werkman, 1961-64 Herb Pope, 2009-12 Mark Bryant, 1984-88 Richie Dec, 1962-65 Adrian Griffin, 1992-96 Kelly Whitney, 2002-06 Richie Long, 1953-56	Total-Avg. 1697-18.9 1263-15.2 1149-14.9 1036-14.6 922-9.7 912-7.7 830-11.4 803-6.3 763-6.8 749-10.1
Assists Shaheen Holloway, 1996-00 Andre Barrett, 2000-04 Eugene Harvey, 2006-10 Jordan Theodore, 2008-12 Gerald Greene, 1985-89 John Morton, 1985-89 Richie Regan, 1950-53 Sonny Sunkett, 1961-64 Danny Hurley, 1991-96 Nick Galis, 1975-79	Total 681 662 576 541 528 452 443 439 437 410
Steals Dan Callandrillo, 1978-82 Paul Gause, 2005-09 Shaheen Holloway, 1996-00 Fuquan Edwin, 2010 - John Morton, 1985-89 Adrian Griffin, 1992-96 Eugene Harvey, 2006-10 Levell Sanders, 1994-98 Jeremy Hazell, 2007-11 Jordan Theodore, 2008-12 (records first tabulated in 1976-77)	Total 260 256 231 218 207 207 203 202 191 180
Blocked Shots Samuel Dalembert, 1999-01 Howard McNeil, 1978-82 Herb Pope, 2009-12 John Garcia, 2006-10 Ramon Ramos, 1985-89 Eddie Griffin, 2000-01 Glen Mosley, 1973-77 Anthony Avent, 1988-91 Arturas Karnishovas, 1990-94 Luther Wright, 1991-93 (records first tabulated in 1976-77)	Total 167 156 153 149 146 133 125 121 118

<sup>&</sup>lt;sup>CA</sup> Carnesecca Arena





#### **QUICK FACTS**

Location: Villanova, PA **Enrollment:** 6,584 Founded: 1842 Nickname: Wildcats Colors: Blue and White

Home Court: The Pavilion (6,500), Wells Fargo Center (21,000)

#### **COACHING STAFF**

**Head Coach** 

Jay Wright (Bucknell '83) Office Phone: (610) 519-4140

**Associate Head Coach** 

Baker Dunleavy (Villanova '96)

**Assistant Coaches** 

Ashley Howard (Drexel '03) Kyle Neptune (Lehigh '07)

## **ADMINISTRATION**

President

Rev. Peter Donohue, O.S.A.

**Director of Athletics** 

Mark Jackson

Athletics Phone: (610) 519-4110

## **Director of Athletic Communications**

Mike Sheridan

Office Phone: (610) 519-4145 Cell Phone: (610) 999-7558

Email: michael.sheridan@villanova.edu



## 2015-16 SCHEDULE

NUV	EMBER	
13	Fairleigh Dickinson (FS2)	7:00
Gav	itt Tipoff Games	
17	Nebraska (FS1)	8:30
NIT.	Season Tip-Off	
20	East Tennessee State (FS2)	7:00
22	Akron (FS1)	4:30
26	vs. Stanford <sup>BC</sup> (ESPN2)	4:30
27	Georgia Tech/Arkansas <sup>BC</sup>	3:00
DEC	EMBER	
2	at St. Joseph's	TBC
7	vs. Oklahoma (FS1)	7:00
13	LaSalle (FS1)	
19	at Virginia (ESPN2)	
22	Delaware (FS1)	
28	Penn (FS1)	
31	XAVIER (FS1)	
JANI	UARY	
2	AT CREIGHTON (FS1)	10:00
6	SETON HALL (FS1)	
10	AT BUTLER (FS1)	
13	MARQUETTE (FS1)	
16	AT GEORGETOWN (CBS)	
20	AT SETON HALL (CBSSN)	9.00
23	PROVIDENCE WF (FOX)	Noor
31	AT ST. JOHN'S MSG (FOX)	Noor
Feh	ruary	
3	CREIGHTON (CBSSN)	8.00
6	AT PROVIDENCE (FS1)	
9	AT DEPAUL (FS1)	8.30
13	ST. JOHN'S WF (CBSSN)	8 
17	at Temple	
20	BUTLER (FOX)	2.30
24	AT XAVIER (FS1)	
27	AT MARQUETTE (FOX)	2:00
MAR	ACH .	
1	DEPAUL (FS1)	7.00
5	GEORGETOWN WF (FOX)	
J	GEORGETOWN (10/1)	14001

## BC Barclays Center; MSG Madison Square Garden; WF Wells Fargo Center

## **WILDCATS PREVIEW**

#### The Big Picture

The Wildcats are coming off a 33-3 season, a No. 2 ranking in the final AP poll, and BIG EAST regular-season and Tournament championships. The 33 wins were the most in school history. Villanova has posted consecutive 16-2 records in the last two years of league play. Coach Jay Wright won his second straight BIG EAST Coach of the Year award and his fourth overall. The Wildcats have only two starters returning for 2015-16, but they appear to have some important reserves ready to assume larger roles to go along with a few heralded freshmen.

#### Who's Back:

Senior Ryan Arcidiacono returns after sharing BIG EAST Player of the Year honors with Providence's Kris Dunn last year. Arcidiacono averaged 10.1 points and was second in the BIG EAST in assist/turnover ratio at 2.7. He's been the team captain since the middle of his freshman season. Forward Daniel Ochefu, another senior, averaged 9.2 points and 8.5 rebounds in only 24.0 minutes per contest. He shot 64.4 percent from the floor. Junior guard Josh Hart was the BIG EAST Sixth Man of the Year after averaging 10.1 points and 4.5 rebounds. He also won the Dave Gavitt Trophy as the Most Outstanding Player in the BIG EAST Tournament. Guard Phil Booth was a capable reserve with a 5.8 scoring mark. Forward Kris

Jenkins, a 6-6 junior, averaged 6.3 points in 18.6 minutes per game. Forward Darryl Reynolds and redshirt freshman Mikal Bridges will be looking to increase their playing time.

## Who's Gone:

Darrun Hilliard, a three-year starter, will be missed. A unanimous All-BIG EAST Team selection, the 6-6 guard averaged a team-leading 14.3 points which included 79 3-pointers. Forward JayVaughn Pinkston was a force inside and a four-year starter. He averaged 9.7 points and 5.4 rebounds last season. Guard Dylan Ennis averaged 9.7 points and 3.7 rebounds while starting all 36 games. He departed as a graduate transfer to Oregon.

#### Storylines:

The Wildcats appear poised for another outstanding season. In addition to some top reserves from last year stepping into more significant roles, the Wildcats have some freshmen who could make an immediate impact. Jalen Brunson, who helped the USA Basketball U-19 team win a gold medal at the World Championships over the summer, is expected to make a strong run at the open guard slot. Six-nine Tim Delaney and 6-5 guard Donte DiVincenzo are also pushing to be noticed. Villanova will be aiming for its third straight outright BIG EAST regular season title.

20	14-15 STATIST	'IC	5				TOTAL			3-PTS					RE	BOUN	IDS									
##	Player	GP	GS	Min	Avg	FG	FGA	Pct	3FG	FGA	Pct	FT	FTA	Pct	Off	Def	Tot	Avg	PF	F0	Α	T0	Blk	Stl	Pts	Avg
04	HILLIARD, Darrun	35	35	1007	28.8	170	386	.440	79	204	.387	82	103	.796	16	93	109	3.1	78	2	74	42	12	63	501	14.3
	Conference-Only	18	18	523	29.1	89	200	.445	48	116	.414	52	64	.813	9	55	64	3.6	48	1	34	25	8	30	278	15.4
03	HART, Josh	36	2	917	25.5	124	241	.515	52	112	.464	65	97	.670	65	96	161	4.5	76	1	53	38	14	40	365	10.1
	Conference-Only	18	1	441	24.5	55	127	.433	28	67	.418	26	39	.667	28	42	70	3.9	42	1	18	15	6	14	164	9.1
15	ARCIDIACONO, Ryan	36	36	1095	30.4	109	277	.394	55	148	.372	91	112	.813	10	52	62	1.7	64	0	129	48	2	40	364	10.1
	Conference-Only	18	18	568	31.6	66	145	.455	40	90	.444	61	72	.847	5	28	33	1.8	31	0	64	32	2	13	233	12.9
31	ENNIS, Dylan	36	36	1013	28.1	123	295	.417	58	160	.363	52	84	.619	33	99	132	3.7	78	1	126	64	16	35	356	9.9
	Conference-Only	18	18	488	27.1	51	128	.398	27	76	.355	24	40	.600	15	49	64	3.6	44	0	66	33	11	18	153	8.5
22	PINKSTON, JayVaughn	36	36	933	25.9	102	225	.453	0	6	.000	146	188	.777	70	124	194	5.4	76	0	41	60	29	29	350	9.7
	Conference-Only	18	18	470	26.1	52	105	.495	0	2	.000	71	93	.763	34	58	92	5.1	35	0	19	28	13	13	175	9.7
23	OCHEFU, Daniel	36	34	864	24.0	130	202	.644	0	0	.000	72	104	.692	95	210	305	8.5	76	1	55	66	50	31	332	9.2
	Conference-Only	18	16	438	24.3	60	90	.667	0	0	.000	35	55	.636	51	108	159	8.8	38	1	30	30	22	17	155	8.6
02	JENKINS, Kris	36	1	668	18.6	67	161	.416	48	129	.372	46	59	.780	16	57	73	2.0	59	0	34	21	8	23	228	6.3
	Conference-Only	18	1	336	18.7	27	71	.380	23	59	.390	29	36	.806	10	30	40	2.2	30	0	21	11	3	5	106	5.9
05	BOOTH, Phil	36	0	521	14.5	72	128	.563	32	66	.485	34	46	.739	9	46	55	1.5	52	1	51	27	1	10	210	5.8
	Conference-Only	18	0	281	15.6	37	75	.493	13	35	.371	17	22	.773	6	27	33	1.8	24	0	33	14	0	8	104	5.8
14	REYNOLDS, Darryl	27	0	145	5.4	15	21	.714	0	0	.000	8	20	.400	10	21	31	1.1	27	1	5	9	14	4	38	1.4
	Conference-Only	12	0	45	3.8	3	5	.600	0	0	.000	3	8	.375	2	6	8	0.7	7	0	2	3	3	0	9	8.0
52	RAFFERTY, Kevin	15	0	27	1.8	2	3	.667	0	1	.000	0	2	.000	0	4	4	0.3	4	0	0	0	0	0	4	0.3
	Conference-Only	6	0	11	1.8	0	0	.000	0	0	.000	0	2	.000	0	2	2	0.3	2	0	0	0	0	0	0	0.0
20	FARRELL, Patrick	15	0	27	1.8	1	5	.200	1	5	.200	0	0	.000	0	3	3	0.2	1	0	1	3	0	2	3	0.2
	Conference-Only	6	0	10	1.7	0	2	.000	0	2	.000	0	0	.000	0	0	0	0.0	0	0	0	0	0	2	0	0.0
00	LOWE, Henry	16	0	33	2.1	1	7	.143	1	6	.167	0	0	.000	0	2	2	0.1	3	0	1	0	0	1	3	0.2
	Conference-Only	7	0	14	2.0	1	4	.250	1	3	.333	0	0	.000	0	1	1	0.1	3	0	0	0	0	1	3	0.4
	TEAM														47	57	104	2.9	2			4				
	Conference-Only														23	29	52	2.9	1			2				
	Total	36				916	1951	.470	326	837	.389	596	815	.731	371	864	1235		596	7	570	382	146	278	2754	76.5
	Conference-Only	18				441	952	.463	180	450	.400	318	431	.738	183	435	618	34.3	305	3	287	193	68	121	1380	76.7
	Opponents	36				797	1964	.406	193	632	.305	406		.680	392	771		32.3	702	-	430	508	96		2193	60.9
	Conference-Only	18				409	998	.410	111	337	.329	221	310	.713	200	378	578	32.1	351	8	219	224	56	105	1150	63.9

No.	Name	Pos.	Ht.	Wt.	Yr.	Hometown/Previous School
15	Ryan Arcidiacono	G	Sr.	6-3	195	Langhorne, Pa./Neshaminy
5	Phil Booth	G	So.	6-3	185	Baltimore, Md./Mt. St. Joseph
25	Mikal Bridges	F/G	Fr.	6-7	191	Malvern, Pa./Great Valley
1	Jalen Brunson	G	Fr.	6-2	199	Lincolnshire, III./Adlai Stevenson
34	Tim Delaney	F	Fr.	6-9	230	Mullica Hill, N.J./Blair Academy
10	Donte DiVicenzo	G	Fr.	6-5	200	Wilmington, Del./Salesianum
20	Patrick Farrell	F	Sr.	6-5	200	Rockville Centre, N.Y./Chaminade
3	Josh Hart	G	Jr.	6-5	205	Silver Spring, Md./Sidwell Friends
2	Kris Jenkins	F	Jr.	6-6	240	Upper Marlboro, N.J./Gonzaga
0	Henry Lowe	G	Sr.	5-11	185	New York, N.Y./The Dalton School
23	Daniel Ochefu	F	Sr.	6-11	245	Baltimore, Md./Downingtown East
52	Kevin Rafferty	F	Sr.	6-8	215	Malvern, Pa./Malvern Prep
45	Darryl Reynolds	F	Jr.	6-8	230	Philadelphia, Pa./Worcester Academy (Mass.)

## **2015-16 NEWCOMERS**

Mikal Bridges, F/G, Fr., 6-7, 191 Malvern, Pa./Great Valley

• Was a redshirt in 2014-15.

## Jalen Brunson, G, Fr., 6-2, 199 Lincolnshire, III./Adlai Stevenson

• Led USA Basketball's U19 to gold medal at World Championships.


## Tim Delaney, G, Fr., 6-9, 230 Mullica Hill, N.J./Blair Academy

• Was named first team All-Group 1 as a junior at Pitman after leading team to Group I N.J. state crown. He scored 1,598 career points in three years there.

## Donte DiVicenzo, G, Fr., 6-5, 200 Wilmington, Del./Salesianum

• Was named Delaware Boys Basketball State Player of the Year as a senior. He helped his team win two straight state titles.





## HEAD COACH JAY WRIGHT

Hired at Villanova: March 27, 2001

Coaching File: Head coach, Hofstra (1994-01); Assistant coach, UNLV (1992-94); Assistant coach, Villanova (1987-92); Assistant coach, Drexel (1986-87); Assistant coach, Rochester (1984-86).

Highlights: 2015 NCAA Third Round; BIG EAST Coach of the Year; Has won BIG EAST Coach of the Year honors in 2015, '14, '09, '06; 2014 NCAA Third Round; 2013 NCAA; 2011 NCAA; 2010 NCAA Second Round; 2009 NCAA Final Four; 2008

NCAA Sweet 16; 2007 NCAA; Was head coach of USA Basketball team that placed fifth in the 2007 Pan American Games in Brazil. 2006 NCAA Elite Eight; 2005 NCAA Sweet 16; Was the head coach of the USA Basketball squad that won the gold medal at the World University Games in Turkey; 2004 NIT quarterfinals; 2003 NIT; 2002 NIT quarterfinals; 2001 NCAA; 2000 NCAA; America East Coach of the Year in 2000 and '99; 1999 NIT; Hofstra was 72-22 over his last three seasons.

Playing file: A four-year letterman at Bucknell.

Education: B.S, Bucknell, 1983. Majored in economics and sociology.

**Personal:** Born 12-24-61. He and his wife Patty have three children: Taylor, Collin and Reilly.

#### **WRIGHT'S RECORD**

Career Record (21 years)	319-152 (.677)
BIG EAST Regular Season Record (14 years)	13-13 (.500)
NCAA Record (12 appearances)	

## **YEAR-BY-YEAR**

		Overall	Conference	Conf. Tourn	. Postseason
1994-95	Hofstra	10-18	5-11/9th	1-1	
1995-96	Hofstra	8-19	5-12/T7th	0-1	
1996-97	Hofstra	12-15	9-9/4th	0-1	
1997-98	Hofstra	19-12	11-7/T3rd	1-1	
1998-99	Hofstra	22-10	14-4/3rd	1-1	0-1 NIT
1999-00	Hofstra	24-7	16-2/1st	3-0/1st	0-1 NCAA
2000-01	Hofstra	26-5	16-2/1st	3-0/1st	0-1 NCAA
2001-02	Villanova	19-13	7-9/5th East	1-1	2-1 NIT
2002-03	Villanova	15-16	8-8/T3rd East	0-1	0-1 NIT
2003-04	Villanova	18-17	6-10/11th	2-1	2-1 NIT
2004-05	Villanova	24-8	11-5/T3rd	1-1	2-1 NCAA
2005-06	Villanova	28-5	14-2/T1st	1-1	3-1 NCAA
2006-07	Villanova	22-11	9-7/7th	1-1	0-1 NCAA
2007-08	Villanova	22-13	9-9/T8th	1-1	2-1 NCAA
2008-09	Villanova	30-8	13-5/4th	1-1	4-1 NCAA/Final 4
2009-10	Villanova	25-8	13-5/T2nd	0-1	1-1 NCAA
2010-11	Villanova	21-12	9-9/T9th	0-1	0-1 NCAA
2011-12	Villanova	13-19	5-13/T13th	1-1	
2012-13	Villanova	20-14	10-8/T7th	1-1	0-1 NCAA
2013-14	Villanova	29-5	16-2/1st	0-1	1-1 NCAA
2014-15	Villanova	33-3	16-2/1st	3-0/1st	1-1 NCAA

## **REGULAR SEASON GAMES**

Home Record: 203-91

Best Home Record: 9-0 in 2014-15, 8-0 in 1982-83

**Worst Home Record:** 1-8 in 1992-93

Most Consecutive Home Wins: 15 over 1994-95/95-96 seasons

& over 2013-14/14-15 seasons

Most Consecutive Home Losses: 6 over 1992-93/93-94 seasons

Road Record: 140-154

Best Road Record: 8-1 in 2013-14 Worst Road Record: 1-7 in 1988-89

Most Consecutive Road Wins: 6 in 2005-06, 2013-14 and 2014-15

Most Consecutive Road Losses: 6 in 1986-87 and 2001-02

**Longest Winning Streak:** 12 games in 2014-15 **Longest Losing Streak:** 7 games in 1992-93

## **BIG EAST REGULAR SEASON RESULTS**

Year	Won-Lost	Home	Away	Finish	Championship Seed
1980-81	8-6	5-2	3-4	3rd (3 tied)	#4
1981-82	11-3	6-1	5-2	1st	#1
1982-83	12-4	8-0	4-4	1st (3 tied)	#2
1983-84	12-4	6-2	6-2	2nd (tie)	#3
1984-85	9-7	6-2	3-5	3rd (tie)	#4
1985-86	10-6	6-2	4-4	4th	#4
1986-87	6-10	4-4	2-6	6th	#6
1987-88	9-7	6-2	3-5	3rd (tie)	#4
1988-89	7-9	6-2	1-7	5th (tie)	#5
1989-90	8-8	4-4	4-4	5th (tie)	#5
1990-91	7-9	4-4	3-5	7th (tie)	#8
1991-92	11-7	7-2	4-5	4th	#4
1992-93	3-15	1-8	2-7	10th	#10
1993-94	10-8	5-4	5-4	4th (tie)	#5
1994-95	14-4	8-1	6-3	2nd	#2
1995-96	14-4	8-1	6-3	2nd, BE 6	#3
1996-97	12-6	7-2	5-4	1st, BE 6	#1
1997-98	8-10	5-4	3-6	4th, BE 6	#7
1998-99	10-8	7-2	3-6	4th (tie)	#4
1999-00	8-8	6-2	2-6	6th (tie)	#6
2000-01	8-8	5-3	3-5	3rd (tie), East	#5 East
2001-02	7-9	5-3	2-6	5th, East	#5 East
2002-03	8-8	5-3	3-5	3rd (tie), East	#4 East
2003-04	6-10	3-5	3-5	11th	#11
2004-05	11-5	6-2	5-3	3rd (tie)	#4
2005-06	14-2	7-1	7-1	1st (tie)	#2
2006-07	9-7	5-3	4-4	7th (tie)	#9
2007-08	9-9	6-3	3-6	T-8th	#8
2008-09	13-5	7-2	6-3	4th	#4
2009-10	13-5	7-2	6-3	2nd (tie)	#4
2010-11	9-9	5-4	4-5	9th (tie)	#10
2011-12	5-13	3-6	2-7	13th (tie)	#14
2012-13	10-8	7-2	3-6	7th (tie)	#7
2013-14	16-2	8-1	8-1	1st	#1
2014-15	16-2	9-0	7-2	1st	#1

# **2014-15 RESULTS (33-3, 16-2 BIG EAST)** (HOME: 17-0/AWAY: 9-2, NEUTRAL: 7-1)

NOVEMBER	
14 Lehigh PPL W, 77-66 8,751 Ennis 19/Arc	
	5/Ochefu 9
	Ochefu 14
24 vs. VCU <sup>BC</sup> W, 77-53 8,465 Pinkston 15	5/Ochefu 9
	Pinkston 9
30 Delaware WF W, 78-47 11,289 Jenkins 13/	Two with 6
DECEMBER	
3 at La Salle W, 84-70 3,400 Two with 19	5/Ochefu 8
6 Saint Joseph's W, 74-46 6,500 Hart	12/Hart 8
Jimmy V Classic	
9 vs. Illinois MSG W, 73-59 11,617 Ennis	18/Hart 7
	20/Hart 7
20 Syracuse WF W, 82-77 ot 18,369 Pinkston 25/P	inkston 10
	Ochefu 10
31 BUTLER W, 67-55 6,500 Arcidiacono 1	
JANUARY	
3 at SETON HALL L, 66-61 ot 10,701 Ochefu 19/	Ochefu 24
6 at ST. JOHN'S MSG W, 90-72 8,565 Hilliard 21/	Ochefu 13
	/Jenkins 7
14 XAVIER W, 88-75 6,500 Arcidiacond	18/Hart 7
17 at Pennsylvania W, 62-47 8,722 Ochefu 21/	
19 at GEORGETOWN L, 78-58 13,872 Arcidiacono 16/Th	
· · · · · · · · · · · · · · · · · · ·	4/Ochefu 8
31 at DE PAUL W, 68-55 7,532 Arcidiacono 18/	
FEBRUARY	
4 MARQUETTE WF W, 70-52 13,313 Arcidiacono 18	3/Ochefu 9
7 GEORGETOWN WF W, 69-53 20,587 Hilliard 15/	Pinkston 8
11 at PROVIDENCE W, 74-68 12,410 Arcidiacono 20	
	/Hilliard 8
16 SETON HALL W, 80-54 6,500 Hilliard 18/	
21 at MARQUETTE W, 87-76 17,961 Hilliard 17/	
24 PROVIDENCE W, 89-61 6,500 Hilliard 24/	
	6/Ochefu 8
	.,
MARCH	2/0   1 0
3 at CREIGHTON W, 76-72 16,337 Arcidiacono 23	
· · · · · · · · · · · · · · · · · · ·	1/0chefu 9
	0/0chefu 7
	Ochefu 13
·	Two with 7
7	6/Ochefu 9
21 vs. NC State (NCAA) L, 71-68 18,762 Hilliard 27/	'Ochetu 11

PPL Arena, Allentown, PA; BC Barclays Center; MSG Madison Square Garden; WF Wells Fargo Center (BET) BIG EAST Tournament

## **BIG EAST CHAMPIONSHIP RESULTS (1980-2015)**

vs.	Won	Lost	VS.	Won	Lost	vs.	Won	Lost
Boston College	3	3	Miami	0	0	USF	0	2
Cincinnati	0	0	Notre Dame	0	0	Syracuse	4	8
Connecticut	3	2	Pittsburgh	6	2	Virginia Tech	0	0
DePaul	1	0	Providence	7	1	West Virginia	2	1
Georgetown	0	5	Rutgers	2	0	Xavier	1	0
Louisville	0	2	St. John's	3	4	Total	36	33
Marquette	2	1	Seton Hall	2	2			

REER	

CAREER LEADERS	
Points Kerry Kittles, 1992-96 Scottie Reynolds, 2006-10 Keith Herron, 1974-78 Bob Schafer, 1951-55 Doug West, 1985-89 Howard Porter, 1968-71	Total-Avg. 2243-18.0 2222-16.0 2170-18.5 2094-18.9 2037-14.8 2026-22.8
Allan Ray, 2002-06 John Pinone, 1979-83 Randy Foye, 2002-06 Ed Pinckney, 1981-85	2025-15.6 2024-16.1 1966-15.0 1865-14.4
Rebounds Howard Porter, 1968-71 Jim Washington, 1962-65 Jack Devine, 1951-55 Ed Pinckney, 1981-85 Harold Pressley, 1982-86 Jason Lawson, 1992-97 Jim Mooney, 1950-53 Brooks Sales, 1998-02 John Pinone, 1979-83 Mouphtaou Yarou, 2009-13	Total-Avg. 1317-14.8 1194-14.0 1181-10.5 1107-8.6 1016-7.5 908-6.9 1010 858-7.5 837-6.6 836-7.0
Assists Kenny Wilson, 1985-89 Stewart Granger, 1979-83 Alvin Williams, 1993-97 Chris Ford, 1969-72 Rory Sparrow, 1976-80 Scottie Reynolds, 2006-10 Corey Fisher, 2007-11 Joe Rogers, 1973-77 Gary McLain, 1981-85 John Celestand, 1995-99 (records first tabulated in 1970-71)	Total 627 595 553 507 495 482 481 474 456 450
Steals Kerry Kittles, 1992-96 Harold Pressley, 1982-86 Scottie Reynolds, 2006-10 Gary Massey, 1985-89 Alvin Williams, 1993-97 Randy Foye, 2002-06 Ed Pinckney, 1981-85 Lance Miller, 1989-93 Chris Walker, 1988-92 Jonathan Haynes, 1991-95 Corey Fisher, 2007-11 (records first tabulated in 1980-81)	Total 279 213 207 204 200 198 196 187 185 177
Blocked Shots Jason Lawson, 1993-97 Tom Greis, 1986-90 Ed Pinckney, 1981-85 Malik Allen, 1996-00 Jason Fraser, 2002-2006 Harold Pressley, 1982-86 Will Sheridan, 2003-07 Daniel Ochefu, 2012- Dante Cunningham, 2005-09 Brooks Sales, 1998-02 (records first tabulated in 1980-81)	Total 375 273 253 191 172 152 146 125 117





#### **QUICK FACTS**

Location: Cincinnati, OH Enrollment: 4,485 Founded: 1831 Nickname: Musketeers

**Colors:** Navy Blue, Gray and White **Home Court:** Cintas Center (10,250)

#### **COACHING STAFF**

**Head Coach** 

Chris Mack (Xavier, '92) Office Phone: (513) 745-3417

**Associate Head Coach** 

Travis Steele (Butler '04)

**Assistant Coaches** 

Mike Pegues (Delaware '00) Luke Murray (Fairfield '07)

#### **ADMINISTRATION**

President

Michael J. Graham, S.J.

**Director of Athletics** 

**Greg Christopher** 

Athletics Phone: (513) 745-3417

#### Associate AD/Communications

Tom Eiser

Office (513) 745-3124 Home (513) 382-5565 e-mail eiser@xavier.edu



### 2015-16 SCHEDULE

20	10-10 30111110111	
	EMBER	
13	Miami (Oh.) (FS2)	
17	Missouri (FS1)	6:30
	itt Tipoff Games	
20	at Michigan	TBL
23	Northern Kentucky (FS1)	6:30
	ocare Invitational	
26	Alabama (ESPN2)	
27	Wichita St. /USC (ESPNU)	
29	TBD	TBL
DEC	EMBER	
5	Western Kentucky (FS1)	8:30
8	Wright State (FS1)	7:00
12	Cincinnati (FOX)	5:30
19	Auburn (FS1)	Noor
22	at Wake Forest (ACCDN)	
31	AT VILLANOVA (FS1)	Noor
JANU	JARY	
2	BUTLER (FS1)	1:00
6	AT ST. JOHN'S (FS1)	9:00
12	DEPAUL (FS1)	6:30
16	AT MARQUETTE (FS1)	
19	GEORGETOWN (FS1)	8:30
23S	ETON HALL (FSN)	
26	AT PROVIDENCE (FS1)	
30	AT DEPAUL (CBSSN)	2:00
FEB	RUARY	
3	ST. JOHN'S (FS1)	6:30
6	MARQUETTE (FS1)	Noor
9	AT CREIGHTON (CBSSN)	
13	AT BUTLER (FOX)	2:30
17	PROVIDENCE (FS1)	8:30
20	AT GEORGETOWN (FOX)	
24	VILLANOVA (FS1)	7:00
28	AT SETON HALL (FS1)	12:30
MAR		
5	CREIGHTON (FOX/FSN)	2:30

## **MUSKETEERS PREVIEW**

## The Big Picture

The 2014-15 Musketeer season ended in the Sweet 16 round of the NCAA Tournament, an impressive accomplishment, though certainly not unfamiliar territory for the program. Xavier has made the Sweet 16 five times in the last eight seasons, one of only nine teams that have done that in Division I. The Musketeers finished 23-14 overall, 9-9 in BIG EAST play and reached the championship game of the BIG EAST Tournament. Coach Chris Mack's 2015-16 squad includes three returning starters and seven other returnees to go along with three newcomers.

## Who's Back:

Sophomore Trevon Bluiett, a BIG EAST All-Rookie Team pick last year, is the team's top returning scorer at 11.0 ppg. The other returning starters are seniors, 6-4 guard Remy Abell and 6-10 forward James Farr. Abell averaged 8.4 points and played outstanding defense. Farr, an effective rebounder, averaged 4.2 points and 5.3 boards. Junior Myles Davis figures to take the open starting spot at guard after averaging 10.6 points last season. He also led the BIG EAST in free throw shooting, making 87.2 percent. Jalen Reynolds, a 6-10 junior forward, averaged 9.9 points and 6.1 rebounds. He finished strong last season, making the BIG EAST All-Tournament Team and averaging 12.0 ppg in six postseason games. Six-five

guard J.P. Macura is a good perimeter shooter who averaged 5.4 points as a freshman. Classmates Larry Austin, Jr., a guard, and 6-10 Sean O'Mara showed promise.

## Who's Gone:

Center Matt Stainbrook and guard Dee Davis, the only returning starters on last year's team, have graduated. Stainbrook, an All-BIG EAST Second Team pick, led the team with a 12.3 scoring average and a 6.9 rebounding mark. Davis was the savvy point guard who averaged 9.9 points and ranked second in the BIG EAST in assists with a 6.0 mark.

## Storylines:

Mack wants his squad to continue its share-the-ball mentality, but get stronger overall on the defensive end. Last year, the Musketeers ranked 10th nationally in assists with a 16.1 average and tied for fourth in the BIG EAST in scoring defense, allowing 68.8 points. Xavier traditionally leans on its seniors for leadership and Mack expects Abell and Farr to show the way. Three newcomers hope to see some significant playing time, though it will probably be as reserves. Guard Edmond Sumner and forward Makinde London are both redshirt freshmen who benefitted from a year of practice with the team. Forward Kaiser Gates, a 6-8 forward, brings all-around skills.r.

20	14-15 STATIST	CIC	5				TOTAL			3-PTS					RE	BOUN	IDS									
##	Player	GP	GS	Min	Avg	FG	FGA	Pct	3FG	FGA	Pct	FT	FTA	Pct	Off	Def	Tot	Avg	PF	F0	Α	T0	Blk	Stl	Pts	Avg
40	STAINBROOK, Matt	37	37	987	26.7	173	282	.613	1	5	.200	107	140	.764	73	184	257	6.9	93	3	89	73	24	22	454	12.3
	Conference-Only	18	18	467	25.9	78	131	.595	0	2	.000	52	65	.800	36	80	116	6.4	47	1	48	34	9	7	208	11.6
05	BLUIETT, Trevon	37	32	1051	28.4	133	315	.422	45	138	.326	97	130	.746	52	104	156	4.2	83	4	71	51	2	23	408	11.0
	Conference-Only	18	13	532	29.6	70	166	.422	21	71	.296	54	75	.720	31	51	82	4.6	43	3	33	24	1	9	215	11.9
15	DAVIS, Myles	36	12	967	26.9	109	277	.394	63	164	.384	102	117	.872	11	77	88	2.4	67	0	77	49	0	32	383	10.6
	Conference-Only	18	11	535	29.7	57	155	.368	28	84	.333	68	77	.883	5	41	46	2.6	40	0	46	24	0	23	210	11.7
01	REYNOLDS, Jalen	37	3	750	20.3	152	246	.618	0	1	.000	63	95	.663	69	155	224	6.1	115	4	13	44	36	21	367	9.9
	Conference-Only	18	3	376	20.9	77	120	.642	0	0	.000	32	48	.667	37	88	125	6.9	56	3	7	28	18	14	186	10.3
11	DAVIS, Dee	37	37	1216	32.9	111	275	.404	35	109	.321	75	104		12	78	90	2.4	88	1	221	89	1	48	332	9.0
	Conference-Only	18	18	619	34.4	43	129	.333	10	49	.204	34	50	.680	9	40	49	2.7	46	0	119	45	0	17	130	7.2
10	ABELL, Remy	37	34	1020	27.6	108	221	.489	39	95	.411	57	80	.713	12	63	75	2.0	45	0	46	33	3	22	312	8.4
	Conference-Only	18	15	488	27.1	47	106	.443	23	51	.451	26	34	.765	3	37	40	2.2	27	0	13	21	2	12	143	7.9
55	MACURA, J.P.	35	3	462	13.2	62	150	.413	32	95	.337	32	42	.762	15	27	42	1.2	50	0	22	33	3	26	188	5.4
	Conference-Only	18	2	267	14.8	30	77	.390	16	52	.308	15	21	.714	10	15	25	1.4	29	0	12	14	2	12	91	5.1
02	FARR, James	37	26	578	15.6	64	150	.427	13	45	.289	15	32	.469	49	148	197	5.3	64	0	15	39	29	13	156	4.2
	Conference-Only	18	9	215	11.9	28	59	.475	4	14	.286	8	16	.500	15	63	78	4.3	28	0	5	13	12	3	68	3.8
03	RANDOLPH, Brandon	23	0	224	9.7	20	44	.455	6	11	.545	2	6	.333	4	19	23	1.0	13	0	25	12	1	7	48	2.1
	Conference-Only	10	0	47	4.7	4	8	.500	1	3	.333	0	0	.000	1	3	4	0.4	4	0	1	2	0	0	9	0.9
54	O'MARA, Sean	25	0	106	4.2	14	25	.560	0	0	.000	9	19	.474	9	8	17	0.7	16	1	5	4	7	2	37	1.5
	Conference-Only	12	0	39	3.3	4	12	.333	0	0	.000	1	2	.500	3	3	6	0.5	6	0	3	3	5	1	9	8.0
04	SUMNER, Edmond	6	0	40	6.7	2	10	.200	0	3	.000	4	6	.667	2	3	5	8.0	9	0	6	5	0	2	8	1.3
	Conference-Only	0	0	0	0.0	0	0	.000	0	0	.000	0	0	.000	0	0	0	0.0	0	0	0	0	0	0	0	0.0
32	COKER, Kevin	3	0	4	1.3	1	1	1.000	0	0	.000	0	0	.000	0	0	0	0.0	0	0	0	0	0	0	2	0.7
0.0	Conference-Only	1	0	1	1.0	0	0	.000	0	0	.000	0	0	.000	0	0	0	0.0	0	0	0	0	0	0	0	0.0
00	AUSTIN JR., Larry	26	1	111	4.3	7	14	.500	0	0	.000	3	4	.750	1	10	11	0.4	15	0	6	11	0	5	17	0.7
0.4	Conference-Only	13	1	62	4.8	3	9	.333	0	0	.000	2	2	1.000	0	3	3	0.2	9	0	3	4	0	2	8	0.6
24	MITCHELL, Andrew	3	0	4	1.3	0	0	.000	0	0	.000	0	0	.000	0	1	1	0.3	0	0	0	0	0	0	0	0.0
01	Conference-Only	1	0	1	1.0	0	0	.000	0	0	.000	0	0	.000	0	0	0	0.0	0	0	0	0	0	0	0	0.0
21	STAINBROOK, Tim	4	0	5	1.3	0	1	.000	0	0	.000	0	0	.000	1	0	I	0.3	1	0	0	0	0	0	0	0.0
	Conference-Only	1	0	1	1.0	0	1	.000	0	0	.000	0	0	.000	1	0	1	1.0	0	0	0	0	0	0	0	0.0
	TEAM Conference-Only														54 28	41 15	95 43	2.6 2.4	2 1			2				
	Total	37				956	2011	.475	234	666	.351	566	775	.730	364	918	1282	34.6	661	13	596	447	106	223	2712	73.3
	Conference-Only	18				441	973	.453	103	326	.316	292	390	.749	179	439	618	34.3	336	7	290	214	49	100	1277	70.9
	Opponents	37				886	2035	.435	261	756	.345	459	678	.677	345	799	1144	30.9	740	-	485	464	133	245	2492	67.4
	Conference-Only	18				421	964	.437	134	377	.355	263	380	.692	164	403	567	31.5	369	8	242	219	71	113	1239	68.8

No.	Name	Pos.	Ht.	Wt.	Yr.	Hometown/Previous School
10	Remy Abell	Sr.	G	6-4	195	Louisville, Ky./Indiana Univ.
0	Larry Austin, Jr.	So.	G	6-2	174	Springfield, III./Lanphier
5	Trevon Bluiett	So.	G	6-6	215	Indianapolis, Ind./Park Tudor
32	Kevin Coker	Sr.	F	6-6	200	Plainfield, III./Plainfield South
15	Myles Davis	Jr.	G	6-2	195	Plainfield, N.J./Notre Dame Prep (Mass.)
2	James Farr	Sr.	F	6-10	247	Evanston, III./Maine Central Institute
35	Rashid Gaston	Sr.	F	6-9	240	Warren, Ohio/Warren G. Harding
22	Kaiser Gates	Fr.	F	6-8	205	Alpharetta, Ga./St. Francis
13	Makinde London	Fr.	F	6-10	210	Nashville, Tenn./Montverde Academy (Fla.)
55	J.P. Macura	So.	G	6-5	190	Lakeville, Minn./North
54	Sean O'Mara	So.	F/C	6-10	247	Lisle, III./Benet Academy
1	Jalen Reynolds	Jr.	F	6-10	232	Detroit, Mich./Brewster Academy (N.H.)
4	Edmond Sumner	Fr.	G	6-5	170	Detroit, Mich./Country Day
21	Tim Stainbrook	Jr.	F	6-6	200	Bay Village, Ohio/Lakewood St. Edward

## **2015-16 NEWCOMERS**

Kaiser Gates, F, Fr., 6-8, 205 Alpharetta, Ga./St. Francis

- Led his team to two straight Georgia Class A Private School championships.
- Averaged 14.0 points, 7.5 rebounds and 3.9 assists as a senior.

Makinde London, F, Fr., 6-10, 210 Nashville, Tenn./Montverde Academy (Fla.)

- Redshirted in 2014-15.
- Averaged 5.7 points and 2.8 rebounds as a prep senior.

Edmond Sumner, G, Fr., 6-5, 170 Detroit, Mich./Country Day

- Was a redshirt in 2014-15.
- Averaged 19.5 points, 4.5 rebounds, 3.0 assists and 1.9 steals as a prep senior.





## HEAD COACH CHRIS MACK

Hired at Xavier: April 15, 2009

Coaching File: Assistant coach Xavier, 2004-09; Assistant coach Wake Forest, 2001-04. In 10 years as an assistant, nine of his teams made postseason play, including eight in the NCAA Tournament.

Highlights: 2015 NCAA Sweet 16; 2014 NCAA; 2012 NCAA Sweet 16; 2011 NCAA; 2010-11 Atlantic 10 Coach of the Year; Received 2011 Skip Prosser Man of the Year Award from Collegeinsider.com

for basketball success and display of moral integrity; 2010 NCAA Sweet 16; 2009-10 Basketball Times Rookie Coach of the Year; Was first Xavier coach to reach the Sweet 16 in his first or second season:

**Collegiate File:** Two-year captain at Xavier. Played for coach Pete Gillen. Played in the 1993 NCAA Tournament at Xavier. Started his collegiate playing career at Evansville where he played two seasons, including the 1989 NCAA Tournament. Was the 1987-88 Cincinnati Post Metro Player of the Year at St. Xavier H.S. in Cincinnati.

Education: B.A. in Communication Arts (1992), Xavier University.

**Personal:** Native of Cleveland, Ohio; his wife Christi was the Director of Basketball Operations for the Xavier women's basketball team and is a former girls basketball coach at Colerain H.S. in Cincinnati. They have two daughters, Hailee and Lainee. Birthdate: 12-30-69.

## **MACK'S RECORD**

Career Record (six years)	134-71 (.654)
Xavier Record (six years)	134-71 (.654)
BIG EAST Regular Season Record (two years)	19-17 (.528)
BIG EAST Tournament Record (two years)	3-2 (.600)
BIG EAST Overall Record (two years)	22-19 (.537)
NCAA Record (five appearances)	6-5 (.545)
NIT Record	0-0 (.000)

## YEAR-BY-YEAR

		Overall	Conference	Conf. Tourn.	Postseason	
2009-10	Xavier	26-9	14-2/T1st		2-1 NCAA/final 16	
2010-11	Xavier	24-8	15-1/1st		NCAA 0-1	
2011-12	Xavier	23-13	10-6/T3rd		2-1 NCAA/final 16	
2012-13	Xavier	17-14	9-7/T6th	0-1		
2013-14	Xavier	21-13	10-8/T3rd	1-1	NCAA 0-1	
2014-15	Xavier	23-14	9-9/6th	2-1/2nd	2-1 NCAA/final 16	

## **REGULAR SEASON GAMES**

Home Record: 13-5

Best Home Record: 7-2 in 2013-14 Worst Home Record: 6-3 in 2014-15

Most Consecutive Home Wins: 4 games in 2013-14 Most Consecutive Home Losses: 2 games in 2013-14

Road Record: 6-12

Best Road Record: 3-6 in 2013-14 & 2014-15 Worst Road Record: 3-6 in 2013-14 & 2014-15 Most Consecutive Road Wins: 2 in 2014-15 Most Consecutive Road Losses: 3 in 2014-15 Longest Winning Streak: 3 games in 2013-14 Longest Losing Streak: 3 games in 2013-14

## **BIG EAST REGULAR SEASON RESULTS**

Year	Won-Lost	Home	Away	Finish	Championship Seed
2013-14	10-8	7-2	3-6	3rd (tie)	#3
2014-15	9-9	6-3	3-6	6th	#6

#### **BIG EAST CHAMPIONSHIP RESULTS (1980-2015)**

VS.	Won	Lost
Butler	1	0
Georgetown	1	0
Creighton	0	1
Marquette	1	0
Villanova	0	1
Total	3	2

Total

## 2014-15 RESULTS (23-14, 9-9 BIG EAST)

(HOME: 13-3/AWAY: 5-7/NEUTRAL: 5-4)

NOVEMBE	n			Attendance	High Scorer/Rebounder
	ĸ	Nauthaus Asiasus	W 02 C0	10.050	T
14		Northern Arizona	W, 93-60	10,250	Two with 18/Stainbrook 11
18		Long Beach State	W, 97-74	9,457	Bluiett 20/Macura 17
21		Stephen F. Austin	W, 81-63	9,514	Stainbrook 20/Reynolds 8
24		Murray State	W, 89-62	9,446	Two with 19/Farr 14
Wooden L		Can Diaga	W 00 71	0.041	DI:att 17/Farm 10
27	VS.	San Diego	W, 82-71	2,241	Bluiett 17/Farr 10
28	VS.	UTEP	L, 77-73	2,430	M. Davis 15/Reynolds 7
30	VS.	Long Beach State	L, 73-70	2,191	Stainbrook 19/Stainbrook 12
DECEMBE	R				
6		Alabama	W, 97-84	10,250	M. Davis 18/Reynolds 7
9		IUPUI	W, 66-43	9,634	Bluiett 12/Three with 5
13	at	Missouri	W, 74-58	7,854	D. Davis 17/Two with 6
20	at	Auburn	L, 89-88 2ot	7,975	Abell 18/Stainbrook 12
28		Florida Gulf Coast	W, 71-57	9,908	Abell 13/Farr 9
31		GEORGETOWN	W, 70-53	9,558	Reynolds 17/Farr 10
JANUARY					
3	at	DE PAUL	L, 71-68	6,827	Bluiett 19/Bluiett 12
7		SETON HALL	W, 69-58	10,250	D. Davis 14/Stainbrook 9
10	at	BUTLER	L, 88-76	9,100	Stainbrook 21/Four with 5
14	at	VILLANOVA	L, 88-75	6,500	Stainbrook 17/Farr 6
17		MARQUETTE	W, 62-58	10,372	Abell 15/Reynolds 8
22	at	PROVIDENCE	L, 69-66 ot	8,250	Stainbrook 17/Reynolds 13
24		DE PAUL	W, 89-76	10,250	M. Davis 25/M. Davis 8
27	at	GEORGETOWN	W, 66-53	8,576	M. Davis 19/Abell 8
31	at	SETON HALL	L, 90-82	8,205	Bluiett 19/Reynolds 8
FEBRUAR'	γ				
4	•	CREIGHTON	L, 79-72	9,843	Reynolds 17/Reynolds 8
7		PROVIDENCE	W, 78-69	10,250	Two with 19/Reynolds 7
10	at	MARQUETTE	W, 64-44	12,833	Bluiett 14/Reynolds 9
14		ST. JOHN'S	L, 78-70	10,250	Stainbrook 17/Stainbrook 9
18	at	Cincinnati	W, 59-57	13,176	D. Davis 16/Stainbrook 6
21		BUTLER	W, 73-56	10,492	M. Davis 18/Two with 11
23	at	ST. JOHN'S MSG	L, 58-57	6,634	Bluiett 17/Stainbrook 10
28		VILLANOVA	L, 78-66	10,250	Reynolds 15/Stainbrook 7
MARCH					
7	at	CREIGHTON	W, 74-73	16,751	Stainbrook 26/Stainbrook 9
12	VS.	BUTLER (BET)	W, 67-61 ot	13,245	Two with 13/Stainbrook 10
13	VS.	GEORGETOWN (BET)	W, 65-63	15,194	Stainbrook 20/Stainbrook 9
14	VS.	VILLANOVA (BET)	L, 69-52	13,471	Two with 13/Farr 7
19	VS.	Mississippi (NCAA)	W, 76-57	11,758	Stainbrook 20/Farr 13
21	VS.	Georgia State (NCAA)	W, 75-67	13,687	Reynolds 21/Two with 6
26	VS.	Arizona (NCAA)	L, 68-60	18,809	Stainbrook 18/Stainbrook 10
	-		,	-,	

MSG Madison Square Garden (BET) BIG EAST Tournament

OVIUPIL PROPIES	
Points	Total-Avg.
Byron Larkin, 1984-88	2,696-22.3
David West, 1999-03	2.132-16.9

CAPEED LEADERS

2,132-16.9 Romain Soto, 2000-04 2,005-15.4 Tyrone Hill, 1986-90 2,003-15.9 Lenny Brown, 1995-99 1,885-15.5 Tu Holloway, 2008-12 1,833-13.7 Anthony Hicks, 1979-83 1,805-16.3 Jamie Gladden, 1989-93 1,780-14.6 Steve Thomas, 1962-66 1,722-23.6 Brian Grant, 1990-94 1,719-14.7

Rebounds Total-Avg. Tyrone Hill, 1986-90 1380-11.0 Bob Pelkington, 1961-64 1961-16.6 David West, 1999-03 1308-10.4 Brian Grant, 1990-94 10809.2 Dave Piontek, 1953-56 995-12.1 Bob Quick, 1965-68 939-12.0 Joe Viviano, 1956-59 906-10.9 Romain Soto, 2000-04 892-6.9 Derek Strong, 1987-90 805-8.4 James Posey, 1996-99 801-8.4

**Assists** Total Ralph Lee, 1982-86 699 Jamal Walker, 1987-91 639 Tu Holloway, 2008-12 550 Keith Walker, 1976-80 496 Dee Davis, 2011-15 492 481 Dedrick Finn, 2002-06 Gary Lumpkin, 1995-99 470 448 Michael Hawkins, 1991-95 405 Lionel Chalmers, 2000-04 Steve Gentry, 1991-94 390

**Steals** 

Lenny Brown, 1995-99 242 226 Anthony Hicks, 1979-83 James Posey, 1996-99 214 Nick Daniels, 1975-79 202 Byron Larkin, 1984-88 201 Ralph Lee, 1982-86 194 Stan Kimbrough, 1986-89 178 Jamal Walker, 1987-91 174 David West, 1999-2003 171 Tu Holloway, 2008-12 164

Blocked Shots	Total
David West, 1999-03	228
Aaron Wiliams, 1989-93	197
Justin Doellman, 2003-07	140
Kenny Frease, 2008-12	130
Jason Lowe, 2006-10	127
Brian Grant, 1990-94	127
Dexter Bailey, 1980-84	120
David Payton, 1975-79	92
Jamel McLean, 2008-11	81
Derrick Brown, 2006-09	81
Nick Daniels, 1975-79	81

## **BIG EAST Media Contacts**



#### THE BIG EAST CONFERENCE

655 Third Avenue. Seventh Floor New York, NY 10017

Val Ackerman, Commissioner

Office (646) 663-3430

John Paquette

Associate Commissioner, Sports Media Relations

Office (646) 663-3443 Mobile (401) 265-2244 e-mail jpaquette@bigeast.com

Kristin Quinn

**Assistant Commissioner, Communications** & Marketing

Office (646) 663-3456 Mobile (914) 819-8751 email kquinn@bigeast.com

**BUTLER UNIVERSITY** 

Hinkle Fieldhouse 510 W. 49th Street Indianapolis, IN 46208

Chris Holtmann, Head Basketball Coach

Office (317) 940-9377

John Dedman, Sports Communications Director

Office (317) 940-9414 Mobile (317) 491-5462 e-mail jdedman@butler.edu

**CREIGHTON UNIVERSITY** 

2500 California Plaza Omaha, NE 68178

Greg McDermott, Head Basketball Coach

Office (402) 280-1795

Rob Anderson, Sports Information Director

Office (402) 280-5544 Mobile (402) 660-5854

e-mail randerson@creighton.edu

**DE PAUL UNIVERSITY** 

2323 North Sheffield Avenue Chicago, IL 60614

Dave Leitao, Head Basketball Coach

Office (773) 325-7575

**Greg Greenwell, Director of Athletic Communications** 

Office (773) 325-7546 Home (773) 343-3722 e-mail ggreenwe@depaul.edu

**GEORGETOWN UNIVERSITY** 

3700 O Street NW Washington, DC 20057

John Thompson III, Head Basketball Coach

Office (202) 687-2374

Mex Carey, Assistant AD/Communications

Office (202) 687-2475 Mobile (917) 578-7445

e-mail mbc32@georgetown.edu

**MARQUETTE UNIVERSITY** 

770 North 12th Street Milwaukee, WI 53233

Steve Wojciechowski, Head Basketball Coach

Office (414) 288-7130

Scott Kuvkendall, Associate AD/Media Relations

Office (414) 288-4794 Mobile (414) 807-3490

e-mail scott.kuykendall@marquette.edu

PROVIDENCE COLLEGE

549 River Avenue

Providence, RI 02918

Ed Cooley, Head Basketball Coach

Office (401) 865-2527

Arthur Parks, Associate AD/ **Communications & Marketing** 

Office (401) 865-2759 Mobile (401) 378-7334

e-mail aparks@providence.edu

ST. JOHN'S UNIVERSITY

8000 Utopia Parkway Jamaica, NY 11439

Chris Mullin, Head Basketball Coach

Office (718) 990-5528

Steve Dombroski, Assoc. AD/Communications

Office (718) 990-6897 Mobile (518) 928-6103 e-mail dombross@stjohns.edu

**SETON HALL UNIVERSITY** 

400 South Orange Avenue South Orange, NJ 07079

Kevin Willard, Head Basketball Coach

Office (973) 761-9070

Thomas Chen, Assistant AD/Digital Media & Comm.

Office (973) 761-9644 Mobile (914) 843-7185 e-mail Thomas.Chen@shu.edu

**VILLANOVA UNIVERSITY** 

800 Lancaster Avenue Villanova, PA 17325

Jay Wright, Head Basketball Coach

Office (610) 519-4140

Mike Sheridan, Director of Media Relations

Office (610) 519-4120 Mobile (610) 999-7588

e-mail michael.sheridan@villanova.edu

**XAVIER UNIVERSITY** 

3800 Victory Blvd. Cincinnati. OH 45207

Chris Mack, Head Basketball Coach

Office (513) 745-3417

Tom Eiser, Assoc, Athletic Director

Office (513) 745-3124 Home (513) 382-5565 e-mail eiser@xavier.edu



# 2014-15 Standings



	BIG EAST				OVERALL					
	W-L	Pct.	Н	Α	W-L	Pct.	Н	Α	N	Streak
Villanova (2/9)	16-2	.889	9-0	7-2	33-3	.941	17-0	9-2	7-1	Lost 1
Georgetown (22/rv)	12-6	.667	7-2	5-4	22-11	.667	13-3	5-4	4-4	Lost 1
Butler (24/23)	12-6	.667	6-3	6-3	23-11	.676	13-3	7-4	3-4	Lost 1
Providence (rv/rv)	11-7	.611	6-3	5-4	22-12	.647	13-4	5-6	4-2	Lost 2
St. John's	10-8	.556	7-2	3-6	21-12	.636	16-4	4-6	1-2	Lost 3
Xavier (/22)	9-9	.500	6-3	3-6	23-14	.623	13-3	5-7	5-4	Lost 1
DePaul	6-12	.333	4-5	2-7	12-20	.375	9-7	3-9	0-4	Lost 8
Seton Hall	6-12	.333	4-5	2-7	16-15	.516	10-5	3-9	3-1	Lost 3
Marquette	4-14	.222	3-6	1-8	13-19	.406	9-8	1-9	3-2	Lost 1
Creighton	4-14	.222	2-7	2-7	14-19	.424	9-8	3-9	2-2	Lost 1

(Rankings in Final Associated Press/USA Today Polls)

## **POSTSEASON SCHEDULE**

## **NCAA CHAMPIONSHIP**

WEST REGIONAL • Los Angeles, Calif.
No. 2 Arizona 68, No. 6 Xavier 60

## WEST REGIONAL • Jacksonville, Fla.

No. 6 Xavier 76, No. 11 Mississippi 57 No. 6 Xavier 75, No. 14 Georgia State 67

## MIDWEST REGIONAL • Pittsburgh, Pa.

No. 6 Butler 56, No. 11 Texas 48 No. 3 Notre Dame 67, No. 6 Butler 64 (ot)

## EAST REGIONAL • Pittsburgh, Pa.

No. 1 Villanova 93, No. 16 Lafayette 52 No. 8 NC State 71, No. 1 Villanova 68

## SOUTH REGIONAL • Portland, Ore.

No. 4 Georgetown 84, No. 13 E. Washington 74 No. 5 Utah 75, No. 4 Georgetown 64

#### SOUTH REGIONAL • Charlotte, N.C.

No. 8 San Diego State 76, No. 9 St. John's 64

#### SOUTH REGIONAL • Columbus, Ohio

No. 8 Dayton 66, No. 6 Providence 53

## **2015 BIG EAST TOURNAMENT**

MADISON SQUARE GARDEN MARCH 12-15

#### **CHAMPIONSHIP**

Villanova 69, Xavier 52

#### SEMIFINALS

Villanova 63, Providence 61 Xavier 65, Georgetown 63

## Quarterfinals

Villanova 84, Marquette 49 Providence 74, St. John's 57 Georgetown 60, Creighton 55 Xavier 67, Butler 61 (ot)

## First Round

Marquette 78, Seton Hall 56 Creighton 78, DePaul 63



#### **BIG EAST PLAYERS OF THE YEAR**

Kris Dunn, Providence, G, Jr., 6-3, 205, New London, CT Ryan Arcidiacono, Villanova, G, Jr., 6-3, 195, Langhorne, PA

#### **BIG EAST ROOKIE OF THE YEAR**

Angel Delgado, Seton Hall, G, Fr., 6-9, 230, Bajos De Haina, Dominican Republic

#### **ALL-BIG EAST FIRST TEAM**

Kellen Dunham, Butler, G, Jr., 6-6, 185, Pendleton, IN D'Vauntes Smith-Rivera, Georgetown, G, Sr., 6-3, 214, Indianapolis, IN LaDontae Henton, Providence, F, Sr., 6-6, 215, Lansing, MI D'Angelo Harrison, St. John's, G, Sr., 6-4, 202, Missouri City, TX Darrun Hilliard, Villanova, G, Sr., 6-6, 215, Bethlehem, PA

#### **ALL-BIG EAST SECOND TEAM**

Roosevelt Jones, Butler, G, Jr., 6-4, 227, O'Fallon, IL Matt Carlino, Marquette, G, Gr., 6-2, 175, Arcadia, AZ Sir'Dominic Pointer, St. John's, G/F, Sr., 6-6, 192, Detroit, MI Sterling Gibbs, Seton Hall, G, Jr., 6-2, 185, Scotch Plains, NJ Matt Stainbrook, Xavier, C, Sr., 6-10, 270, Bay Village, OH

#### **ALL-BIG EAST HONORABLE MENTION**

Billy Garrett, Jr., DePaul, G, So., 6-6, 205, Chicago, IL JayVaughn Pinkston, Villanova, F, Sr., 6-7, 235, Brooklyn, NY Daniel Ochefu, Villanova, F, Jr., 6-11, 245, Baltimore, MD

#### **BIG EAST PLAYERS OF THE YEAR**

Kris Dunn, Providence Rvan Arcidiacono, Villanova

#### **BIG EAST COACH OF THE YEAR**

Jay Wright, Villanova

#### **BIG EAST ROOKIE OF THE YEAR**

Angel Delgado, Seton Hall

#### **BIG EAST DEFENSIVE PLAYERS OF THE YEAR**

Kris Dunn, Providence Sir'Dominic Pointer, St. John's

#### **BIG EAST MOST IMPROVED PLAYER**

Sir'Dominic Pointer, St. John's

#### **BIG EAST SIXTH MAN AWARD**

Josh Hart, Villanova

#### **BIG EAST SPORTSMANSHIP AWARD**

Alex Barlow, Butler

#### **BIG EAST BASKETBALL SCHOLAR-ATHLETE**

Alex Barlow, Butler

### DAVE GAVITT TROPHY (MOST OUTSTANDING PLAYER)

Josh Hart, Villanova

#### **BIG EAST ALL-TOURNAMENT TEAM**

Dylan Ennis, Villanova Darrun Hilliard, Villanova Jalen Reynolds, Xavier Kris Dunn, Providence D'Vauntes Smith-Rivera, Georgetown

#### **2014-15 BIG EAST WEEKLY HONORS**

Date	Player of the Week	Rookie of the Week
Nov. 24	LaDontae Henton, Providence	Trevon Bluiett, Xavier
Dec. 1	Sterling Gibbs, Seton Hall	Duane Wilson, Marquette
Dec. 8	D'Angelo Harrison, St. John's	Isaiah Whitehead, Seton Hall
Dec. 15	D'Angelo Harrison, St. John's	Isaiah Whitehead, Seton Hall
Dec. 22	JayVaughn Pinkston, Villanova	Duane Wilson, Marquette
Dec. 29	D'Vauntes Smith-Rivera, Georgetown	Angel Delgado, Seton Hall
Jan. 5	Sterling Gibbs, Seton Hall	Khadeen Carrington, Seton Hall
Jan. 12	Kris Dunn, Providence	Angel Delgado, Seton Hall
Jan. 19	D'Vauntes Smith-Rivera, Georgetown	Khadeen Carrington, Seton Hall
Jan. 26	LaDontae Henton, Providence	Isaac Copeland, Georgetown
Feb. 2	Kris Dunn, Providence	Trevon Bluiett, Xavier
Feb. 9	Kellen Dunham, Butler	Ben Bentil, Providence
Feb. 16	Darrun Hilliard, Villanova	Isaac Copeland, Georgetown
Feb. 23	LaDontae Henton, Providence	Isaac Copeland, Georgetown
March 2	Sir'Dominic Pointer, St. John's	Angel Delgado, Seton Hall
March 9	Matt Stainbrook, Xavier	Kelan Martin, Butler

## 2014-15 Individual Statistics



TO BE RANKED, A PLAYER MUST APPEAR IN AT LEAST 75.0% OF THEIR TEAM'S GAMES.

##	Player-Team	CI	G	FG	3FG	FT	Pts	Avg/G
1.	HENTON, LaDontae-PC	SR	34	230	64	145	669	19.7
2.	HARRISON, D'Angelo-SJU	SR	33	178	66	155	577	17.5
3.	DUNHAM, Kellen-BU	JR	34	171	77	142	561	16.5
4.	SMITH-RIVERA, DGU	JR	32	157	72	136	522	16.3
5.	GIBBS, Sterling-SHU	JR	29	151	75	96	473	16.3
6.	DUNN, Kris-PC	SO	33	185	27	118	515	15.6
7.	CARLINO, Matt-MU	SR	28	129	83	78	419	15.0
8.	HILLIARD, Darrun-VU	SR	35	170	79	82	501	14.3
9.	JORDAN, Rysheed-SJU	SO	31	143	43	109	438	14.1
10.	POINTER, Sir'Dominic-SJU	SR	33	175	2	100	452	13.7
11.	GREENE IV, Phil-SJU	SR	33	164	63	39	430	13.0
12.	JONES, Roosevelt-BU	JR	34	168	0	97	433	12.7
13.	GARRETT, Billy-DPU	SO	32	100	35	158	393	12.3
	STAINBROOK, Matt-XU	SR	37	173	1	107	454	12.3
15.	HENRY, Myke-DPU	JR	32	148	31	57	384	12.0
16.	CROCKETT, Jamee-DPU	SR	32	137	42	64	380	11.9
	WILSON, Duane-MU	FR	32	121	49	89	380	11.9
	CHATMAN, Austin-CU	SR	33	117	45	102	381	11.5
19.		S0	30	120	23	74	337	11.2
	FISCHER, Luke-MU	SO	24	106	0	53	265	11.0
21.	,	FR	37	133	45	97	408	11.0
	SMITH, Joshua-GU	SR	33	131	0	93	355	10.8
23.	., ,	SO	36	109	63	102	383	10.6
24.	,	SO	36	124	52	65	365	10.1
	ARCIDIACONO, Ryan-VU	JR	36	109	55	91	364	10.1
	HAMILTON, Tommy-DPU	SO	30	103	23	72	301	10.0
27.	HARRIS, Tyler-PC	JR	34	118	22	80	338	9.9
	REYNOLDS, Jalen-XU	SO	37	152	0	63	367	9.9
29.	- / 3	JR	36	123	58	52	356	9.9
30.	MOBLEY, Brandon-SHU	SR	30	106	25	58	295	9.8

#### REBOUNDING

	DOGNDING						
##	Player-Team	CI	G	OFF	DEF	TOT	Avg/G
1.	WOODS, Kameron-BU	SR	34	101	236	337	9.9
2.	DELGADO, Angel-SHU	FR	31	112	193	305	9.8
3.	OCHEFU, Daniel-VU	JR	36	95	210	305	8.5
4.	POINTER, Sir'Dominic-SJU	SR	33	64	189	253	7.7
5.	OBEKPA, Chris-SJU	JR	30	72	137	209	7.0
6.	STAINBROOK, Matt-XU	SR	37	73	184	257	6.9
7.	HENTON, LaDontae-PC	SR	34	60	162	222	6.5
8.	REYNOLDS, Jalen-XU	SO	37	69	155	224	6.1
9.	HOPKINS, Mikael-GU	SR	33	75	116	191	5.8
10.	SMITH, Joshua-GU	SR	33	84	106	190	5.8
11.	ANDERSON, Juan-MU	SR	31	68	110	178	5.7
12.	HARRISON, D'Angelo-SJU	SR	33	38	143	181	5.5
13.	DUNN, Kris-PC	SO	33	28	152	180	5.5
14.	HENRY, Myke-DPU	JR	32	66	108	174	5.4
15.	PINKSTON, JayVaughn-VU	SR	36	70	124	194	5.4
16.	FARR, James-XU	JR	37	49	148	197	5.3
17.	HAMILTON, Tommy-DPU	SO	30	42	117	159	5.3
18.	JONES, Roosevelt-BU	JR	34	70	108	178	5.2
19.	MOBLEY, Brandon-SHU	SR	30	44	107	151	5.0
20.	TAYLOR JR., Steve-MU	JR	32	62	99	161	5.0

FIELD.	GOAT.	PCT	(MIN. 3.0 MADE PER GAME)
	CORL	TO I	IMIN. 3.U MADE PER GAMEI

##	Player-Team	CI	G	FG	FGA	Pct
1.	OCHEFU, Daniel-VU	JR	36	130	202	.644
2.	SMITH, Joshua-GU	SR	33	131	211	.621
3.	REYNOLDS, Jalen-XU	SO	37	152	246	.618
4.	STAINBROOK, Matt-XU	SR	37	173	282	.613
5.	FISCHER, Luke-MU	SO	24	106	174	.609
6.	DELGADO, Angel-SHU	FR	31	121	218	.555
7.	POINTER, Sir'Dominic-SJU	SR	33	175	334	.524
8.	HART, Josh-VU	SO	36	124	241	.515
9.	HAMILTON, Tommy-DPU	SO	30	103	201	.512
10.	ANDERSON, Juan-MU	SR	31	97	198	.490
11.	DUNN, Kris-PC	SO	33	185	390	.474
12.	CROCKETT, Jamee-DPU	SR	32	137	292	.469
13.	HENRY, Myke-DPU	JR	32	148	319	.464
14.	CHRABASCZ, Andrew-BU	SO	30	120	269	.446
15.	HENTON, LaDontae-PC	SR	34	230	516	.446

#### 3-POINT FG PCT (MIN. 1.0 MADE PER GAME)

##	Player-Team	CI	G	3FG	FGA	Pct
1.	HART, Josh-VU	SO	36	52	112	.464
2.	GIBBS, Sterling-SHU	JR	29	75	172	.436
3.	CARLINO, Matt-MU	SR	28	83	198	.419
4.	ABELL, Remy-XU	JR	37	39	95	.411
5.	DUNHAM, Kellen-BU	JR	34	77	188	.410
6.	TRAWICK, Jabril-GU	SR	33	33	81	.407
7.	GREENE IV, Phil-SJU	SR	33	63	161	.391
8.	HILLIARD, Darrun-VU	SR	35	79	204	.387
9.	SMITH-RIVERA, DGU	JR	32	72	186	.387
10.	MILLIKEN, James-CU	JR	31	45	117	.385
11.	DAVIS, Myles-XU	SO	36	63	164	.384
12.	KREKLOW, Rick-CU	SR	32	43	113	.381
13.	BARLOW, Alex-BU	SR	34	57	153	.373
14.	JENKINS, Kris-VU	SO	36	48	129	.372
15.	ARCIDIACONO, Ryan-VU	JR	36	55	148	.372

#### FREE THROW PCT (MIN. 2.0 MADE PER GAME)

##	Player-Team	CI	G	FTM	FTA	Pct
1.	DAVIS, Myles-XU	S0	36	102	117	.872
2.	SMITH-RIVERA, DGU	JR	32	136	158	.861
3.	DUNHAM, Kellen-BU	JR	34	142	167	.850
4.	GARRETT, Billy-DPU	S0	32	158	190	.832
5.	CARLINO, Matt-MU	SR	28	78	95	.821
6.	ARCIDIACONO, Ryan-VU	JR	36	91	112	.813
7.	CHATMAN, Austin-CU	SR	33	102	126	.810
8.	HARRISON, D'Angelo-SJU	SR	33	155	194	.799
9.	HILLIARD, Darrun-VU	SR	35	82	103	.796
10.	MILLIKEN, James-CU	JR	31	62	79	.785
11.	PINKSTON, JayVaughn-VU	SR	36	146	188	.777
12.	STAINBROOK, Matt-XU	SR	37	107	140	.764
13.	HENTON, LaDontae-PC	SR	34	145	191	.759
14.	CARRINGTON, Khadeen-SHU	FR	31	76	101	.752
15.	BLUIETT, Trevon-XU	FR	37	97	130	.746

#### **ASSISTS**

##	Player-Team	CI	G	Assists	Avg/G
1.	DUNN, KRIS-PC	S0	33	247	7.48
2.	DAVIS, DEE-XU	SR	37	221	5.97
3.	WILSON, DERRICK-MU	SR	32	150	4.69
4.	GARRETT, BILLY-DPU	S0	32	126	3.94
5.	GIBBS, STERLING-SHU	JR	29	110	3.79
6.	JONES, ROOSEVELT-BU	JR	34	125	3.68
7.	CHATMAN, AUSTIN-CU	SR	33	121	3.67
8.	ARCIDIACONO, RYAN-VU	JR	36	129	3.58
9.	ENNIS, DYLAN-VU	JR	36	126	3.50
10.	SMITH-RIVERA, DGU	JR	32	101	3.16
11.	CARLINO, MATT-MU	SR	28	88	3.14
12.	JORDAN, RYSHEED-SJU	S0	31	95	3.06
13.	BROOKS, DEVIN-CU	SR	33	101	3.06
14.	POINTER, SIR'DOMINIC-SJU	SR	33	98	2.97
15.	CARTWRIGHT, KYRON-PC	FR	34	89	2.62

# 2014-15 Team Statistics

STEALS					
## Player-Team	CI	G	Steals	Avg/G	
<ol> <li>DUNN, Kris-PC</li> </ol>	SO	33	90	2.73	
<ol><li>BARLOW, Alex-BU</li></ol>	SR	34	74	2.18	
3. POINTER, Sir'Dominic-S	JU SR	33	63	1.91	
4. HILLIARD, Darrun-VU	SR	35	63	1.80	
5. JORDAN, Rysheed-SJU	SO	31	54	1.74	
6. SMITH-RIVERA, DGU	JR	32	51	1.59	
7. CARLINO, Matt-MU	SR	28	40	1.43	
<ol><li>CROCKETT, Jamee-DPU</li></ol>	SR	32	45	1.41	
9. HENTON, LaDontae-PC	SR	34	46	1.35	
<ol><li>McDONALD, Durrell-DPL</li></ol>	J JR	32	43	1.34	
<ol><li>DAVIS, Dee-XU</li></ol>	SR	37	48	1.30	
<ol><li>GIBBS, Sterling-SHU</li></ol>	JR	29	35	1.21	
13. WILSON, Derrick-MU	SR	32	38	1.19	
WILSON, Duane-MU	FR	32	38	1.19	
15. WOODS, Kameron-BU	SR	34	40	1.18	
<b>BLOCKED SHOTS</b>					
## Player-Team	CI	G	Blocks	Avg/G	
<ol> <li>OBEKPA, Chris-SJU</li> </ol>	JR	30	94	3.13	
<ol><li>DESROSIERS, Carson-PC</li></ol>		32	79	2.47	
3. POINTER, Sir'Dominic-SJ		33	80	2.42	
4. FISCHER, Luke-MU	SO	24	53	2.21	
5. HOPKINS, Mikael-GU	SR	33	52	1.58	
6. OCHEFU, Daniel-VU	JR	36	50	1.39	
7. DELGADO, Angel-SHU	FR	31	39	1.26	
8. MOBLEY, Brandon-SHU	SR	30	33	1.10	
9. REYNOLDS, Jalen-XU	SO	37	36	0.97	
10. WOODS, Kameron-BU	SR	34	32	0.94	
11. PINKSTON, JayVaughn-VI		36	29	0.81	
12. HAMILTON, Tommy-DPU	SO	30	24	0.80	
13. FARR, James-XU	JR	37	29	0.78	
14. CHUKWU, Paschal-PC	FR	34	23	0.68	
15.SMITH, Joshua-GU	SR	33	22	0.67	
ASSIST/TURNOVE					
## Player-Team	CI		sst Avg	Turn Avg	
1. WILSON, Derrick-MU	SR		50 4.7	51 1.6	2
<ol><li>ARCIDIACONO, Ryan-VU</li></ol>	J JR	36 1	29 3.6	48 1.3	2

AS	ASSIST/TURNOVER RATIO (MIN. 3.0 ASSISTS/GAME)									
##	Player-Team	CI	G	Asst	Avg	Turn	Avg	Ratio		
1.	WILSON, Derrick-MU	SR	32	150	4.7	51	1.6	2.94		
2.	ARCIDIACONO, Ryan-VU	JR	36	129	3.6	48	1.3	2.69		
3.	DAVIS, Dee-XU	SR	37	221	6.0	89	2.4	2.48		
4.	ENNIS, Dylan-VU	JR	36	126	3.5	64	1.8	1.97		
5.	SMITH-RIVERA, DGU	JR	32	101	3.2	52	1.6	1.94		
6.	GIBBS, Sterling-SHU	JR	29	110	3.8	58	2.0	1.90		
7.	CHATMAN, Austin-CU	SR	33	121	3.7	67	2.0	1.81		
8.	DUNN, Kris-PC	SO	33	247	7.5	138	4.2	1.79		
9.	GARRETT, Billy-DPU	SO	32	126	3.9	74	2.3	1.70		
10.	JONES, Roosevelt-BU	JR	34	125	3.7	89	2.6	1.40		
11.	CARLINO, Matt-MU	SR	28	88	3.1	64	2.3	1.38		
12.	BROOKS, Devin-CU	SR	33	101	3.1	76	2.3	1.33		
13.	JORDAN, Rysheed-SJU	SO	31	95	3.1	93	3.0	1.02		

SC	ORING OFF	ENS	E		
1. 2. 3. 4. 5. 6. 7. 8. 9.	Villanova Xavier St. John's Georgetown Providence DePaul Butler Seton Hall Creighton	36 37 33 33 34 32 34 31 33 32	33-3 23-14 21-12 22-11 22-12 12-20 23-11 16-15 14-19 13-19	2754 2712 2343 2340 2370 2220 2346 2119 2221 2083	<b>76.5</b> 73.3 71.0 70.9 69.7 69.4 69.0 68.4 67.3 65.1
## 1. 2. 3. 4. 5.	ORING DEF Team Villanova Butler Georgetown Providence Creighton	<b>G</b> 36 34 33 34 33	Pts 2193 2073 2153 2227 2207	<b>Avg/G</b> 60.9 61.0 65.2 65.5 66.9	
	Marquette Xavier St. John's Seton Hall DePaul	32 37 33 31 32	2145 2492 2240 2107 2354	67.0 67.4 67.9 68.0 73.6	
## 1. 2. 3. 4. 5. 6. 7. 8. 9.	ORING MAI Team Villanova Butler Xavier Georgetown Providence St. John's Creighton Seton Hall Marquette DePaul	36 34 37 33 34 33 31 32 32	<b>OFF</b> 76.5 69.0 73.3 70.9 69.7 71.0 67.3 68.4 65.1 69.4	<b>DEF</b> 60.9 61.0 67.4 65.2 65.5 67.9 66.9 68.0 67.0 73.6	Margin +15.6 +8.0 +5.9 +5.7 +4.2 +3.1 +0.4 +0.4 -1.9 -4.2
	Team Villanova Xavier Creighton DePaul Providence Georgetown St. John's Butler Seton Hall Marquette	<b>PC1 G</b> 36 37 33 32 34 33 34 31 32	FTM 596 566 467 458 543 541 475 526 436 392	FTA 815 775 644 635 768 769 687 767 664 608	Pct .731 .730 .725 .721 .707 .704 .691 .686 .657
FI	ELD GOAL F	ERC	ENTA	GES	
## 1. 2. 3. 4. 5. 6. 7. 8. 9. 10.	Team Xavier Villanova Georgetown St. John's Providence Marquette DePaul Butler Seton Hall Creighton	37 36 33 33 34 32 32 34 31 33	FG 956 916 799 835 828 742 757 814 735 746	FGA 2011 1951 1753 1890 1889 1699 1739 1882 1745 1776	Pct .475 .470 .456 .442 .438 .437 .435 .433 .421

# 2014-15 Team Statistics



	FIELD GOAL PCT DEFENSE											
					D-4		UNDING MAI		A	ODD	A	Manain
## 1.	<b>Team</b> Villanova	<b>G</b> 36	<b>FG</b> 797	<b>FGA</b> 1964	<b>Pct</b> .406	<b>## Tean</b> 1. Butle		<b>TEAM</b> 1239	<b>Avg</b> 36.4	<b>OPP</b> 1049	<b>Avg</b> 30.9	Margin +5.6
2.	Georgetown	33	698	1716	.407		vidence 34	1228	36.1	1043	32.1	+4.0
3.	St. John's	33	793	1948	.407	3. Xavie		1282	34.6	1144	30.9	+3.7
4.	Butler	34	740	1785	.415		rgetown 33	1152	34.9	1056	32.0	+2.9
5.	Providence	34	760	1804	.421		anova 36	1235	34.3	1163	32.3	+2.0
6.	Marquette	32	762	1787	.426	6. Creig	ghton 33	1138	34.5	1073	32.5	+2.0
7.	Seton Hall	31	751	1748	.430	7. Seto	on Hall 31	1123	36.2	1100	35.5	+0.7
8.	Xavier	37	886	2035	.435	8. St. J	John's 33	1164	35.3	1293	39.2	-3.9
9.	Creighton	33	779	1781	.437		quette 32	1000	31.3	1147	35.8	-4.6
10.	DePaul	32	789	1715	.460	10. DePa	Paul 32	969	30.3	1144	35.8	-5.5
3-I	POINT FG P	CT				BLOCE	KED SHOTS					
	Team	G	FG	FGA	Pct	## Tean		Blocks	Avg/G			
1.	Villanova	36	326	837	.389	1. St. J	John's 33	210	6.36			
2.	Butler	34	192	540	.356		rgetown 33	156	4.73			
3.	Georgetown	33	201	569	.353		vidence 34	155	4.56			
4.	DePaul	32	248	705	.352		on Hall 31	127	4.10			
5.	Xavier	37	234	666	.351		nova 36	146	4.06			
6.	Seton Hall	31	213	609	.350	6. DePa		122	3.81			
7.	St. John's	33	198	569	.348		quette 32	111	3.47			
	Creighton	33	262	759	.345	8. Butle		103	3.03			
9. 10	Marquette Providence	32 34	207 171	602 546	.344 .313	9. Xavid 10. Creig		106 77	2.86 2.33			
10.	riovidence	54	1/1	540	.313	TO. Cleig	giitoii 33	//	2.33			
3-I	POINT FG P	CT D	EFEN	SE		ASSIS	STS					
##	Team	G	FG	FGA	Pct	## Tean		Assists	Avg/G			
1.	Seton Hall	31	167	557	.300	1. Xavie		596	16.11			
2.	Villanova	36	193	632	.305		anova 36	570	15.83			
3.	Butler	34	187	610	.307		quette 32	479	14.97			
4.	DePaul	32	166	532	.312		vidence 34	474	13.94			
5.	St. John's Providence	33	230	697	.330	•	ighton 33 irgetown 33	449	13.61 12.94			
6. 7.	Xavier	34 37	218 261	654 756	.333 .345		rgetown 33 on Hall 31	427 384	12.39			
7. 8.	Marquette	32	234	650	.360		John's 33	408	12.36			
9.	Georgetown	33	220	608	.362	9. DePa		395	12.34			
	Creighton	33	242	636	.381	10. Butle		387	11.38			
						0000						
	BOUNDING Team	G	Reb	Avg/G		STEAI ## Tean		Steals	Ava/C			
## 1.	Butler	<b>3</b> 4	1239	36.4			anova 36	278	<b>Avg/G</b> 7.72			
2.	Seton Hall	31	1123	36.2			rgetown 33	251	7.61			
3.	Providence	34	1228	36.1			quette 32	241	7.53			
4.	St. John's	33	1164	35.3			John's 33	246	7.45			
5.	Georgetown	33	1152	34.9		5. Prov	vidence 34	242	7.12			
6.	Xavier	37	1282	34.6		6. DePa	aul 32	210	6.56			
7.	Creighton	33	1138	34.5		7. Butle	ler 34	217	6.38			
8.	Villanova	36	1235	34.3		8. Xavi		223	6.03			
9.	Marquette	32	1000	31.3			on Hall 31	185	5.97			
10.	DePaul	32	969	30.3		10. Creig	ighton 33	147	4.45			
RE	BOUNDING	OFF	ENSE			ASSIS	ST/TURNOVE	R RA	CIO			
	Team	G 24	Reb	Avg/G		## Tean	m G	Asst	Avg	Turn	Avg	Ratio
1.	Butler	34	1239 1123	36.4			anova 36	570 506	15.8 16.1	382	10.6	1.49
2. 3.	Seton Hall Providence	31 34	1123	36.2 36.1			ier 37 quette 32	596 479	15.0	447 402	12.1 12.6	1.33 1.19
3. 4.	St. John's	33	1164	35.3			quette 32 vidence 34	479 474	13.9	402 407	12.0	1.19
4. 5.	Georgetown	33	1152	34.9			John's 33	408	12.4	352	10.7	1.16
	Xavier	37	1282	34.6			ighton 33	449	13.6	391	11.8	1.15
	Creighton	33	1138	34.5		7. Butle	_	387	11.4	376	11.1	1.03
8.	Villanova	36	1235	34.3			rgetown 33	427	12.9	415	12.6	1.03
9.	Marquette	32	1000	31.3			on Hall 31	384	12.4	385	12.4	1.00
	DePaul	32	969	30.3		10. DePa		395	12.3	428	13.4	0.92

## 2014-15 Individual Statistics

SC	ORING							
##	Player-Team	CI	G	FG	3FG	FT	Pts	Avg/G
1.	HENTON, LaDontae-PC	SR	18	116	36	94	362	20.1
2.	GIBBS, Sterling-SHU	JR	16	91	47	51	280	17.5
3.	HARRISON, D'Angelo-SJU	SR	18	94	39	85	312	17.3
4.	CARLINO, Matt-MU	SR	14	77	48	39	241	17.2
5.	DUNN, Kris-PC	SO	18	108	18	72	306	17.0
6.	SMITH-RIVERA, DGU	JR	17	85	46	71	287	16.9
7.	DUNHAM, Kellen-BU	JR	18	93	40	74	300	16.7
8.	HILLIARD, Darrun-VU	SR	18	89	48	52	278	15.4
9.	POINTER, Sir'Dominic-SJU	SR	18	101	2	61	265	14.7
	GREENE IV, Phil-SJU	SR	18	99	44	23	265	14.7
11.	JONES, Roosevelt-BU	JR	18	98	0	58	254	14.1
	JORDAN, Rysheed-SJU	SO	17	76	27	56	235	13.8
	ARCIDIACONO, Ryan-VU	JR	18	66	40	61	233	12.9
	WILSON, Duane-MU	FR	18	72	33	44	221	12.3
	CHRABASCZ, Andrew-BU	S0	14	59	10	42	170	12.1
	GARRETT, Billy-DPU	S0	18	58	18	82	216	12.0
17.	BLUIETT, Trevon-XU	FR	18	70	21	54	215	11.9
18.	., ,	S0	18	57	28	68	210	11.7
	STAINBROOK, Matt-XU	SR	18	78	0	52	208	11.6
	CROCKETT, Jamee-DPU	SR	18	78	25	25	206	11.4
	MILLIKEN, James-CU	JR	18	60	27	48	195	10.8
22.	REYNOLDS, Jalen-XU	S0	18	77	0	32	186	10.3
0.4	HENRY, Myke-DPU	JR	18	71	16	28	186	10.3
	SMITH, Joshua-GU	SR	18	63	0	56	182	10.1
25.	,	SR	18	60	36	25	181	10.1
	MOBLEY, Brandon-SHU	SR	17	61	13	35	170	10.0
27.		SO	18	70	0	39	179	9.9
28.	CHATMAN, Austin-CU	SR	18	55	24	44	178	9.9
20	CARRINGTON, Khadeen-SHU		18	54	11	59	178	9.9
3U.	DELGADO, Angel-SHU	FR	18	74	0	28	176	9.8

#### REBOUNDING

n.	DOCIDING						
##	Player-Team	CI	G	OFF	DEF	TOT	Avg/G
1.	DELGADO, Angel-SHU	FR	18	68	124	192	10.7
2.	WOODS, Kameron-BU	SR	18	50	132	182	10.1
3.	OCHEFU, Daniel-VU	JR	18	51	108	159	8.8
4.	POINTER, Sir'Dominic-SJU	SR	18	42	93	135	7.5
5.	HENTON, LaDontae-PC	SR	18	36	89	125	6.9
	REYNOLDS, Jalen-XU	SO	18	37	88	125	6.9
7.	STAINBROOK, Matt-XU	SR	18	36	80	116	6.4
8.	HOPKINS, Mikael-GU	SR	18	42	64	106	5.9
	DUNN, Kris-PC	SO	18	15	91	106	5.9
	SMITH, Joshua-GU	SR	18	45	61	106	5.9
11.	MOBLEY, Brandon-SHU	SR	17	34	60	94	5.5
12.	OBEKPA, Chris-SJU	JR	16	35	52	87	5.4
13.	HENRY, Myke-DPU	JR	18	32	63	95	5.3
14.	ANDERSON, Juan-MU	SR	17	37	52	89	5.2
15.	COPELAND, Isaac-GU	FR	18	20	73	93	5.2
16.	PINKSTON, JayVaughn-VU	SR	18	34	58	92	5.1
17.	JONES, Roosevelt-BU	JR	18	37	52	89	4.9
	BENTIL, Ben-PC	FR	18	41	48	89	4.9
19.	TAYLOR JR., Steve-MU	JR	18	33	55	88	4.9
20.	RODRIGUEZ, Desi-SHU	FR	18	35	52	87	4.8
	HARRISON, D'Angelo-SJU	SR	18	13	74	87	4.8

FI	ELD GOAL PCT (MIN. 3.0	MAD	E PER	GAME)	1	
##	Player-Team	CI	G	FG	FGA	Pct
1.	OCHEFU, Daniel-VU	JR	18	60	90	.667
2.	REYNOLDS, Jalen-XU	S0	18	77	120	.642
3.	SMITH, Joshua-GU	SR	18	63	99	.636
4.	STAINBROOK, Matt-XU	SR	18	78	131	.595
5.	FISCHER, Luke-MU	SO	18	70	130	.538
6.	DELGADO, Angel-SHU	FR	18	74	140	.529
7.	POINTER, Sir'Dominic-SJU	SR	18	101	200	.505
8. 9.	KREKLOW, Rick-CU	SR SO	17	56	115 227	.487 .476
	DUNN, Kris-PC TRAWICK, Jabril-GU	SR	18 18	108 54	114	.476 .474
11.		SR	18	99	215	.460
	ARCIDIACONO, Ryan-VU	JR	18	66	145	.455
	HILLIARD, Darrun-VU	SR	18	89	200	.445
	CHRABASCZ, Andrew-BU	SO	14	59	133	.444
15.	CROCKETT, Jamee-DPU	SR	18	78	176	.443
3-	POINT FG PCT (MIN. 1.0	MADE	PERI	SAME)		
##	Player-Team	CI	G	3FG	FGA	Pct
1.	GREENE IV, Phil-SJU	SR	18	44	96	.458
2.	BARLOW, Alex-BU	SR	18	36	79	.456
3.	KREKLOW, Rick-CU	SR	17	33	73	.452
4.	ABELL, Remy-XU	JR	18	23	51	.451
5.	ARCIDIACONO, Ryan-VU	JR	18	40	90	.444
6.	SMITH-RIVERA, DGU	JR	17	46	108	.426
7.	GIBBS, Sterling-SHU	JR	16	47	112	.420
8.	HART, Josh-VU	SO SD	18	28	67	.418
9. 10.	HILLIARD, Darrun-VU	SR	18	48 40	116	.414
10.	CARLINO, Matt-MU DUNHAM, Kellen-BU	SR JR	14 18	48 40	120 100	.400 .400
12	JORDAN, Rysheed-SJU	SO	17	27	69	.391
13.		SR	18	39	100	.390
14.		SO	18	23	59	.390
15.	TRAWICK, Jabril-GU	SR	18	20	52	.385
FE	REE THROW PCT (MIN.					
##						Pct
## 1.	Player-Team DAVIS, Myles-XU	<b>CI</b> SO	аде Р <b>G</b> 18	ER GAN FTM 68	ле) <b>FTA</b> 77	<b>Pct</b> .883
	Player-Team	CI	G	FTM	FTA	
1.	Player-Team DAVIS, Myles-XU SMITH-RIVERA, DGU DUNHAM, Kellen-BU	CI SO	<b>G</b> 18	<b>FTM</b> 68	<b>FTA</b> 77	.883
1. 2. 3. 4.	Player-Team DAVIS, Myles-XU SMITH-RIVERA, DGU DUNHAM, Kellen-BU ARCIDIACONO, Ryan-VU	CI SO JR JR JR	<b>G</b> 18 17 18 18	68 71 74 61	<b>FTA</b> 77 83 87 72	.883 .855 .851 .847
1. 2. 3. 4. 5.	Player-Team DAVIS, Myles-XU SMITH-RIVERA, DGU DUNHAM, Kellen-BU ARCIDIACONO, Ryan-VU CARLINO, Matt-MU	CI SO JR JR JR SR	<b>G</b> 18 17 18 18 14	68 71 74 61 39	77 83 87 72 47	.883 .855 .851 .847 .830
1. 2. 3. 4. 5.	Player-Team DAVIS, Myles-XU SMITH-RIVERA, DGU DUNHAM, Kellen-BU ARCIDIACONO, Ryan-VU CARLINO, Matt-MU CARRINGTON, Khadeen-SHU	CI SO JR JR JR SR FR	<b>G</b> 18 17 18 18 14 18	<b>FTM</b> 68 71 74 61 39 59	77 83 87 72 47 72	.883 .855 .851 .847 .830 .819
1. 2. 3. 4. 5. 6. 7.	Player-Team DAVIS, Myles-XU SMITH-RIVERA, DGU DUNHAM, Kellen-BU ARCIDIACONO, Ryan-VU CARLINO, Matt-MU CARRINGTON, Khadeen-SHU MOBLEY, Brandon-SHU	CI SO JR JR JR SR FR SR	<b>G</b> 18 17 18 18 14 18 17	FTM 68 71 74 61 39 59 35	FTA 77 83 87 72 47 72 43	.883 .855 .851 .847 .830 .819
1. 2. 3. 4. 5. 6. 7. 8.	Player-Team DAVIS, Myles-XU SMITH-RIVERA, DGU DUNHAM, Kellen-BU ARCIDIACONO, Ryan-VU CARLINO, Matt-MU CARRINGTON, Khadeen-SHU MOBLEY, Brandon-SHU HILLIARD, Darrun-VU	CI SO JR JR JR SR FR SR	18 17 18 18 14 18 17 18	68 71 74 61 39 59 35 52	77 83 87 72 47 72 43 64	.883 .855 .851 .847 .830 .819 .814
1. 2. 3. 4. 5. 6. 7.	Player-Team DAVIS, Myles-XU SMITH-RIVERA, DGU DUNHAM, Kellen-BU ARCIDIACONO, Ryan-VU CARLINO, Matt-MU CARRINGTON, Khadeen-SHU MOBLEY, Brandon-SHU HILLIARD, Darrun-VU STAINBROOK, Matt-XU	CI SO JR JR JR SR FR SR SR	18 17 18 18 14 18 17 18	68 71 74 61 39 59 35 52 52	77 83 87 72 47 72 43 64 65	.883 .855 .851 .847 .830 .819 .814 .813
1. 2. 3. 4. 5. 6. 7. 8.	Player-Team DAVIS, Myles-XU SMITH-RIVERA, DGU DUNHAM, Kellen-BU ARCIDIACONO, Ryan-VU CARLINO, Matt-MU CARRINGTON, Khadeen-SHU MOBLEY, Brandon-SHU HILLIARD, Darrun-VU STAINBROOK, Matt-XU MILLIKEN, James-CU	CI SO JR JR JR SR FR SR SR SR JR	G 18 17 18 18 14 18 17 18 18	68 71 74 61 39 59 35 52 52 48	77 83 87 72 47 72 43 64 65 60	.883 .855 .851 .847 .830 .819 .814 .813 .800
1. 2. 3. 4. 5. 6. 7. 8.	Player-Team DAVIS, Myles-XU SMITH-RIVERA, DGU DUNHAM, Kellen-BU ARCIDIACONO, Ryan-VU CARLINO, Matt-MU CARRINGTON, Khadeen-SHU MOBLEY, Brandon-SHU HILLIARD, Darrun-VU STAINBROOK, Matt-XU MILLIKEN, James-CU BENTIL, Ben-PC	CI SO JR JR JR SR FR SR SR	18 17 18 18 14 18 17 18	68 71 74 61 39 59 35 52 52	77 83 87 72 47 72 43 64 65	.883 .855 .851 .847 .830 .819 .814 .813
1. 2. 3. 4. 5. 6. 7. 8. 9.	Player-Team DAVIS, Myles-XU SMITH-RIVERA, DGU DUNHAM, Kellen-BU ARCIDIACONO, Ryan-VU CARLINO, Matt-MU CARRINGTON, Khadeen-SHU MOBLEY, Brandon-SHU HILLIARD, Darrun-VU STAINBROOK, Matt-XU MILLIKEN, James-CU BENTIL, Ben-PC GARRETT, Billy-DPU	CI SO JR JR JR SR FR SR SR SR JR FR	G 18 17 18 18 14 18 17 18 18 18	FTM 68 71 74 61 39 59 35 52 48 44	77 83 87 72 47 72 43 64 65 60 55	.883 .855 .851 .847 .830 .819 .814 .813 .800 .800
1. 2. 3. 4. 5. 6. 7. 8. 9.	Player-Team DAVIS, Myles-XU SMITH-RIVERA, DGU DUNHAM, Kellen-BU ARCIDIACONO, Ryan-VU CARLINO, MAtt-MU CARRINGTON, Khadeen-SHU MOBLEY, Brandon-SHU HILLIARD, Darrun-VU STAINBROOK, Matt-XU MILLIKEN, James-CU BENTIL, Ben-PC GARRETT, Billy-DPU HARRISON, D'Angelo-SJU	SO JR JR JR SR FR SR SR SR SR SR SR SR	G 18 17 18 18 14 18 17 18 18 18 18	FTM 68 71 74 61 39 59 35 52 52 48 44 82	77 83 87 72 47 72 43 64 65 60 55 104	.883 .855 .851 .847 .830 .819 .814 .813 .800 .800 .788
1. 2. 3. 4. 5. 6. 7. 8. 9.	Player-Team DAVIS, Myles-XU SMITH-RIVERA, DGU DUNHAM, Kellen-BU ARCIDIACONO, Ryan-VU CARLINO, Matt-MU CARRINGTON, Khadeen-SHU MOBLEY, Brandon-SHU HILLIARD, Darrun-VU STAINBROOK, Matt-XU MILLIKEN, James-CU BENTIL, Ben-PC GARRETT, Billy-DPU HARRISON, D'Angelo-SJU HENTON, LaDontae-PC	SO JR JR JR SR FR SR SR SR SR SR SR SR SR	G 18 17 18 18 14 18 17 18 18 18 18 18	FTM 68 71 74 61 39 59 35 52 48 44 82 85	77 83 87 72 47 72 43 64 65 60 55 104 108	.883 .855 .851 .847 .830 .819 .814 .813 .800 .800 .788 .787
1. 2. 3. 4. 5. 6. 7. 8. 9. 12. 13. 14. 15.	Player-Team DAVIS, Myles-XU SMITH-RIVERA, DGU DUNHAM, Kellen-BU ARCIDIACONO, Ryan-VU CARLINO, Matt-MU CARRINGTON, Khadeen-SHU MOBLEY, Brandon-SHU HILLIARD, Darrun-VU STAINBROOK, Matt-XU MILLIKEN, James-CU BENTIL, Ben-PC GARRETT, Billy-DPU HARRISON, D'Angelo-SJU HENTON, LaDontae-PC PINKSTON, JayVaughn-VU	SO JR JR SR FR SR SR SR SR SR SR SR SR	G 18 17 18 18 14 18 17 18 18 18 18 18 18	FTM 68 71 74 61 39 59 35 52 48 44 82 85 94	77 83 87 72 47 72 43 64 65 60 55 104 108 122	.883 .855 .851 .847 .830 .819 .814 .813 .800 .800 .788 .787
1. 2. 3. 4. 5. 6. 7. 8. 9. 12. 13. 14. 15.	Player-Team DAVIS, Myles-XU SMITH-RIVERA, DGU DUNHAM, Kellen-BU ARCIDIACONO, Ryan-VU CARLINO, Matt-MU CARRINGTON, Khadeen-SHU MOBLEY, Brandon-SHU HILLIARD, Darrun-VU STAINBROOK, Matt-XU MILLIKEN, James-CU BENTIL, Ben-PC GARRETT, Billy-DPU HARRISON, D'Angelo-SJU HENTON, LaDontae-PC	SO JR JR SR FR SR SR SR SR SR SR SR SR	G 18 17 18 18 14 18 17 18 18 18 18 18 18	FTM 68 71 74 61 39 59 35 52 48 44 82 85 94	FTA 77 83 87 72 47 72 43 64 65 60 55 104 108 122 93	.883 .855 .851 .847 .830 .819 .814 .813 .800 .800 .788 .787
1. 2. 3. 4. 5. 6. 7. 8. 9. 12. 13. 14. 15.	Player-Team DAVIS, Myles-XU SMITH-RIVERA, DGU DUNHAM, Kellen-BU ARCIDIACONO, Ryan-VU CARLINO, MATE-MU CARRINGTON, Khadeen-SHU MOBLEY, Brandon-SHU HILLIARD, Darrun-VU STAINBROOK, MATE-XU MILLIKEN, James-CU BENTIL, Ben-PC GARRETT, Billy-DPU HARRISON, D'Angelo-SJU HENTON, LaDontae-PC PINKSTON, JayVaughn-VU SSISTS Player-Team DUNN, Kris-PC	CI SO JR JR JR SR FR SR SR SR SR SR SR SR SR SR SR SR SR SR	18 17 18 18 14 18 17 18 18 18 18 18 18 18	FTM 68 71 74 61 39 59 35 52 52 48 44 82 85 94 71	77 83 87 72 47 72 43 64 65 60 55 104 108 122 93	.883 .855 .851 .847 .830 .819 .814 .813 .800 .800 .788 .787 .770 .763
1. 2. 3. 4. 5. 6. 7. 8. 9. 12. 13. 14. 15. <b>As:</b> ## 1. 2.	Player-Team DAVIS, Myles-XU SMITH-RIVERA, DGU DUNHAM, Kellen-BU ARCIDIACONO, Ryan-VU CARLINO, MATE-MU CARRINGTON, Khadeen-SHU MOBLEY, Brandon-SHU HILLIARD, Darrun-VU STAINBROOK, MATE-XU MILLIKEN, James-CU BENTIL, Ben-PC GARRETT, Billy-DPU HARRISON, D'Angelo-SJU HENTON, LaDontae-PC PINKSTON, JayVaughn-VU  SSISTS Player-Team DUNN, Kris-PC DAVIS, Dee-XU	CI SO JR JR JR SR FR SR SR SR SR SR SR SR SR SR SR SR SR SR	18 17 18 18 14 18 17 18 18 18 18 18 18 18 18 18	FTM 68 71 74 61 39 59 35 52 52 48 44 82 85 94 71	77 83 87 72 47 72 43 64 65 60 55 104 108 122 93 <b>Av</b> 7.	.883 .855 .851 .847 .830 .819 .814 .813 .800 .800 .788 .787 .770 .763
1. 2. 3. 4. 5. 6. 7. 8. 9. 12. 13. 14. 15. <b>As:</b> ### 1. 2. 3.	Player-Team DAVIS, Myles-XU SMITH-RIVERA, DGU DUNHAM, Kellen-BU ARCIDIACONO, Ryan-VU CARLINO, Matt-MU CARRINGTON, Khadeen-SHU MOBLEY, Brandon-SHU HILLIARD, Darrun-VU STAINBROOK, Matt-XU MILLIKEN, James-CU BENTIL, Ben-PC GARRETT, Billy-DPU HARRISON, D'Angelo-SJU HENTON, LaDontae-PC PINKSTON, JayVaughn-VU  SSISTS Player-Team DUNN, Kris-PC DAVIS, Dee-XU WILSON, Derrick-MU	CI SO JR JR JR JR SR FR SR	18 17 18 18 14 18 17 18 18 18 18 18 18 18 18 18 18	FTM 68 71 74 61 39 59 35 52 52 48 44 82 85 94 71  Assist 139 119 90	77 83 87 72 47 72 43 64 65 60 55 104 108 122 93 <b>S Av</b> 7. 6. 5.	.883 .855 .851 .847 .830 .819 .814 .813 .800 .800 .788 .770 .763
1. 2. 3. 4. 5. 6. 7. 8. 9. 12. 13. 14. 15. <b>As:</b> ### 1. 2. 3. 4.	Player-Team DAVIS, Myles-XU SMITH-RIVERA, DGU DUNHAM, Kellen-BU ARCIDIACONO, Ryan-VU CARLINO, Matt-MU CARRINGTON, Khadeen-SHU MOBLEY, Brandon-SHU HILLIARD, Darrun-VU STAINBROOK, Matt-XU MILLIKEN, James-CU BENTIL, Ben-PC GARRETT, Billy-DPU HARRISON, D'Angelo-SJU HENTON, LaDontae-PC PINKSTON, JayVaughn-VU  SSISTS Player-Team DUNN, Kris-PC DAVIS, Dee-XU WILSON, Derrick-MU GARRETT, Billy-DPU	CI SO JR JR JR JR SR FR SR	18 17 18 18 14 18 17 18 18 18 18 18 18 18 18 18 18	FTM 68 71 74 61 39 59 35 52 52 48 44 82 85 94 71  Assist 139 119 90 74	77 83 87 72 47 72 43 64 65 60 55 104 108 122 93 <b>S Av</b> 7. 6. 5. 4	.883 .855 .851 .847 .830 .819 .814 .813 .800 .800 .788 .770 .763
1. 2. 3. 4. 5. 6. 7. 8. 9. 12. 13. 14. 15. <b>At</b> ## 1. 2. 3. 4. 5.	Player-Team DAVIS, Myles-XU SMITH-RIVERA, DGU DUNHAM, Kellen-BU ARCIDIACONO, Ryan-VU CARLINO, Matt-MU CARRINGTON, Khadeen-SHU MOBLEY, Brandon-SHU HILLIARD, Darrun-VU STAINBROOK, Matt-XU MILLIKEN, James-CU BENTIL, Ben-PC GARRETT, Billy-DPU HARRISON, D'Angelo-SJU HENTON, LaDontae-PC PINKSTON, JayVaughn-VU  SSISTS Player-Team DUNN, Kris-PC DAVIS, Dee-XU WILSON, Derrick-MU GARRETT, Billy-DPU GIBBS, Sterling-SHU	CI SO JR JR JR JR SR FR SR	18 17 18 18 14 18 18 18 18 18 18 18 18 18 18 18 18 18	FTM 68 71 74 61 39 59 35 52 52 48 44 82 85 94 71  Assist 139 119 90 74 65	77 83 87 72 47 72 43 64 65 55 104 108 122 93 8 Av 7. 6. 5. 4 4.	.883 .855 .851 .847 .830 .819 .814 .813 .800 .788 .787 .770 .763
1. 2. 3. 4. 5. 6. 7. 8. 9. 12. 13. 14. 15. 4. 5. 6. 6.	Player-Team DAVIS, Myles-XU SMITH-RIVERA, DGU DUNHAM, Kellen-BU ARCIDIACONO, Ryan-VU CARLINO, Matt-MU CARRINGTON, Khadeen-SHU MOBLEY, Brandon-SHU HILLIARD, Darrun-VU STAINBROOK, Matt-XU MILLIKEN, James-CU BENTIL, Ben-PC GARRETT, Billy-DPU HARRISON, D'Angelo-SJU HENTON, LaDontae-PC PINKSTON, JayVaughn-VU  SSISTS Player-Team DUNN, Kris-PC DAVIS, Dee-XU WILSON, Derrick-MU GARRETT, Billy-DPU GIBBS, Sterling-SHU ENNIS, Dylan-VU	CI SO JR JR JR SR FR SR SR JR FSO SR	18 17 18 18 14 18 18 18 18 18 18 18 18 18 18 18 18 18	FTM 68 71 74 61 39 59 35 52 48 44 82 85 94 71  Assist 139 119 90 74 65 66	77 83 87 72 47 72 43 665 60 55 104 108 122 93 8 Av 7. 66 5 4 4 4. 3.	.883 .855 .851 .847 .830 .819 .814 .813 .800 .788 .787 .770 .763
1. 2. 3. 4. 5. 6. 7. 8. 9. 12. 13. 144. 15. 4. 4. 5. 6. 7. 6. 7.	Player-Team DAVIS, Myles-XU SMITH-RIVERA, DGU DUNHAM, Kellen-BU ARCIDIACONO, Ryan-VU CARLINO, MAtt-MU CARRINGTON, Khadeen-SHU MOBLEY, Brandon-SHU HILLIARD, Darrun-VU STAINBROOK, Matt-XU MILLIKEN, James-CU BENTIL, Ben-PC GARRETT, Billy-DPU HARRISON, D'Angelo-SJU HENTON, LaDontae-PC PINKSTON, JayVaughn-VU  SSISTS Player-Team DUNN, Kris-PC DAVIS, Dee-XU WILSON, Derrick-MU GARRETT, Billy-DPU GIBBS, Sterling-SHU ENNIS, Dylan-VU ARCIDIACONO, Ryan-VU	CI SO JR JR JR SR FR SR SR JR FSO SR	18 17 18 18 14 18 18 18 18 18 18 18 18 18 18 18 18 18	FTM 68 71 74 61 39 59 35 52 48 44 82 85 94 71  Assist 139 119 90 74 65 66 64	77 83 87 72 47 72 43 665 60 55 104 108 122 93 8 Av 7. 66 54 44 3. 3. 3.	.883 .855 .851 .847 .830 .819 .814 .813 .800 .788 .787 .770 .763 <b>g/G</b> 72 .61 .00 .11
1. 2. 3. 4. 5. 6. 7. 8. 9. 12. 13. 144. 15. 4. 5. 6. 7. 8. 9.	Player-Team DAVIS, Myles-XU SMITH-RIVERA, DGU DUNHAM, Kellen-BU ARCIDIACONO, Ryan-VU CARLINO, MAtt-MU CARRINGTON, Khadeen-SHU MOBLEY, Brandon-SHU HILLIARD, Darrun-VU STAINBROOK, Matt-XU MILLIKEN, James-CU BENTIL, Ben-PC GARRETT, Billy-DPU HARRISON, D'Angelo-SJU HENTON, LaDontae-PC PINKSTON, JayVaughn-VU  SSISTS Player-Team DUNN, Kris-PC DAVIS, Dee-XU WILSON, Derrick-MU GARRETT, Billy-DPU GIBBS, Sterling-SHU ENNIS, Dylan-VU ARCIDIACONO, Ryan-VU JORDAN, Rysheed-SJU	CI SO JR JR JR SR FR SR SR FR SSR SR S	G 18 17 18 18 14 18 18 18 18 18 18 18 18 18 18 18 18 18	FTM 68 71 74 61 39 59 35 52 48 44 82 85 94 71  Assist 139 119 90 74 65 66 64 56	77 83 87 72 47 72 43 664 665 60 55 104 108 122 93 8    s	.883 .855 .851 .847 .830 .819 .814 .813 .800 .788 .770 .763 <b>g/G</b> 72 .61 .00 .111 .06 .67 .56 .29
1. 2. 3. 4. 5. 6. 7. 8. 9. 12. 13. 14. 15. 4. 5. 6. 7. 8. 9.	Player-Team DAVIS, Myles-XU SMITH-RIVERA, DGU DUNHAM, Kellen-BU ARCIDIACONO, Ryan-VU CARLINO, MAtt-MU CARRINGTON, Khadeen-SHU MOBLEY, Brandon-SHU HILLIARD, Darrun-VU STAINBROOK, Matt-XU MILLIKEN, James-CU BENTIL, Ben-PC GARRETT, Billy-DPU HARRISON, D'Angelo-SJU HENTON, LaDontae-PC PINKSTON, JayVaughn-VU  SSISTS Player-Team DUNN, Kris-PC DAVIS, Dee-XU WILSON, Derrick-MU GARRETT, Billy-DPU GIBBS, Sterling-SHU ENNIS, Dylan-VU ARCIDIACONO, Ryan-VU JORDAN, Rysheed-SJU JONES, Roosevelt-BU	CI SO JR JR JR SR FR SS R FR SS SR	G 18 17 18 18 18 18 18 18 18 18 18 18 18 18 18	FTM 68 71 74 61 39 59 35 52 52 48 44 82 85 94 71 Assist 139 119 90 74 65 66 64 56 58	77 83 87 72 47 72 43 664 65 60 55 104 108 122 93 8    s	.883 .855 .851 .847 .830 .819 .814 .813 .800 .788 .770 .763 <b>g/G</b> 72 .61 .00 .67 .56 .29 .22
1. 2. 3. 4. 5. 6. 7. 8. 9. 12. 13. 14. 15. 6. 7. 8. 9. 10.	Player-Team DAVIS, Myles-XU SMITH-RIVERA, DGU DUNHAM, Kellen-BU ARCIDIACONO, Ryan-VU CARLINO, MATE-MU CARRINGTON, Khadeen-SHU MOBLEY, Brandon-SHU HILLIARD, Darrun-VU STAINBROOK, Matt-XU MILLIKEN, James-CU BENTIL, Ben-PC GARRETT, Billy-DPU HARRISON, D'Angelo-SJU HENTON, LaDontae-PC PINKSTON, JayVaughn-VU  SSISTS Player-Team DUNN, Kris-PC DAVIS, Dee-XU WILSON, Derrick-MU GARRETT, Billy-DPU GIBBS, Sterling-SHU ENNIS, Dylan-VU ARCIDIACONO, Ryan-VU JORDAN, Rysheed-SJU JONES, Roosevelt-BU BARLOW, Alex-BU	CI SO JR JR JR SR FR SS R FR SS SR	G 18 17 18 18 18 18 18 18 18 18 18 18 18 18 18	FTM 68 71 74 61 39 59 35 52 52 48 44 82 85 94 71 Assist 139 119 90 74 65 66 64 56 58 55	77 83 87 72 47 72 43 664 665 60 555 104 108 122 93 8	.883 .855 .851 .847 .830 .819 .814 .813 .800 .788 .787 .770 .763 <b>g/G</b> 72 .61 00 .67 .56 29 22 06
1. 2. 3. 4. 5. 6. 7. 8. 9. 12. 13. 14. 15. 6. 7. 8. 9. 10. 11.	Player-Team DAVIS, Myles-XU SMITH-RIVERA, DGU DUNHAM, Kellen-BU ARCIDIACONO, Ryan-VU CARLINO, MATE-MU CARRINGTON, Khadeen-SHU MOBLEY, Brandon-SHU HILLIARD, Darrun-VU STAINBROOK, Matt-XU MILLIKEN, James-CU BENTIL, Ben-PC GARRETT, Billy-DPU HARRISON, D'Angelo-SJU HENTON, LaDontae-PC PINKSTON, JayVaughn-VU  SSISTS Player-Team DUNN, Kris-PC DAVIS, Dee-XU WILSON, Derrick-MU GARRETT, Billy-DPU GIBBS, Sterling-SHU ENNIS, Dylan-VU ARCIDIACONO, Ryan-VU JORDAN, Rysheed-SJU JONES, Roosevelt-BU BARLOW, Alex-BU	CI SO JR JR JR SR FR SS R FR SS SR	G 18 17 18 18 18 18 18 18 18 18 18 18 18 18 18	FTM 68 71 74 61 39 59 35 52 52 48 44 82 85 94 71 Assist 139 119 90 74 65 66 64 56 58	77 83 87 72 47 72 43 64 65 60 55 104 108 122 93 8 Av 7. 66 5. 4 4. 3. 3. 3. 3. 3. 3. 3. 3. 3.	.883 .855 .851 .847 .830 .819 .814 .813 .800 .788 .770 .763 <b>g/G</b> 72 .61 .00 .67 .56 .29 .22
1. 2. 3. 4. 5. 6. 7. 8. 9. 12. 13. 4. 5. 6. 7. 8. 9. 12. 13. 14. 15. 6. 7. 8. 9. 10. 11. 12. 13.	Player-Team DAVIS, Myles-XU SMITH-RIVERA, DGU DUNHAM, Kellen-BU ARCIDIACONO, Ryan-VU CARLINO, MATE-MU CARRINGTON, Khadeen-SHU MOBLEY, Brandon-SHU HILLIARD, Darrun-VU STAINBROOK, Matt-XU MILLIKEN, James-CU BENTIL, Ben-PC GARRETT, Billy-DPU HARRISON, D'Angelo-SJU HENTON, LaDontae-PC PINKSTON, JayVaughn-VU  SSISTS Player-Team DUNN, Kris-PC DAVIS, Dee-XU WILSON, Derrick-MU GARRETT, Billy-DPU GIBBS, Sterling-SHU ENNIS, Dylan-VU ARCIDIACONO, Ryan-VU JORDAN, Rysheed-SJU JONES, Roosevelt-BU BARLOW, Alex-BU CHATMAN, Austin-CU SMITH-RIVERA, DGU POINTER, Sir'Dominic-SJU	CI SO JR JR JR SR FR SR SR FR SO SR	G 18 17 18 18 18 18 18 18 18 18 18 18 18 18 18	FTM 68 71 74 61 39 59 35 52 52 48 44 82 85 94 71 Assist 139 90 74 65 66 64 58 55 54	77 83 87 72 47 72 43 64 65 60 55 104 108 122 93 8 Av 7. 66 5. 4 4. 3. 3. 3. 3. 3. 3. 3. 2.	.883 .855 .851 .847 .830 .819 .814 .813 .800 .788 .770 .763 <b>g/G</b> 72 .61 .00 .11 .06 .67 .56 .29 .22 .06 .00
1. 2. 3. 4. 5. 6. 7. 8. 9. 12. 13. 14. 15. 6. 7. 8. 9. 10. 11. 12. 13. 14. 14.	Player-Team DAVIS, Myles-XU SMITH-RIVERA, DGU DUNHAM, Kellen-BU ARCIDIACONO, Ryan-VU CARLINO, MATE-MU CARRINGTON, Khadeen-SHU MOBLEY, Brandon-SHU HILLIARD, Darrun-VU STAINBROOK, Matt-XU MILLIKEN, James-CU BENTIL, Ben-PC GARRETT, Billy-DPU HARRISON, D'Angelo-SJU HENTON, LaDontae-PC PINKSTON, JayVaughn-VU  SSISTS Player-Team DUNN, Kris-PC DAVIS, Dee-XU WILSON, Derrick-MU GARRETT, Billy-DPU GIBBS, Sterling-SHU ENNIS, Dylan-VU ARCIDIACONO, Ryan-VU JORDAN, Rysheed-SJU JONES, Roosevelt-BU BARLOW, Alex-BU CHATMAN, Austin-CU SMITH-RIVERA, DGU POINTER, Sir'Dominic-SJU BROOKS, Devin-CU	CI SO JR JR JR SR FR SR SR JR FROSR SR CI SO SR SR SO JR JR JR SR	G 18 17 18 18 14 18 18 18 18 18 18 18 18 18 18 18 18 18	FTM 68 71 74 61 39 59 35 52 48 44 82 85 94 71 Assist 139 90 74 65 66 64 56 55 54 50 51 50	77 83 87 72 47 72 43 64 65 60 55 104 108 122 93 8 Av 7. 6 5. 4 4. 3. 3. 3. 3. 3. 3. 3. 3. 3. 3. 2. 2. 2. 2. 2. 2. 2. 2. 2. 3. 3. 3. 3. 3. 3. 3. 3. 3. 3. 3. 3. 3.	.883 .855 .851 .847 .830 .819 .814 .813 .800 .788 .787 .770 .763 <b>g/G</b> 72 .61 .00 .11 .06 .67 .56 .29 .22 .06 .00 .94 .83 .78
1. 2. 3. 4. 5. 6. 7. 8. 9. 12. 13. 4. 5. 6. 7. 8. 9. 12. 13. 14. 15. 6. 7. 8. 9. 10. 11. 12. 13.	Player-Team DAVIS, Myles-XU SMITH-RIVERA, DGU DUNHAM, Kellen-BU ARCIDIACONO, Ryan-VU CARLINO, MATE-MU CARRINGTON, Khadeen-SHU MOBLEY, Brandon-SHU HILLIARD, Darrun-VU STAINBROOK, Matt-XU MILLIKEN, James-CU BENTIL, Ben-PC GARRETT, Billy-DPU HARRISON, D'Angelo-SJU HENTON, LaDontae-PC PINKSTON, JayVaughn-VU  SSISTS Player-Team DUNN, Kris-PC DAVIS, Dee-XU WILSON, Derrick-MU GARRETT, Billy-DPU GIBBS, Sterling-SHU ENNIS, Dylan-VU ARCIDIACONO, Ryan-VU JORDAN, Rysheed-SJU JONES, Roosevelt-BU BARLOW, Alex-BU CHATMAN, Austin-CU SMITH-RIVERA, DGU POINTER, Sir'Dominic-SJU BROOKS, Devin-CU	CI SO JR JR JR SR FR SR SR JR FRO SR SR SR CI SO SR SR SO JR JR JR SR	G 18 17 18 18 14 18 18 18 18 18 18 18 18 18 18 18 18 18	FTM 68 71 74 61 39 59 35 52 52 48 44 82 85 94 71 Assist 139 90 74 65 66 64 56 58 55 54 50 51	77 83 87 72 47 72 43 64 65 60 55 104 108 122 93 8 Av 7. 6 5. 4 4. 3. 3. 3. 3. 3. 3. 3. 3. 3. 3. 2. 2. 2. 2. 2. 2. 2. 2. 2. 3. 3. 3. 3. 3. 3. 3. 3. 3. 3. 3. 3. 3.	.883 .855 .851 .847 .830 .819 .814 .813 .800 .788 .787 .770 .763 <b>g/G</b> 72 .61 .00 .11 .06 .67 .56 .29 .22 .06 .00 .94 .83

## 2014-15 Individual Statistics



ST	EALS
##	Player-Te

##	Player-Team	CI	G	Steals	Avg/G
1.	DUNN, Kris-PC	SO	18	50	2.78
2.	BARLOW, Alex-BU	SR	18	34	1.89
3.	CARLINO, Matt-MU	SR	14	26	1.86
4.	SMITH-RIVERA, DGU	JR	17	31	1.82
5.	HILLIARD, Darrun-VU	SR	18	30	1.67
6.	JORDAN, Rysheed-SJU	SO	17	26	1.53
7.	POINTER, Sir'Dominic-SJU	SR	18	27	1.50
8.	CROCKETT, Jamee-DPU	SR	18	26	1.44
9.	DAVIS, Myles-XU	SO	18	23	1.28
10.	WILSON, Derrick-MU	SR	18	22	1.22
11.	GIBBS, Sterling-SHU	JR	16	19	1.19
12.	OBEKPA, Chris-SJU	JR	16	17	1.06
13.	HENTON, LaDontae-PC	SR	18	19	1.06
	McDONALD, Durrell-DPU	JR	18	19	1.06
	SMITH, Joshua-GU	SR	18	19	1.06
	HARRISON, D'Angelo-SJU	SR	18	19	1.06

BLOCKED SHOTS ## Plaver-Team CI G Blocks Avg/G										
Player-Team	CI	G	Blocks	Avg/G						
OBEKPA, Chris-SJU	JR	16	48	3.00						
POINTER, Sir'Dominic-SJU	SR	18	52	2.89						
DESROSIERS, Carson-PC	SR	16	38	2.38						
FISCHER, Luke-MU	SO	18	37	2.06						
HOPKINS, Mikael-GU	SR	18	26	1.44						
STIMAGE, Rashaun-DPU	JR	16	21	1.31						
OCHEFU, Daniel-VU	JR	18	22	1.22						
MOBLEY, Brandon-SHU	SR	17	19	1.12						
DELGADO, Angel-SHU	FR	18	20	1.11						
REYNOLDS, Jalen-XU	SO	18	18	1.00						
WOODS, Kameron-BU	SR	18	16	0.89						
CHUKWU, Paschal-PC	FR	18	16	0.89						
COPELAND, Isaac-GU	FR	18	15	0.83						
CHRABASCZ, Andrew-BU	SO	14	11	0.79						
PINKSTON, JayVaughn-VU	SR	18	13	0.72						
	Player-Team OBEKPA, Chris-SJU POINTER, Sir'Dominic-SJU DESROSIERS, Carson-PC FISCHER, Luke-MU HOPKINS, Mikael-GU STIMAGE, Rashaun-DPU OCHEFU, Daniel-VU MOBLEY, Brandon-SHU DELGADO, Angel-SHU REYNOLDS, Jalen-XU WOODS, Kameron-BU CHUKWU, Paschal-PC COPELAND, Isaac-GU CHRABASCZ, Andrew-BU	Player-Team CI OBEKPA, Chris-SJU JR POINTER, Sir'Dominic-SJU SR DESROSIERS, Carson-PC SR FISCHER, Luke-MU SO HOPKINS, Mikael-GU SR STIMAGE, Rashaun-DPU JR OCHEFU, Daniel-VU JR MOBLEY, Brandon-SHU SR DELGADO, Angel-SHU FR REYNOLDS, Jalen-XU SO WOODS, Kameron-BU SR CHUKWU, Paschal-PC FR COPELAND, Isaac-GU FR CHRABASCZ, Andrew-BU SO	Player-TeamCIGOBEKPA, Chris-SJUJR16POINTER, Sir'Dominic-SJUSR18DESROSIERS, Carson-PCSR16FISCHER, Luke-MUSO18HOPKINS, Mikael-GUSR18STIMAGE, Rashaun-DPUJR16OCHEFU, Daniel-VUJR18MOBLEY, Brandon-SHUSR17DELGADO, Angel-SHUFR18REYNOLDS, Jalen-XUSO18WOODS, Kameron-BUSR18CHUKWU, Paschal-PCFR18COPELAND, Isaac-GUFR18CHRABASCZ, Andrew-BUSO14	Player-Team         CI         G         Blocks           OBEKPA, Chris-SJU         JR         16         48           POINTER, Sir'Dominic-SJU         SR         18         52           DESROSIERS, Carson-PC         SR         16         38           FISCHER, Luke-MU         SO         18         37           HOPKINS, Mikael-GU         SR         18         26           STIMAGE, Rashaun-DPU         JR         16         21           OCHEFU, Daniel-VU         JR         18         22           MOBLEY, Brandon-SHU         SR         17         19           DELGADO, Angel-SHU         FR         18         20           REYNOLDS, Jalen-XU         SO         18         18           WOODS, Kameron-BU         SR         18         16           CHUKWU, Paschal-PC         FR         18         16           COPELAND, Isaac-GU         FR         18         15           CHRABASCZ, Andrew-BU         SO         14         11						

#### ASSIST/TURNOVER RATIO (MIN. 3.0 ASSISTS/GAME)

##	Player-Team	CI	G	Asst	Avg	Turn	Avg	Ratio
1.	WILSON, Derrick-MU	SR	18	90	5.0	29	1.6	3.10
2.	DAVIS, Dee-XU	SR	18	119	6.6	45	2.5	2.64
3.	GIBBS, Sterling-SHU	JR	16	65	4.1	32	2.0	2.03
4.	ENNIS, Dylan-VU	JR	18	66	3.7	33	1.8	2.00
	ARCIDIACONO, Ryan-VU	JR	18	64	3.6	32	1.8	2.00
6.	DUNN, Kris-PC	SO	18	139	7.7	75	4.2	1.85
7.	GARRETT, Billy-DPU	SO	18	74	4.1	41	2.3	1.80
8.	BARLOW, Alex-BU	SR	18	55	3.1	36	2.0	1.53
9.	CHATMAN, Austin-CU	SR	18	54	3.0	42	2.3	1.29
10.	JORDAN, Rysheed-SJU	SO	17	56	3.3	44	2.6	1.27
11.	JONES, Roosevelt-BU	JR	18	58	3.2	46	2.6	1.26

ππ	Italli	u	44-L	ГlЭ	Avg/G
1.	Villanova	18	16-2	1380	76.7
2.	St. John's	18	10-8	1293	71.8
3.	Xavier	18	9-9	1277	70.9
4.	Providence	18	11-7	1264	70.2
5.	Georgetown	18	12-6	1243	69.1
6.	Butler	18	12-6	1238	68.8
7.	Seton Hall	18	6-12	1203	66.8
8.	DePaul	18	6-12	1185	65.8
9.	Creighton	18	4-14	1150	63.9
10.	Marquette	18	4-14	1109	61.6

#### **SCORING DEFENSE**

##	Team	G	Pts	Avg/G
1.	Villanova	18	1150	63.9
2.	Butler	18	1161	64.5
3.	Georgetown	18	1162	64.6
4.	Marquette	18	1230	68.3
5.	Providence	18	1239	68.8
	Xavier	18	1239	68.8
7.	Creighton	18	1245	69.2
8.	DePaul	18	1295	71.9
9.	Seton Hall	18	1306	72.6
10.	St. John's	18	1315	73.1

#### SCORING MARGIN

##	Team	G	OFF	DEF	Margir
1.	Villanova	18	76.7	63.9	+12.8
2.	Georgetown	18	69.1	64.6	+4.5
3.	Butler	18	68.8	64.5	+4.3
4.	Xavier	18	70.9	68.8	+2.1
5.	Providence	18	70.2	68.8	+1.4
6.	St. John's	18	71.8	73.1	-1.2
7.	Creighton	18	63.9	69.2	-5.3
8.	Seton Hall	18	66.8	72.6	-5.7
9.	DePaul	18	65.8	71.9	-6.1
10.	Marquette	18	61.6	68.3	-6.7

#### **FREE THROW PCT**

##	Team	G	FTM	FTA	Pct
1.	Xavier	18	292	390	.749
2.	Villanova	18	318	431	.738
3.	Providence	18	315	441	.714
4.	Creighton	18	238	336	.708
5.	DePaul	18	227	321	.707
6.	Butler	18	282	399	.707
7.	Georgetown	18	302	428	.706
8.	St. John's	18	253	359	.705
9.	Seton Hall	18	248	366	.678
10	Marquette	18	196	308	636

#### **FIELD GOAL PERCENTAGES**

##	Team	G	FG	FGA	Pct
1.	Villanova	18	441	952	.463
2.	Xavier	18	441	973	.453
3.	St. John's	18	458	1030	.445
4.	Georgetown	18	416	937	.444
5.	Providence	18	434	992	.438
6.	Butler	18	428	992	.431
7.	DePaul	18	411	973	.422
8.	Marquette	18	398	973	.409
9.	Creighton	18	390	960	.406
10.	Seton Hall	18	416	1042	.399

## 2014-15 Team Statistics

FI	ELD GOAL F	ст і	DEFEN	ISE		BLOCKED SHOTS	
##	Team	G	FG	FGA	Pct	## Team G Blocks Avg/G	
1.	Georgetown	18	372	928	.401	1. St. John's 18 117 6.50	
2.	Villanova	18	409	998	.410	2. Georgetown 18 91 5.06	
3.	Marquette	18	426	1025	.416	3. Providence 18 86 4.78 4. Villanova 18 68 3.78	
4.	St. John's	18	461	1076	.428	5. DePaul 18 67 3.72	
5. 6.	Butler Providence	18 18	410 413	953 957	.430 .432	Marquette 18 67 3.72	
7.	Xavier	18	421	964	.437	7. Seton Hall 18 63 3.50	
8.	DePaul	18	419	930	.451	8. Butler 18 52 2.89	
9.	Seton Hall	18	462	1021	.452	9. Xavier 18 49 2.72 10. Creighton 18 43 2.39	
10.	Creighton	18	440	972	.453	9	
<b>9</b> _	POINT FG P	CT.				ASSISTS ## Team G Assists Avg/G	
-د ##		G	FG	FGA	Pct	1. Xavier 18 290 16.11	
1.	Villanova	18	180	450	.400	2. Villanova 18 287 15.94	
2.	St. John's	18	124	323	.384	3. Marquette 18 247 13.72	
3.	Butler	18	100	262	.382	4. Providence 18 241 13.39 5. Creighton 18 233 12.94	
4.	DePaul	18	136	390	.349	6. St. John's 18 228 12.67	
5.	Georgetown	18	109	317	.344	Georgetown 18 228 12.67	
6. 7.	Creighton Seton Hall	18 18	132 123	390 367	.338 .335	8. Seton Hall 18 218 12.11	
7. 8.	Marquette	18	117	361	.324	9. DePaul 18 211 11.72	
9.	Xavier	18	103	326	.316	10. Butler 18 202 11.22	
10.	Providence	18	81	284	.285	STEALS	
_						## Team G Steals Avg/G	
	POINT FG P				_	1. Georgetown 18 130 7.22 2. Marquette 18 126 7.00	
##		G	FG 100	FGA	Pct	3. Villanova 18 121 6.72	
1. 2.	Seton Hall DePaul	18 18	102 94	340 308	.300 .305	4. St. John's 18 119 6.61	
3.	Butler	18	106	328	.323	5. Providence 18 116 6.44	
4.	Villanova	18	111	337	.329	6. DePaul 18 106 5.89	
5.	St. John's	18	139	397	.350	7. Xavier 18 100 5.56 8. Butler 18 92 5.11	
6.	Xavier	18	134	377	.355	Seton Hall 18 92 5.11	
7.	Providence	18	127	344	.369	10. Creighton 18 73 4.06	
8.							
	Marquette	18	134	362	.370	5	
9.	Georgetown	18	123	329	.374	REBOUNDING MARGIN	Avg Margin
9.	•					REBOUNDING MARGIN           ## Team         G TEAM         Avg         OPP           1. Butler         18         655         36.4         524	<b>Avg Margin</b> 29.1 +7.3
9. 10.	Georgetown Creighton	18 18	123 135	329 348	.374	REBOUNDING MARGIN           ## Team         G         TEAM         Avg         OPP           1. Butler         18         655         36.4         524           2. Providence         18         637         35.4         575	29.1 +7.3 31.9 +3.4
9. 10.	Georgetown Creighton	18 18	123 135	329 348	.374	REBOUNDING MARGIN           ## Team         G TEAM         Avg         OPP           1. Butler         18 655 36.4 524         524           2. Providence         18 637 35.4 575         575           3. Xavier         18 618 34.3 567	29.1 +7.3 31.9 +3.4 31.5 +2.8
9. 10. <b>RI</b> ## 1.	Georgetown Creighton EBOUNDING Team Butler	18 18 <b>OFF</b> <b>G</b> 18	123 135 <b>ENSE</b> Reb 655	329 348 <b>Avg/G</b> 36.4	.374	REBOUNDING MARGIN         ## Team       G       TEAM       Avg       OPP         1.       Butler       18       655       36.4       524         2.       Providence       18       637       35.4       575         3.       Xavier       18       618       34.3       567         4.       Villanova       18       618       34.3       578	29.1 +7.3 31.9 +3.4 31.5 +2.8 32.1 +2.2
9. 10. <b>RI</b> ## 1. 2.	Georgetown Creighton  EBOUNDING Team Butler Seton Hall	18 18 <b>OFF</b> <b>G</b> 18 18	123 135 <b>ENSE</b> <b>Reb</b> 655 646	329 348 <b>Avg/G</b> 36.4 35.9	.374	REBOUNDING MARGIN           ## Team         G TEAM         Avg         OPP           1. Butler         18 655 36.4 524         524           2. Providence         18 637 35.4 575         575           3. Xavier         18 618 34.3 567	29.1 +7.3 31.9 +3.4 31.5 +2.8
9. 10. <b>RI</b> ## 1. 2. 3.	Georgetown Creighton  EBOUNDING Team Butler Seton Hall Providence	18 18 <b>OFF</b> <b>G</b> 18 18 18	123 135 <b>ENSE</b> <b>Reb</b> 655 646 637	329 348 <b>Avg/G</b> 36.4 35.9 35.4	.374	REBOUNDING MARGIN           ## Team         G TEAM         Avg         OPP           1. Butler         18 655         36.4         524           2. Providence         18 637         35.4         575           3. Xavier         18 618         34.3         567           4. Villanova         18 618         34.3         578           Georgetown         18 628         34.9         588           6. Creighton         18 608         33.8         587           7. Seton Hall         18 646         35.9         658	29.1 +7.3 31.9 +3.4 31.5 +2.8 32.1 +2.2 32.7 +2.2 32.6 +1.2 36.6 -0.7
9. 10. <b>RI</b> ## 1. 2. 3. 4.	Georgetown Creighton  EBOUNDING Team Butler Seton Hall Providence Georgetown	18 18 <b>OFF</b> <b>G</b> 18 18 18	123 135 <b>ENSE</b> <b>Reb</b> 655 646 637 628	329 348 Avg/G 36.4 35.9 35.4 34.9	.374	REBOUNDING MARGIN           ## Team         G TEAM         Avg         OPP           1. Butler         18 655         36.4         524           2. Providence         18 637         35.4         575           3. Xavier         18 618         34.3         567           4. Villanova         18 618         34.3         578           Georgetown         18 628         34.9         588           6. Creighton         18 608         33.8         587           7. Seton Hall         18 646         35.9         658           8. Marquette         18 577         32.1         684	29.1 +7.3 31.9 +3.4 31.5 +2.8 32.1 +2.2 32.7 +2.2 32.6 +1.2 36.6 -0.7 38.0 -5.9
9. 10. <b>RI</b> ## 1. 2. 3.	Georgetown Creighton  EBOUNDING Team Butler Seton Hall Providence Georgetown Villanova	18 18 6 <b>OFF</b> <b>G</b> 18 18 18 18	123 135 <b>ENSE</b> <b>Reb</b> 655 646 637 628 618	329 348 Avg/G 36.4 35.9 35.4 34.9 34.3	.374	REBOUNDING MARGIN           ## Team         G         TEAM         Avg         OPP           1. Butler         18         655         36.4         524           2. Providence         18         637         35.4         575           3. Xavier         18         618         34.3         567           4. Villanova         18         618         34.3         578           Georgetown         18         628         34.9         588           6. Creighton         18         608         33.8         587           7. Seton Hall         18         646         35.9         658           8. Marquette         18         577         32.1         684           9. DePaul         18         538         29.9         646	29.1 +7.3 31.9 +3.4 31.5 +2.8 32.1 +2.2 32.7 +2.2 32.6 +1.2 36.6 -0.7 38.0 -5.9 35.9 -6.0
9. 10. <b>RI</b> ## 1. 2. 3. 4.	Georgetown Creighton  EBOUNDING Team Butler Seton Hall Providence Georgetown Villanova Xavier	18 18 <b>OFF</b> <b>G</b> 18 18 18	123 135 <b>ENSE</b> <b>Reb</b> 655 646 637 628	329 348 Avg/G 36.4 35.9 35.4 34.9	.374	REBOUNDING MARGIN           ## Team         G         TEAM         Avg         OPP           1. Butler         18         655         36.4         524           2. Providence         18         637         35.4         575           3. Xavier         18         618         34.3         567           4. Villanova         18         618         34.3         578           Georgetown         18         628         34.9         588           6. Creighton         18         608         33.8         587           7. Seton Hall         18         646         35.9         658           8. Marquette         18         577         32.1         684           9. DePaul         18         538         29.9         646           10. St. John's         18         593         32.9         711	29.1 +7.3 31.9 +3.4 31.5 +2.8 32.1 +2.2 32.7 +2.2 32.6 +1.2 36.6 -0.7 38.0 -5.9
9. 10. <b>RI</b> ## 1. 2. 3. 4. 5.	Georgetown Creighton  SBOUNDING  Team  Butler Seton Hall Providence Georgetown Villanova Xavier Creighton St. John's	18 18 <b>OFF</b> <b>G</b> 18 18 18 18 18	123 135 <b>ENSE</b> <b>Reb</b> 655 646 637 628 618 618 608 593	329 348 <b>Avg/G</b> 36.4 35.9 35.4 34.9 34.3 34.3 33.8 32.9	.374	REBOUNDING MARGIN           ## Team         G TEAM         Avg         OPP           1. Butler         18 655 36.4 524         52.4           2. Providence         18 618 34.3 567         35.4 575           3. Xavier         18 618 34.3 567           4. Villanova         18 618 34.3 578           Georgetown         18 628 34.9 588           6. Creighton         18 608 33.8 587           7. Seton Hall         18 646 35.9 658           8. Marquette         18 577 32.1 684           9. DePaul         18 538 29.9 646           10. St. John's         18 593 32.9 711           TURNOVER MARGIN	29.1 +7.3 31.9 +3.4 31.5 +2.8 32.1 +2.2 32.7 +2.2 32.6 +1.2 36.6 -0.7 38.0 -5.9 35.9 -6.0 39.5 -6.6
9. 10. <b>RI</b> ## 1. 2. 3. 4. 5.	Georgetown Creighton  SBOUNDING  Team  Butler Seton Hall Providence Georgetown Villanova Xavier Creighton St. John's Marquette	18 18 6 <b>OFF</b> <b>G</b> 18 18 18 18 18 18	123 135 <b>ENSE</b> <b>Reb</b> 655 646 637 628 618 618 608 593 577	329 348 <b>Avg/G</b> 36.4 35.9 35.4 34.9 34.3 34.3 33.8 32.9 32.1	.374	## Team G TEAM Avg OPP  1. Butler 18 655 36.4 524  2. Providence 18 637 35.4 575  3. Xavier 18 618 34.3 567  4. Villanova 18 618 34.3 578     Georgetown 18 628 34.9 588  6. Creighton 18 608 33.8 587  7. Seton Hall 18 646 35.9 658  8. Marquette 18 577 32.1 684  9. DePaul 18 538 29.9 646  10. St. John's 18 593 32.9 711  TURNOVER MARGIN  ## Team G TEAM Avg OPP	29.1 +7.3 31.9 +3.4 31.5 +2.8 32.1 +2.2 32.7 +2.2 32.6 +1.2 36.6 -0.7 38.0 -5.9 35.9 -6.0 39.5 -6.6
9. 10. <b>RI</b> ## 1. 2. 3. 4. 5.	Georgetown Creighton  SBOUNDING  Team  Butler Seton Hall Providence Georgetown Villanova Xavier Creighton St. John's	18 18 <b>OFF</b> <b>G</b> 18 18 18 18 18	123 135 <b>ENSE</b> <b>Reb</b> 655 646 637 628 618 618 608 593	329 348 <b>Avg/G</b> 36.4 35.9 35.4 34.9 34.3 34.3 33.8 32.9	.374	## Team G TEAM Avg OPP 1. Butler 18 655 36.4 524 2. Providence 18 637 35.4 575 3. Xavier 18 618 34.3 567 4. Villanova 18 618 34.3 578 Georgetown 18 628 34.9 588 6. Creighton 18 608 33.8 587 7. Seton Hall 18 646 35.9 658 8. Marquette 18 577 32.1 684 9. DePaul 18 538 29.9 646 10. St. John's 18 593 32.9 711  TURNOVER MARGIN ## Team G TEAM Avg OPP 1. Villanova 18 193 10.7 224	29.1 +7.3 31.9 +3.4 31.5 +2.8 32.1 +2.2 32.7 +2.2 32.6 +1.2 36.6 -0.7 38.0 -5.9 35.9 -6.0 39.5 -6.6  Avg Margin 12.4 +1.72
9. 10. <b>RI</b> ## 1. 2. 3. 4. 5. 7. 8. 9. 10.	Georgetown Creighton  EBOUNDING Team Butler Seton Hall Providence Georgetown Villanova Xavier Creighton St. John's Marquette DePaul	18 18 18 18 18 18 18 18 18 18 18 18	123 135 <b>ENSE</b> <b>Reb</b> 655 646 637 628 618 618 608 593 577 538	329 348 Avg/G 36.4 35.9 35.4 34.9 34.3 34.3 32.9 32.1 29.9	.374	## Team G TEAM Avg OPP  1. Butler 18 655 36.4 524  2. Providence 18 637 35.4 575  3. Xavier 18 618 34.3 567  4. Villanova 18 618 34.3 578     Georgetown 18 628 34.9 588  6. Creighton 18 608 33.8 587  7. Seton Hall 18 646 35.9 658  8. Marquette 18 577 32.1 684  9. DePaul 18 538 29.9 646  10. St. John's 18 593 32.9 711  TURNOVER MARGIN  ## Team G TEAM Avg OPP	29.1 +7.3 31.9 +3.4 31.5 +2.8 32.1 +2.2 32.7 +2.2 32.6 +1.2 36.6 -0.7 38.0 -5.9 35.9 -6.0 39.5 -6.6
9. 10. <b>RI</b> ## 1. 2. 3. 4. 5. 7. 8. 9. 10. <b>RI</b>	Georgetown Creighton  EBOUNDING Team Butler Seton Hall Providence Georgetown Villanova Xavier Creighton St. John's Marquette DePaul  EBOUNDING	18 18 18 18 18 18 18 18 18 18 18 18 18	123 135 <b>ENSE</b> <b>Reb</b> 655 646 637 628 618 618 608 593 577 538	329 348 Avg/G 36.4 35.9 35.4 34.9 34.3 34.3 32.9 32.1 29.9	.374	## Team G TEAM Avg OPP  1. Butler 18 655 36.4 524 2. Providence 18 637 35.4 575 3. Xavier 18 618 34.3 567 4. Villanova 18 618 34.3 578 Georgetown 18 628 34.9 588 6. Creighton 18 608 33.8 587 7. Seton Hall 18 646 35.9 658 8. Marquette 18 577 32.1 684 9. DePaul 18 538 29.9 646 10. St. John's 18 593 32.9 711  TURNOVER MARGIN  ## Team G TEAM Avg OPP 1. Villanova 18 193 10.7 224 2. St. John's 18 187 10.4 213 3. Providence 18 210 11.7 221 4. Georgetown 18 222 12.3 227	29.1 +7.3 31.9 +3.4 31.5 +2.8 32.1 +2.2 32.7 +2.2 32.6 +1.2 36.6 -0.7 38.0 -5.9 35.9 -6.0 39.5 -6.6  Avg Margin 12.4 +1.72 11.8 +1.44 12.3 +0.61 12.6 +0.28
9. 10. <b>RI</b> ## 1. 2. 3. 4. 5. 7. 8. 9. 10. <b>RI</b> ##	Georgetown Creighton  EBOUNDING Team Butler Seton Hall Providence Georgetown Villanova Xavier Creighton St. John's Marquette DePaul  EBOUNDING Team	18 18 18 18 18 18 18 18 18 18 18 18 18 1	123 135 <b>ENSE</b> Reb 655 646 637 628 618 608 593 577 538	329 348 Avg/G 36.4 35.9 35.4 34.9 34.3 33.8 32.9 32.1 29.9	.374	## Team G TEAM Avg OPP  1. Butler 18 655 36.4 524 2. Providence 18 637 35.4 575 3. Xavier 18 618 34.3 567 4. Villanova 18 618 34.3 578     Georgetown 18 628 34.9 588 6. Creighton 18 608 33.8 587 7. Seton Hall 18 646 35.9 658 8. Marquette 18 577 32.1 684 9. DePaul 18 538 29.9 646 10. St. John's 18 593 32.9 711  TURNOVER MARGIN  ## Team G TEAM Avg OPP 1. Villanova 18 193 10.7 224 2. St. John's 18 187 10.4 213 3. Providence 18 210 11.7 221 4. Georgetown 18 222 12.3 227     Xavier 18 214 11.9 219	29.1 +7.3 31.9 +3.4 31.5 +2.8 32.1 +2.2 32.7 +2.2 32.6 +1.2 36.6 -0.7 38.0 -5.9 35.9 -6.0 39.5 -6.6  Avg Margin 12.4 +1.72 11.8 +1.44 12.3 +0.61 12.6 +0.28 12.2 +0.28
9. 10. <b>RI</b> ## 1. 2. 3. 4. 5. 7. 8. 9. 10. <b>RI</b>	Georgetown Creighton  EBOUNDING Team Butler Seton Hall Providence Georgetown Villanova Xavier Creighton St. John's Marquette DePaul  EBOUNDING	18 18 18 18 18 18 18 18 18 18 18 18 18	123 135 <b>ENSE Reb</b> 655 646 637 628 618 618 608 593 577 538 <b>ENSE Reb</b> 524	329 348 Avg/G 36.4 35.9 35.4 34.9 34.3 34.3 32.9 32.1 29.9	.374	## Team G TEAM Avg OPP  1. Butler 18 655 36.4 524 2. Providence 18 637 35.4 575 3. Xavier 18 618 34.3 567 4. Villanova 18 618 34.3 578     Georgetown 18 628 34.9 588 6. Creighton 18 608 33.8 587 7. Seton Hall 18 646 35.9 658 8. Marquette 18 577 32.1 684 9. DePaul 18 538 29.9 646 10. St. John's 18 593 32.9 711  TURNOVER MARGIN  ## Team G TEAM Avg OPP 1. Villanova 18 193 10.7 224 2. St. John's 18 187 10.4 213 3. Providence 18 210 11.7 221 4. Georgetown 18 222 12.3 227     Xavier 18 214 11.9 219 6. Marquette 18 235 13.1 231	29.1 +7.3 31.9 +3.4 31.5 +2.8 32.1 +2.2 32.7 +2.2 32.6 +1.2 36.6 -0.7 38.0 -5.9 35.9 -6.0 39.5 -6.6  Avg Margin 12.4 +1.72 11.8 +1.44 12.3 +0.61 12.6 +0.28 12.2 +0.28 12.8 -0.22
9. 10. <b>RII</b> ## 1. 2. 3. 4. 5. 7. 8. 9. 10. <b>RII</b> ## 1.	Georgetown Creighton  EBOUNDING Team Butler Seton Hall Providence Georgetown Villanova Xavier Creighton St. John's Marquette DePaul  EBOUNDING Team Butler	18 18 18 6 OFF G 18 18 18 18 18 18 18 18 18 18 18 18 18	123 135 <b>ENSE</b> Reb 655 646 637 628 618 608 593 577 538	329 348 Avg/G 36.4 35.9 35.4 34.9 34.3 33.8 32.9 32.1 29.9	.374	## Team G TEAM Avg OPP  1. Butler 18 655 36.4 524 2. Providence 18 637 35.4 575 3. Xavier 18 618 34.3 567 4. Villanova 18 618 34.3 578     Georgetown 18 628 34.9 588 6. Creighton 18 608 33.8 587 7. Seton Hall 18 646 35.9 658 8. Marquette 18 577 32.1 684 9. DePaul 18 538 29.9 646 10. St. John's 18 593 32.9 711  TURNOVER MARGIN  ## Team G TEAM Avg OPP 1. Villanova 18 193 10.7 224 2. St. John's 18 187 10.4 213 3. Providence 18 210 11.7 221 4. Georgetown 18 222 12.3 227     Xavier 18 214 11.9 219	29.1 +7.3 31.9 +3.4 31.5 +2.8 32.1 +2.2 32.7 +2.2 32.6 +1.2 36.6 -0.7 38.0 -5.9 35.9 -6.0 39.5 -6.6  Avg Margin 12.4 +1.72 11.8 +1.44 12.3 +0.61 12.6 +0.28 12.2 +0.28
9. 10.  RI ## 1. 2. 3. 4. 5.  7. 8. 9. 10.  RI ## 1. 2. 3. 4.	Georgetown Creighton  EBOUNDING Team Butler Seton Hall Providence Georgetown Villanova Xavier Creighton St. John's Marquette DePaul  EBOUNDING Team Butler Xavier Providence Villanova	18 18 18 18 18 18 18 18 18 18 18 18 18 1	123 135 Reb 655 646 637 628 618 608 593 577 538 ENSE Reb 524 567 575 578	329 348 Avg/G 36.4 35.9 35.4 34.3 34.3 32.9 32.1 29.9 Avg/G 29.1 31.5 31.9 32.1	.374	## Team G TEAM Avg OPP  1. Butler 18 655 36.4 524 2. Providence 18 637 35.4 575 3. Xavier 18 618 34.3 567 4. Villanova 18 618 34.3 578     Georgetown 18 628 34.9 588 6. Creighton 18 608 33.8 587 7. Seton Hall 18 646 35.9 658 8. Marquette 18 577 32.1 684 9. DePaul 18 538 29.9 646 10. St. John's 18 593 32.9 711  TURNOVER MARGIN  ## Team G TEAM Avg OPP 1. Villanova 18 193 10.7 224 2. St. John's 18 187 10.4 213 3. Providence 18 210 11.7 221 4. Georgetown 18 222 12.3 227     Xavier 18 214 11.9 219 6. Marquette 18 235 13.1 231 7. DePaul 18 220 12.2 214 8. Butler 18 194 10.8 186 9. Seton Hall 18 212 11.8 187	29.1 +7.3 31.9 +3.4 31.5 +2.8 32.1 +2.2 32.7 +2.2 32.6 +1.2 36.6 -0.7 38.0 -5.9 35.9 -6.0 39.5 -6.6  Avg Margin 12.4 +1.72 11.8 +1.44 12.3 +0.61 12.6 +0.28 12.2 +0.28 12.2 +0.28 12.8 -0.22 11.9 -0.33 10.3 -0.44 10.4 -1.39
9. 10. RI ## 1. 2. 3. 4. 5. RI ## 1. 2. 3. 4. 5.	Georgetown Creighton  EBOUNDING Team Butler Seton Hall Providence Georgetown Villanova Xavier Creighton St. John's Marquette DePaul  EBOUNDING Team Butler Xavier Providence Villanova Creighton	18 18 18 18 18 18 18 18 18 18 18 18 18 1	123 135 Reb 655 646 637 628 618 618 608 593 577 538 EENSE Reb 524 567 575 578 587	329 348 Avg/G 36.4 35.9 35.4 34.3 34.3 32.9 32.1 29.9 Avg/G 29.1 31.5 31.9 32.1 32.6	.374	## Team G TEAM Avg OPP  1. Butler 18 655 36.4 524 2. Providence 18 637 35.4 575 3. Xavier 18 618 34.3 567 4. Villanova 18 618 34.3 578 Georgetown 18 628 34.9 588 6. Creighton 18 608 33.8 587 7. Seton Hall 18 646 35.9 658 8. Marquette 18 577 32.1 684 9. DePaul 18 538 29.9 646 10. St. John's 18 593 32.9 711  TURNOVER MARGIN  ## Team G TEAM Avg OPP 1. Villanova 18 193 10.7 224 2. St. John's 18 187 10.4 213 3. Providence 18 210 11.7 221 4. Georgetown 18 222 12.3 227 Xavier 18 214 11.9 219 6. Marquette 18 235 13.1 231 7. DePaul 18 220 12.2 214 8. Butler 18 194 10.8 186	29.1 +7.3 31.9 +3.4 31.5 +2.8 32.1 +2.2 32.7 +2.2 32.6 +1.2 36.6 -0.7 38.0 -5.9 35.9 -6.0 39.5 -6.6  Avg Margin 12.4 +1.72 11.8 +1.44 12.3 +0.61 12.6 +0.28 12.2 +0.28 12.2 +0.28 12.8 -0.22 11.9 -0.33 10.3 -0.44
9. 10. <b>RI</b> ## 1. 2. 3. 4. 5. 7. 8. 9. 10. <b>RI</b> ## 1. 2. 3. 4. 5. 6.	Georgetown Creighton  EBOUNDING Team Butler Seton Hall Providence Georgetown Villanova Xavier Creighton St. John's Marquette DePaul  EBOUNDING Team Butler Xavier Providence Villanova Creighton Georgetown	18 18 18 18 18 18 18 18 18 18 18 18 18 1	123 135 <b>ENSE</b> Reb 655 646 637 628 618 618 608 593 577 538 <b>ENSE</b> Reb 524 567 575 578 587 588	329 348 Avg/G 36.4 35.9 35.4 34.3 34.3 32.9 32.1 29.9 Avg/G 29.1 31.5 31.9 32.1 32.6 32.7	.374	## Team G TEAM Avg OPP  1. Butler 18 655 36.4 524 2. Providence 18 637 35.4 575 3. Xavier 18 618 34.3 567 4. Villanova 18 618 34.3 578     Georgetown 18 628 34.9 588 6. Creighton 18 608 33.8 587 7. Seton Hall 18 646 35.9 658 8. Marquette 18 577 32.1 684 9. DePaul 18 538 29.9 646 10. St. John's 18 593 32.9 711  TURNOVER MARGIN  ## Team G TEAM Avg OPP 1. Villanova 18 193 10.7 224 2. St. John's 18 187 10.4 213 3. Providence 18 210 11.7 221 4. Georgetown 18 222 12.3 227     Xavier 18 214 11.9 219 6. Marquette 18 235 13.1 231 7. DePaul 18 220 12.2 214 8. Butler 18 194 10.8 186 9. Seton Hall 18 212 11.8 187 10. Creighton 18 213 11.8 178	29.1 +7.3 31.9 +3.4 31.5 +2.8 32.1 +2.2 32.7 +2.2 32.6 +1.2 36.6 -0.7 38.0 -5.9 35.9 -6.0 39.5 -6.6  Avg Margin 12.4 +1.72 11.8 +1.44 12.3 +0.61 12.6 +0.28 12.2 +0.28 12.2 +0.28 12.8 -0.22 11.9 -0.33 10.3 -0.44 10.4 -1.39
9. 10. <b>RI</b> ## 1. 2. 3. 4. 5. 7. 8. 9. 10. <b>RI</b> ## 1. 2. 3. 4. 5. 6. 7.	Georgetown Creighton  EBOUNDING Team Butler Seton Hall Providence Georgetown Villanova Xavier Creighton St. John's Marquette DePaul  EBOUNDING Team Butler Xavier Providence Villanova Creighton Georgetown DePaul	18 18 18 18 18 18 18 18 18 18 18 18 18 1	123 135 <b>ENSE</b> Reb 655 646 637 628 618 618 608 593 577 538 <b>ENSE</b> Reb 524 567 575 578 588 646	329 348 Avg/G 36.4 35.9 35.4 34.3 34.3 32.9 32.1 29.9 Avg/G 29.1 31.5 31.9 32.1 32.6 32.7 35.9	.374	## Team	29.1 +7.3 31.9 +3.4 31.5 +2.8 32.1 +2.2 32.7 +2.2 32.6 +1.2 36.6 -0.7 38.0 -5.9 35.9 -6.0 39.5 -6.6  Avg Margin 12.4 +1.72 11.8 +1.44 12.3 +0.61 12.6 +0.28 12.2 +0.28 12.8 -0.22 11.9 -0.33 10.3 -0.44 10.4 -1.39 9.9 -1.94  Avg Ratio
9. 10. <b>RI</b> ## 1. 2. 3. 4. 5. 7. 8. 9. 10. <b>RI</b> ## 1. 2. 3. 4. 5. 6.	Georgetown Creighton  EBOUNDING Team Butler Seton Hall Providence Georgetown Villanova Xavier Creighton St. John's Marquette DePaul  EBOUNDING Team Butler Xavier Providence Villanova Creighton Georgetown DePaul Seton Hall	18 18 18 18 18 18 18 18 18 18 18 18 18 1	123 135 Reb 655 646 637 628 618 618 608 593 577 538 ENSE Reb 524 567 575 578 587 588 646 658	329 348 Avg/G 36.4 35.9 35.4 34.3 34.3 32.9 32.1 29.9 Avg/G 29.1 31.5 31.9 32.1 32.6 32.7 35.9 36.6	.374	## Team G TEAM Avg OPP  1. Butler 18 655 36.4 524 2. Providence 18 637 35.4 575 3. Xavier 18 618 34.3 567 4. Villanova 18 618 34.3 578     Georgetown 18 628 34.9 588 6. Creighton 18 608 33.8 587 7. Seton Hall 18 646 35.9 658 8. Marquette 18 577 32.1 684 9. DePaul 18 538 29.9 646 10. St. John's 18 593 32.9 711  TURNOVER MARGIN  ## Team G TEAM Avg OPP 1. Villanova 18 193 10.7 224 2. St. John's 18 187 10.4 213 3. Providence 18 210 11.7 221 4. Georgetown 18 222 12.3 227     Xavier 18 214 11.9 219 6. Marquette 18 235 13.1 231 7. DePaul 18 220 12.2 214 8. Butler 18 194 10.8 186 9. Seton Hall 18 212 11.8 187 10. Creighton 18 213 11.8 178  ASSIST/TURNOVER RATIO  ## Team G Asst Avg Turn 1. Villanova 18 287 15.9 193	29.1 +7.3 31.9 +3.4 31.5 +2.8 32.1 +2.2 32.7 +2.2 32.6 +1.2 36.6 -0.7 38.0 -5.9 35.9 -6.0 39.5 -6.6  Avg Margin 12.4 +1.72 11.8 +1.44 12.3 +0.61 12.6 +0.28 12.2 +0.28 12.2 +0.28 12.8 -0.22 11.9 -0.33 10.3 -0.44 10.4 -1.39 9.9 -1.94  Avg Ratio 10.7 1.49
9. 10. <b>RI</b> ## 1. 2. 3. 4. 5. 7. 8. 9. 10. <b>RI</b> ## 1. 2. 3. 4. 5. 6. 7. 8. 9.	Georgetown Creighton  EBOUNDING Team Butler Seton Hall Providence Georgetown Villanova Xavier Creighton St. John's Marquette DePaul  EBOUNDING Team Butler Xavier Providence Villanova Creighton Georgetown DePaul	18 18 18 18 18 18 18 18 18 18 18 18 18 1	123 135 <b>ENSE</b> Reb 655 646 637 628 618 618 608 593 577 538 <b>ENSE</b> Reb 524 567 575 578 588 646	329 348 Avg/G 36.4 35.9 35.4 34.3 34.3 32.9 32.1 29.9 Avg/G 29.1 31.5 31.9 32.1 32.6 32.7 35.9	.374	## Team G TEAM Avg OPP  1. Butler 18 655 36.4 524 2. Providence 18 637 35.4 575 3. Xavier 18 618 34.3 567 4. Villanova 18 618 34.3 578     Georgetown 18 628 34.9 588 6. Creighton 18 608 33.8 587 7. Seton Hall 18 646 35.9 658 8. Marquette 18 577 32.1 684 9. DePaul 18 538 29.9 646 10. St. John's 18 593 32.9 711  TURNOVER MARGIN  ## Team G TEAM Avg OPP 1. Villanova 18 193 10.7 224 2. St. John's 18 187 10.4 213 3. Providence 18 210 11.7 221 4. Georgetown 18 222 12.3 227     Xavier 18 214 11.9 219 6. Marquette 18 235 13.1 231 7. DePaul 18 225 12.2 214 8. Butler 18 194 10.8 186 9. Seton Hall 18 212 11.8 187 10. Creighton 18 213 11.8 178  ASSIST/TURNOVER RATIO  ## Team G Asst Avg Turn 1. Villanova 18 287 15.9 193 2. Xavier 18 287 15.9 193 2. Xavier 18 290 16.1 214	29.1 +7.3 31.9 +3.4 31.5 +2.8 32.1 +2.2 32.7 +2.2 32.6 +1.2 36.6 -0.7 38.0 -5.9 35.9 -6.0 39.5 -6.6  Avg Margin 12.4 +1.72 11.8 +1.44 12.3 +0.61 12.6 +0.28 12.2 +0.28 12.8 +0.22 11.9 -0.33 10.3 -0.44 10.4 -1.39 9.9 -1.94  Avg Ratio 10.7 1.49 11.9 1.36
9. 10. <b>RI</b> ## 1. 2. 3. 4. 5. 7. 8. 9. 10. <b>RI</b> ## 1. 2. 3. 4. 5. 6. 7. 8. 9.	Georgetown Creighton  ZBOUNDING Team Butler Seton Hall Providence Georgetown Villanova Xavier Creighton St. John's Marquette DePaul  ZBOUNDING Team Butler Xavier Providence Villanova Creighton Georgetown DePaul Seton Hall Marquette	18 18 18 18 18 18 18 18 18 18 18 18 18 1	123 135 <b>ENSE Reb</b> 655 646 637 628 618 618 608 593 577 538 <b>ENSE Reb</b> 524 567 575 578 588 646 658 684	329 348 Avg/G 36.4 35.9 35.4 34.9 34.3 32.9 32.1 29.9 Avg/G 29.1 31.5 31.9 32.1 32.6 32.7 35.9 36.6 38.0	.374	## Team G TEAM Avg OPP  1. Butler 18 655 36.4 524 2. Providence 18 637 35.4 575 3. Xavier 18 618 34.3 567 4. Villanova 18 618 34.3 578     Georgetown 18 628 34.9 588 6. Creighton 18 608 33.8 587 7. Seton Hall 18 646 35.9 658 8. Marquette 18 577 32.1 684 9. DePaul 18 538 29.9 646 10. St. John's 18 593 32.9 711  TURNOVER MARGIN  ## Team G TEAM Avg OPP 1. Villanova 18 193 10.7 224 2. St. John's 18 187 10.4 213 3. Providence 18 210 11.7 221 4. Georgetown 18 222 12.3 227     Xavier 18 214 11.9 219 6. Marquette 18 235 13.1 231 7. DePaul 18 220 12.2 214 8. Butler 18 194 10.8 186 9. Seton Hall 18 212 11.8 187 10. Creighton 18 213 11.8 178  ASSIST/TURNOVER RATIO  ## Team G Asst Avg Turn 1. Villanova 18 287 15.9 193 2. Xavier 18 290 16.1 214 3. St. John's 18 290 16.1 214 3. St. John's 18 290 16.1 214	29.1 +7.3 31.9 +3.4 31.5 +2.8 32.1 +2.2 32.7 +2.2 32.6 +1.2 36.6 -0.7 38.0 -5.9 35.9 -6.0 39.5 -6.6  Avg Margin 12.4 +1.72 11.8 +1.44 12.3 +0.61 12.6 +0.28 12.2 +0.28 12.8 -0.22 11.9 -0.33 10.3 -0.44 10.4 -1.39 9.9 -1.94  Avg Ratio 10.7 1.49 11.9 1.36 10.4 1.22
9. 10. <b>RI</b> ## 1. 2. 3. 4. 5. 7. 8. 9. 10. <b>RI</b> ## 1. 2. 3. 4. 5. 6. 7. 8. 9.	Georgetown Creighton  ZBOUNDING Team Butler Seton Hall Providence Georgetown Villanova Xavier Creighton St. John's Marquette DePaul  ZBOUNDING Team Butler Xavier Providence Villanova Creighton Georgetown DePaul Seton Hall Marquette	18 18 18 18 18 18 18 18 18 18 18 18 18 1	123 135 <b>ENSE Reb</b> 655 646 637 628 618 618 608 593 577 538 <b>ENSE Reb</b> 524 567 575 578 588 646 658 684	329 348 Avg/G 36.4 35.9 35.4 34.3 34.3 32.9 32.1 29.9 Avg/G 29.1 31.5 31.9 32.1 32.6 32.7 35.9 36.6 38.0	.374	## Team G TEAM Avg OPP  1. Butler 18 655 36.4 524 2. Providence 18 637 35.4 575 3. Xavier 18 618 34.3 567 4. Villanova 18 618 34.3 578     Georgetown 18 628 34.9 588 6. Creighton 18 608 33.8 587 7. Seton Hall 18 646 35.9 658 8. Marquette 18 577 32.1 684 9. DePaul 18 538 29.9 646 10. St. John's 18 593 32.9 711  TURNOVER MARGIN  ## Team G TEAM Avg OPP 1. Villanova 18 193 10.7 224 2. St. John's 18 187 10.4 213 3. Providence 18 210 11.7 221 4. Georgetown 18 222 12.3 227     Xavier 18 214 11.9 219 6. Marquette 18 235 13.1 231 7. DePaul 18 225 12.2 214 8. Butler 18 194 10.8 186 9. Seton Hall 18 212 11.8 187 10. Creighton 18 213 11.8 178  ASSIST/TURNOVER RATIO  ## Team G Asst Avg Turn 1. Villanova 18 287 15.9 193 2. Xavier 18 287 15.9 193 2. Xavier 18 290 16.1 214	29.1 +7.3 31.9 +3.4 31.5 +2.8 32.1 +2.2 32.7 +2.2 32.6 +1.2 36.6 -0.7 38.0 -5.9 35.9 -6.0 39.5 -6.6  Avg Margin 12.4 +1.72 11.8 +1.44 12.3 +0.61 12.6 +0.28 12.2 +0.28 12.8 +0.22 11.9 -0.33 10.3 -0.44 10.4 -1.39 9.9 -1.94  Avg Ratio 10.7 1.49 11.9 1.36
9. 10. <b>RI</b> ## 1. 2. 3. 4. 5. 7. 8. 9. 10. <b>RI</b> ## 1. 2. 3. 4. 5. 6. 7. 8. 9.	Georgetown Creighton  ZBOUNDING Team Butler Seton Hall Providence Georgetown Villanova Xavier Creighton St. John's Marquette DePaul  ZBOUNDING Team Butler Xavier Providence Villanova Creighton Georgetown DePaul Seton Hall Marquette	18 18 18 18 18 18 18 18 18 18 18 18 18 1	123 135 <b>ENSE Reb</b> 655 646 637 628 618 618 608 593 577 538 <b>ENSE Reb</b> 524 567 575 578 588 646 658 684	329 348 Avg/G 36.4 35.9 35.4 34.3 34.3 32.9 32.1 29.9 Avg/G 29.1 31.5 31.9 32.1 32.6 32.7 35.9 36.6 38.0	.374	## Team G TEAM Avg OPP  1. Butler 18 655 36.4 524 2. Providence 18 637 35.4 575 3. Xavier 18 618 34.3 567 4. Villanova 18 618 34.3 578     Georgetown 18 628 34.9 588 6. Creighton 18 608 33.8 587 7. Seton Hall 18 646 35.9 658 8. Marquette 18 577 32.1 684 9. DePaul 18 538 29.9 646 10. St. John's 18 593 32.9 711  TURNOVER MARGIN  ## Team G TEAM Avg OPP 1. Villanova 18 193 10.7 224 2. St. John's 18 187 10.4 213 3. Providence 18 210 11.7 221 4. Georgetown 18 222 12.3 227     Xavier 18 214 11.9 219 6. Marquette 18 235 13.1 231 7. DePaul 18 220 12.2 214 8. Butler 18 194 10.8 186 9. Seton Hall 18 212 11.8 187 10. Creighton 18 213 11.8 178  ASSIST/TURNOVER RATIO  ## Team G Asst Avg Turn 1. Villanova 18 287 15.9 193 2. Xavier 18 229 16.1 214 3. St. John's 18 228 12.7 187 4. Providence 18 241 13.4 210 5. Creighton 18 223 12.9 213 6. Marquette 18 233 12.9 213 6. Marquette 18 233 12.9 213 6. Marquette 18 233 12.9 213	29.1 +7.3 31.9 +3.4 31.5 +2.8 32.1 +2.2 32.7 +2.2 32.6 +1.2 36.6 -0.7 38.0 -5.9 35.9 -6.0 39.5 -6.6  Avg Margin 12.4 +1.72 11.8 +1.44 12.3 +0.61 12.6 +0.28 12.2 +0.28 12.8 -0.22 11.9 -0.33 10.3 -0.44 10.4 -1.39 9.9 -1.94  Avg Ratio 10.7 1.49 11.9 1.36 10.4 1.22 11.7 1.15 11.8 1.09 13.1 1.05
9. 10. <b>RI</b> ## 1. 2. 3. 4. 5. 7. 8. 9. 10. <b>RI</b> ## 1. 2. 3. 4. 5. 6. 7. 8. 9.	Georgetown Creighton  ZBOUNDING Team Butler Seton Hall Providence Georgetown Villanova Xavier Creighton St. John's Marquette DePaul  ZBOUNDING Team Butler Xavier Providence Villanova Creighton Georgetown DePaul Seton Hall Marquette	18 18 18 18 18 18 18 18 18 18 18 18 18 1	123 135 <b>ENSE Reb</b> 655 646 637 628 618 618 608 593 577 538 <b>ENSE Reb</b> 524 567 575 578 588 646 658 684	329 348 Avg/G 36.4 35.9 35.4 34.3 34.3 32.9 32.1 29.9 Avg/G 29.1 31.5 31.9 32.1 32.6 32.7 35.9 36.6 38.0	.374	## Team	29.1 +7.3 31.9 +3.4 31.5 +2.8 32.1 +2.2 32.7 +2.2 32.6 +1.2 36.6 -0.7 38.0 -5.9 35.9 -6.0 39.5 -6.6  Avg Margin 12.4 +1.72 11.8 +1.44 12.3 +0.61 12.6 +0.28 12.2 +0.28 12.8 -0.22 11.9 -0.33 10.3 -0.44 10.4 -1.39 9.9 -1.94  Avg Ratio 10.7 1.49 11.9 1.36 10.4 1.22 11.7 1.15 11.8 1.09 13.1 1.05 10.8 1.04
9. 10. <b>RI</b> ## 1. 2. 3. 4. 5. 7. 8. 9. 10. <b>RI</b> ## 1. 2. 3. 4. 5. 6. 7. 8. 9.	Georgetown Creighton  ZBOUNDING Team Butler Seton Hall Providence Georgetown Villanova Xavier Creighton St. John's Marquette DePaul  ZBOUNDING Team Butler Xavier Providence Villanova Creighton Georgetown DePaul Seton Hall Marquette	18 18 18 18 18 18 18 18 18 18 18 18 18 1	123 135 <b>ENSE Reb</b> 655 646 637 628 618 618 608 593 577 538 <b>ENSE Reb</b> 524 567 575 578 588 646 658 684	329 348 Avg/G 36.4 35.9 35.4 34.3 34.3 32.9 32.1 29.9 Avg/G 29.1 31.5 31.9 32.1 32.6 32.7 35.9 36.6 38.0	.374	## Team	29.1 +7.3 31.9 +3.4 31.5 +2.8 32.1 +2.2 32.7 +2.2 32.6 +1.2 36.6 -0.7 38.0 -5.9 35.9 -6.0 39.5 -6.6  Avg Margin 12.4 +1.72 11.8 +1.44 12.3 +0.61 12.6 +0.28 12.2 +0.28 12.2 +0.28 12.2 +0.28 12.3 -0.44 10.4 -1.39 9.9 -1.94  Avg Ratio 10.7 1.49 11.9 1.36 10.4 1.22 11.7 1.15 11.8 1.09 13.1 1.05 10.8 1.04 11.8 1.03
9. 10. <b>RI</b> ## 1. 2. 3. 4. 5. 7. 8. 9. 10. <b>RI</b> ## 1. 2. 3. 4. 5. 6. 7. 8. 9.	Georgetown Creighton  ZBOUNDING Team Butler Seton Hall Providence Georgetown Villanova Xavier Creighton St. John's Marquette DePaul  ZBOUNDING Team Butler Xavier Providence Villanova Creighton Georgetown DePaul Seton Hall Marquette	18 18 18 18 18 18 18 18 18 18 18 18 18 1	123 135 <b>ENSE Reb</b> 655 646 637 628 618 618 608 593 577 538 <b>ENSE Reb</b> 524 567 575 578 588 646 658 684	329 348 Avg/G 36.4 35.9 35.4 34.3 34.3 32.9 32.1 29.9 Avg/G 29.1 31.5 31.9 32.1 32.6 32.7 35.9 36.6 38.0	.374	## Team	29.1 +7.3 31.9 +3.4 31.5 +2.8 32.1 +2.2 32.7 +2.2 32.6 +1.2 36.6 -0.7 38.0 -5.9 35.9 -6.0 39.5 -6.6  Avg Margin 12.4 +1.72 11.8 +1.44 12.3 +0.61 12.6 +0.28 12.2 +0.28 12.8 -0.22 11.9 -0.33 10.3 -0.44 10.4 -1.39 9.9 -1.94  Avg Ratio 10.7 1.49 11.9 1.36 10.4 1.22 11.7 1.15 11.8 1.09 13.1 1.05 10.8 1.04

### **2014-15 Game Highs**



#### INDIVIDUAL PLAYER GAME HIGHS (ALL GAMES) **Points**

- 40 GIBBS, Sterling (Seton Hall) vs Illinois State (11/24/14)
- 38 HENTON, LaDontae (Providence) vs Notre Dame (11/23/14)
- 38 CARLINO, Matt (Marquette) vs Georgia Tech (11/27/14)

#### Field goals made

- 14 HENTON, LaDontae (Providence) vs Notre Dame (11/23/14)
- 12 HENRY, Myke (DePaul) vs Stanford (11-30-14)
- 12 HENTON, LaDontae (Providence) vs Creighton (12/31/14)
- 12 JONES, Roosevelt (Butler) at Georgetown (1/17/15)

#### Field goal attempts

- 26 HENTON, LaDontae (Providence) vs Dayton (3/20/15)
- 24 WHITEHEAD, Isaiah (Seton Hall) at St. John's (2/21/15)

#### Field goal percentage

- 1.000 (9-9) PEAK, L.J. (Georgetown) vs St. Francis Brooklyn (11/15/14)
- 1.000 (8-8) CARRINGTON, Khadeen (Seton Hall) vs Mount St. Mary's
- (12/2/14)
- 1.000 (8-8) FISCHER, Luke (Marquette) vs Alamaba A&M (12/19/14)

#### 3-Pt FG made

- 8 CARLINO, Matt (Marquette) vs Georgia Tech (11/27/14)
- 8 HILLIARD, Darrun (Villanova) at Butler (02/14/15)
- 8 CARLINO, Matt (Marquette) vs Seton Hall (3/11/15)
- 7 GIBBS, Sterling (Seton Hall) vs Illinois State (11/24/14)
- 7 SMITH-RIVERA, D. (Georgetown) at St. John's (2/28/15)
- 7 WILSON, Duane (Marquette) at Providence (3/1/15)

#### 3-Pt FG attempts

- 14 CARLINO, Matt (Marquette) vs Georgia Tech (11/27/14)
- 14 SMITH-RIVERA, D. (Georgetown) at St. John's (2/28/15)
- 14 CARLINO, Matt (Marguette) vs DePaul (3/7/15)
- 14 BARLOW, Alex (Butler) vs Xavier (3/12/15)
- 13 HILLIARD, Darrun (Villanova) at Butler (02/14/15)
- 13 HENTON, LaDontae (Providence) vs Dayton (3/20/15)

#### 3-Pt percentage

- 1.000 (5-5) DAVIS, Dee (Xavier) at Cincinnati (02/18/15)
- 1.000 (4-4) MOBLEY, Brandon (Seton Hall) vs Mercer (11/16/14)

#### Free throws made

- 14 CARLINO, Matt (Marquette) vs Georgia Tech (11/27/14)
- 14 CHATMAN, Austin (Creighton) vs South Dakota (12-09-14)
- 13 GIBBS, Sterling (Seton Hall) vs Illinois State (11/24/14)
- 13 GARRETT, Billy (DePaul) vs St. John's (01-18-15)

#### Free throw attempts

- 17 WILSON, Duane (Marquette) vs Arizona State (12/16/14)
- 16 HARRISON, D'Angelo (St. John's) vs Franklin Pierce (11/17/14)
- 16 CARLINO, Matt (Marquette) vs Georgia Tech (11/27/14)
- 16 CHATMAN, Austin (Creighton) vs South Dakota (12-09-14)
- 16 JORDAN, Rysheed (St. John's) at Providence (3/12/15)

#### Free throw percentage

- 1.000 (13-13) GIBBS, Sterling (Seton Hall) vs Illinois State (11/24/14)
- 1.000 (13-13) GARRETT, Billy (DePaul) vs St. John's (01-18-15)
- 1.000 (12-12) BENTIL, Ben (Providence) at Seton Hall (3/4/15)
- 1.000 (11-11) GARRETT, Billy (DePaul) vs Milwaukee (12-07-14)
- 1.000 (11-11) GARRETT, Billy (DePaul) vs Colorado (12-22-14)
- 1.000 (10-10) PINKSTON, JayVaughn (Villanova) at DePaul (01-31-15)
- 1.000 (10-10) DUNHAM, Kellen (Butler) at DePaul (02-28-15)

#### Rebounds

- 24 OCHEFU, Daniel (Villanova) at Seton Hall (1/3/15)
- 19 DELGADO, Angel (Seton Hall) vs DePaul (01-22-15)

#### **Assists**

- 15 DAVIS, Dee (Xavier) vs Providence (02/07/15)
- 14 DUNN, Kris (Providence) vs Navy (11/20/14)
- 14 WILSON, Derrick (Marquette) vs Seton Hall (3/11/15)

#### Steals

- 7 POINTER, Sir'Dominic (St. John's) vs Tulane (12/28/14)
- BARLOW, Alex (Butler) vs Providence (01/06/15)
- HARRISON, D'Angelo (St. John's) at Minnesota (11/26/14)
- 6 DUNN, Kris (Providence) at Georgetown (2/4/15)
- 6 DUNN, Kris (Providence) vs Seton Hall (2/14/15)

#### **Blocked shots**

- 8 OBEKPA, Chris (St. John's) vs LIU-Brooklyn (11/19/14)
- 8 POINTER, Sir'Dominic (St. John's) vs Creighton (02/07/15)
- 6 POINTER, Sir'Dominic (St. John's) vs LIU-Brooklyn (11/19/14)
- 6 OBEKPA, Chris (St. John's) vs Fairleigh Dickinson (12/10/14)
- 6 DESROSIERS, Carson (Providence) vs Stony Brook (12/13/14)
- 6 OBEKPA, Chris (St. John's) vs Long Beach State (12/22/14)
- 6 DESROSIERS, Carson (Providence) at Creighton (01-17-15)
- 6 POINTER, Sir'Dominic (St. John's) vs Marquette (1/21/15) 6 OBEKPA, Chris (St. John's) vs Providence (1/31/15)
- 6 POINTER, Sir'Dominic (St. John's) vs Xavier (2/23/15)

#### Turnovers

- 10 DUNN, Kris (Providence) at Kentucky (11/30/14)
- 9 JORDAN, Rysheed (St. John's) at Gonazaga (11/28/14)
- 9 WILSON, Derrick (Marquette) vs Villanova (3/12/15)

#### TEAM GAME HIGHS (ALL GAMES)

#### **Points**

- 105 Villanova vs St. John's (03/07/15)
- 104 Creighton vs Central Arkansas (11-14-14)

#### Margin

- Butler vs Maine (11/15/14) 42 (99-57)
- 42 (93-51)Butler vs Kennesaw State (12/08/14)
- 41 (80-39)Butler vs Loyola Maryland (11/22/14)
- (93-52)Villanova vs lafayette (03/19/15)

#### Field goals made

- 41 Butler vs Maine (11/15/14)
- 37 Villanova vs St. John's (03/07/15)

#### Field goal attempts

- 75 Xavier vs Murray State (11/24/14)
- 73 Providence vs Massachusetts (12/20/14)

#### Field goal percentage

- .719 (41-57) Butler vs Maine (11/15/14)
- .676 (23-34) Xavier vs Georgia State (03/21/15)

#### 3-Pt FG made

- 17 Villanova vs Marquette (3/12/15)
- 15 Villanova vs Xavier (01/14/15)

#### 3-Pt FG attempts

- 39 Creighton at North Texas (12/21/14)
- 34 Villanova vs Xavier (01/14/15)

#### 3-Pt percentage

- .667 (12-18) Seton Hall vs Illinois State (11/24/14) .600 (9-15) Villanova vs Temple (12/14/14)
- .600 (6-10) Butler vs Marquette (02/25/15)

## 2014-15 Game Highs

#### Free throws made

- 32 DePaul at Chicago State (12-04-14)
- 32 Villanova vs NJIT (12/23/14)
- 32 Butler vs Xavier (01/10/15)

#### Free throw attempts

- 44 Villanova vs NJIT (12/23/14)
- 42 Butler vs Xavier (01/10/15)

#### Free throw percentage

1.000 (20-20) Butler at Providence (3/7/15) .944 (17-18) Butler at Marquette (1/31/15)

#### Rebounds

- 57 Butler vs North Carolina (11/26/14)
- 56 Xavier vs Murray State (11/24/14)

#### **Assists**

- 29 Butler vs Maine (11/15/14)
- 26 Marquette vs Seton Hall (1/28/15)

#### **Steals**

- 17 Butler vs Kennesaw State (12/08/14)
- 16 St. John's at Minnesota (11/26/14)

#### **Blocked shots**

- 14 St. John's vs LIU-Brooklyn (11/19/14)
- 13 St. John's vs Marquette (1/21/15)

#### Turnovers

- 22 Seton Hall vs Illinois State (11/24/14)
- 22 DePaul at Chicago State (12-04-14)
- 22 DePaul vs St. John's (01-18-15)
- 22 Marquette vs Villanova (3/12/15)

#### Fouls

- 29 DePaul at Seton Hall (01-22-15)
- 28 Providence vs Villanova (2/11/14)

#### **INDIVIDUAL PLAYER GAME HIGHS**

(CONFERENCE GAMES ONLY)

#### **Points**

- 35 HENTON, LaDontae (Providence) vs Creighton (12/31/14)
- 33 HARRISON, D'Angelo (St. John's) vs DePaul (2/11/15)

#### Field goals made

- 12 HENTON, LaDontae (Providence) vs Creighton (12/31/14)
- 12 JONES, Roosevelt (Butler) at Georgetown (1/17/15)
- 11 CHRABASCZ, Andrew (Butler) at Marquette (1/31/15)
- 11 HENTON, LaDontae (Providence) vs Marquette (3/1/15)
- 11 STAINBROOK, Matt (Xavier) at Creighton (03-07-15)

#### Field goal attempts

- 24 WHITEHEAD, Isaiah (Seton Hall) at St. John's (2/21/15)
- 22 HENTON, LaDontae (Providence) at Marquette (1/3/15)
- 21 HENTON, LaDontae (Providence) vs Creighton (12/31/14)
- 21 HARRISON, D'Angelo (St. John's) vs Butler (1/3/15)
- 21 JORDAN, Rysheed (St. John's) at Butler (02/03/15)
- 21 HENTON, LaDontae (Providence) at Xavier (02/07/15)
- 21 SMITH-RIVERA, D. (Georgetown) at St. John's (2/28/15)

#### Field goal percentage

- 1.000 (7-7) STAINBROOK, Matt (Xavier) vs DePaul (01/24/15)
- 1.000 (7-7) OCHEFU, Daniel (Villanova) at Providence (2/11/14)
- 1.000 (6-6) FISCHER, Luke (Marquette) at Georgetown (1/6/15)
- 1.000 (6-6) ARTINO, Will (Creighton) at St. John's (02/07/15)
- 1.000 (6-6) REYNOLDS, Jalen (Xavier) vs Villanova (02/28/15)

#### 3-Pt FG made

- 8 HILLIARD, Darrun (Villanova) at Butler (02/14/15)
- 7 SMITH-RIVERA, D. (Georgetown) at St. John's (2/28/15)
- 7 WILSON, Duane (Marquette) at Providence (3/1/15)

#### 3-Pt FG attempts

- 14 SMITH-RIVERA, D. (Georgetown) at St. John's (2/28/15)
- 14 CARLINO, Matt (Marquette) vs DePaul (3/7/15)
- 13 HILLIARD, Darrun (Villanova) at Butler (02/14/15)

#### 3-Pt percentage

- 1.000 (3-3) JENKINS, Kris (Villanova) vs Georgetown (02/07/15)
- 1.000 (3-3) ABELL, Remy (Xavier) at St. John's (2/23/15)
- .857 (6-7) DUNHAM, Kellen (Butler) at St. John's (1/3/15)
- .857 (6-7) KREKLOW, Rick (Creighton) vs Marquette (02-14-15)
- .857 (6-7) GREENE IV, Phil (St. John's) vs Georgetown (2/28/15)

#### Free throws made

- 13 GARRETT, Billy (DePaul) vs St. John's (01-18-15)
- 12 POINTER, Sir'Dominic (St. John's) at Providence (1/14/15)
- 12 BENTIL, Ben (Providence) at Seton Hall (3/4/15)

#### Free throw attempts

- 14 DUNN, Kris (Providence) at Butler (01/06/15)
- 14 HENTON, LaDontae (Providence) vs Georgetown (1/10/15)
- 14 POINTER, Sir'Dominic (St. John's) at Providence (1/14/15)
- 14 JORDAN, Rysheed (St. John's) vs DePaul (2/11/15)
- 13 SMITH-RIVERA, D. (Georgetown) at DePaul (01-13-15)
- 13 GARRETT, Billy (DePaul) vs St. John's (01-18-15)
- 13 POINTER, Sir'Dominic (St. John's) vs Georgetown (2/28/15)
- 13 SMITH, Joshua (Georgetown) vs Seton Hall (3/7/15)

#### Free throw percentage

- 1.000 (13-13) GARRETT, Billy (DePaul) vs St. John's (01-18-15)
- 1.000 (12-12) BENTIL, Ben (Providence) at Seton Hall (3/4/15)
- 1.000 (10-10) PINKSTON, JayVaughn (Villanova) at DePaul (01-31-15)
- 1.000 (10-10) DUNHAM, Kellen (Butler) at DePaul (02-28-15)

#### Rebounds

- 24 OCHEFU, Daniel (Villanova) at Seton Hall (1/3/15)
- 19 DELGADO, Angel (Seton Hall) vs DePaul (01-22-15)

#### Assists

- 15 DAVIS, Dee (Xavier) vs Providence (02/07/15)
- 12 DUNN, Kris (Providence) vs Creighton (12/31/14)

#### Steals

- 7 BARLOW, Alex (Butler) vs Providence (01/06/15)
- 6 DUNN, Kris (Providence) at Georgetown (2/4/15)
- 6 DUNN, Kris (Providence) vs Seton Hall (2/14/15)

#### **Blocked shots**

- 8 POINTER, Sir'Dominic (St. John's) vs Creighton (02/07/15)
- 6 DESROSIERS, Carson (Providence) at Creighton (01-17-15)
- 6 POINTER, Sir'Dominic (St. John's) vs Marquette (1/21/15) 6 OBEKPA, Chris (St. John's) vs Providence (1/31/15)
- 6 POINTER, Sir'Dominic (St. John's) vs Xavier (2/23/15)

#### Turnovers

- 8 DUNN, Kris (Providence) at Marquette (1/3/15)
- 7 DUNN, Kris (Providence) at Butler (01/06/15)

## 2014-15 Opponent Game Lows



#### **TEAM GAME HIGHS**

(CONFERENCE GAMES ONLY)

**Points** 

105 Villanova vs St. John's (03/07/15) 95 Georgetown at Marquette (1/24/15)

Margin

37 (105-68) Villanova vs St. John's (03/07/15) 28 (89-61) Villanova vs Providence (02/24/15)

Field goals made

37 Villanova vs St. John's (03/07/15)

34 Villanova at St. John's (1/6/15)

Field goal attempts

70 Creighton at St. John's (02/07/15) 70 Seton Hall at St. John's (2/21/15)

67 Butler at Marguette (1/31/15)

Field goal percentage

.587 (27-46) Georgetown vs Creighton (1/3/15)

.574 (27-47) Butler vs DePaul (02/07/15)

.574 (31-54) Xavier vs DePaul (01/24/15)

3-Pt FG made

15 Villanova vs Xavier (01/14/15)

13 Villanova vs DePaul (01/10/15)

13 Marquette vs Georgetown (1/24/15)

13 DePaul at Xavier (01/24/15)

13 Creighton vs St. John's (01-28-15)

13 Seton Hall at Marquette (1/28/15)

13 Villanova vs Providence (02/24/15)

13 Villanova at Xavier (02/28/15)

3-Pt FG attempts

34 Villanova vs Xavier (01/14/15)

32 DePaul at Xavier (01/24/15)

32 Villanova vs St. John's (03/07/15)

3-Pt percentage

.600 (6-10) Butler vs Marquette (02/25/15)

.588 (10-17) St. John's at Providence (1/14/15)

Free throws made

32 Butler vs Xavier (01/10/15)

29 Providence at Seton Hall (3/4/15)

Free throw attempts

42 Butler vs Xavier (01/10/15)

37 Villanova at Providence (2/11/14)

37 Georgetown vs Seton Hall (3/7/15)

Free throw percentage

1.000 (20-20) Butler at Providence (3/7/15)

.944 (17-18) Butler at Marquette (1/31/15)

Rebounds

48 Seton Hall vs DePaul (01-22-15)

47 Villanova at Seton Hall (1/3/15)

47 Butler at Marquette (1/31/15)

47 Xavier at St. John's (2/23/15)

Assists

26 Marquette vs Seton Hall (1/28/15)

24 Villanova vs Xavier (01/14/15)

24 Xavier vs Providence (02/07/15)

Steals

14 Georgetown at Villanova (02/07/15)

13 St. John's at DePaul (01-18-15)

13 St. John's vs Xavier (2/23/15)

**Blocked shots** 

13 St. John's vs Marquette (1/21/15)

10 Georgetown at Xavier (12/31/14)

10 Providence at Marquette (1/3/15)

10 Providence at Butler (01/06/15)

10 St. John's vs Xavier (2/23/15)

10 Georgetown at Butler (03/03/15)

Turnovers

22 DePaul vs St. John's (01-18-15)

20 Villanova vs Georgetown (02/07/15)

20 Xavier at St. John's (2/23/15)

Fouls

29 DePaul at Seton Hall (01-22-15)

28 Providence vs Villanova (2/11/14)

**OPPONENT GAME LOWS** 

(ALL GAMES)

**Points** 

37 Butler vs UT-Martin (12/22/14)

39 Butler vs Loyola Maryland (11/22/14)

Field goals made

11 Georgetown at Creighton (01-31-15)

13 Villanova vs Md.-Eastern Shore (11/17/14)

Field goal attempts

38 Villanova vs Md.-Eastern Shore (11/17/14)

38 Georgetown vs Utah (3/21/15)

40 Providence vs Villanova (2/11/14)

40 Butler vs Marquette (02/25/15)

Field goal percentage

.208 (11-53) Georgetown at Creighton (01-31-15)

.283 (17-60) St. John's vs NJIT (11/14/14)

3-Pt FG made

O Georgetown vs Towson (12/07/14)

0 Seton Hall at USF (12/18/14)

3-Pt FG attempts

5 DePaul at George Washington (12/11/14)

3-Pt percentage

.000 (0-9) Seton Hall at USF (12/18/14)

.000 (0-12) Georgetown vs Towson (12/07/14)

.053 (1-19) Seton Hall vs Xavier (1/31/15)

Free throws made

O Creighton vs N.C. Central (11-23-14)

Free throw attempts

3 Creighton vs N.C. Central (11-23-14)

4 Marquette at Ohio State (11/18/14)

Free throw percentage

.000 (0-3) Creighton vs N.C. Central (11-23-14)

.214 (3-14) Creighton vs Eastern Illinois (11-25-14)

## 2014-15 Opponent Game Lows

#### Rebounds

- 12 Xavier vs Georgia State (03/21/15)
- 18 Xavier vs San Diego (11/27/14)
- 18 Villanova at DePaul (01-31-15)
- 18 Butler vs Marquette (02/25/15)

#### **Assists**

- 4 Villanova vs VCU (11/24/14)
- 4 Georgetown vs Towson (12/07/14)
- 4 Seton Hall vs DePaul (01-22-15)

#### Steals

- O Providence at Creighton (01-17-15)
- O Georgetown vs St. John's (2/17/15)
- 1 Villanova vs NJIT (12/23/14)
- 1 Marquette vs Morgan State (12/28/14)
- 1 Butler vs Providence (01/06/15)
- 1 Villanova at Penn (1/17/15)
- 1 Villanova at DePaul (01-31-15)
- 1 Villanova vs St. John's (03/07/15)

#### Blocked shots

0 Several

#### Turnovers

- 3 St. John's at Villanova (03/07/15)
- 5 Xavier at Villanova (01/14/15)
- 5 Providence at Creighton (01-17-15)
- 5 DePaul at Xavier (01/24/15)
- 5 Seton Hall at Butler (01/25/15)
- 5 Creighton at Villanova (01/25/15)
- 5 DePaul vs Creighton (3/11/15)

#### Fouls

- 9 DePaul at Marquette (3/7/15)
- 10 Creighton at Marquette (1/14/15)
- 10 Seton Hall at Villanova (02/16/15)

#### **OPPONENT GAME LOWS**

(CONFERENCE GAMES ONLY)

#### Points

- 40 Georgetown at Creighton (01-31-15)
- 44 Xavier at Marquette (2/10/15)

#### Field goals made

- 11 Georgetown at Creighton (01-31-15)
- 14 Georgetown vs Villanova (1/19/15)

#### Field goal attempts

- 40 Providence vs Villanova (2/11/14)
- 40 Butler vs Marquette (02/25/15)
- 41 Xavier vs Marquette (01/17/15)
- 41 Georgetown vs Villanova (1/19/15)

#### Field goal percentage

.208 (11-53) Georgetown at Creighton (01-31-15) .300 (18-60) Villanova vs Georgetown (02/07/15) .300 (18-60) DePaul at Seton Hall (01-22-15)

#### 3-Pt FG made

- 1 DePaul at Seton Hall (01-22-15)
- 1 Seton Hall vs Xavier (1/31/15)
- 1 Seton Hall vs Marquette (2/7/15)
- Villanova vs Georgetown (02/07/15)DePaul vs Providence (02-18-15)

- 3-Pt FG attempts
  - 7 Georgetown vs Butler (1/17/15)
  - 7 Creighton vs Butler (02-16-15)
  - 9 DePaul vs Providence (02-18-15)
  - 9 DePaul vs Butler (02-28-15)

#### 3-Pt percentage

- .053 (1-19) Seton Hall vs Xavier (1/31/15)
- .059 (1-17) Villanova vs Georgetown (02/07/15)

#### Free throws made

- 3 Creighton vs Butler (02-16-15)
- 3 Marquette vs DePaul (3/7/15)
- 4 Villanova vs Marquette (02/04/15)

#### Free throw attempts

- 6 Marguette vs DePaul (3/7/15)
- 7 Villanova vs Marquette (02/04/15)
- 7 Creighton vs Butler (02-16-15)

#### Free throw percentage

- .389 (7-18) St. John's at Marquette (3/4/15)
- .400 (6-15) Xavier at St. John's (2/23/15)

#### Rebounds

- 18 Villanova at DePaul (01-31-15)
- 18 Butler vs Marquette (02/25/15)

#### **Assists**

- 4 Seton Hall vs DePaul (01-22-15)
- 5 DePaul vs Seton Hall (02-03-15)
- 5 Butler vs St. John's (02/03/15)

#### Steals

- O Providence at Creighton (01-17-15)
- O Georgetown vs St. John's (2/17/15)
- 1 Butler vs Providence (01/06/15)
- 1 Villanova at DePaul (01-31-15)
- 1 Villanova vs St. John's (03/07/15)

#### **Blocked shots**

0 Several

#### Turnovers

- 3 St. John's at Villanova (03/07/15)
- 5 Xavier at Villanova (01/14/15)
- 5 Providence at Creighton (01-17-15)
- 5 DePaul at Xavier (01/24/15)
- 5 Seton Hall at Butler (01/25/15)
- 5 Creighton at Villanova (01/25/15)

#### Fouls

- 9 DePaul at Marquette (3/7/15)
- 10 Creighton at Marquette (1/14/15)
- 10 Seton Hall at Villanova (02/16/15)

## BIG EAST in the Polls



#### **ASSOCIATED PRESS POLL**

AS	GOCINIED	LVE32 LOFF	
FIN	AL (MARCH 16)		
##	School	Record	Pts
1.	Kentucky (65)	34-0	1,625
2.	Villanova	32-2	1,522
3.	Wisconsin	31-3	1,460
4.	Duke	29-4	1,406
5.	Arizona	31-3	1,405
6.	Virginia	29-3	1,333
7.	Gonzaga	32-2	1,229
8.	Notre Dame	29-5	1,178
9.	Iowa State	25-8	1,043
10.	Kansas	26-8	995
11.	Northern Iowa	30-3	979
12.	Maryland	27-6	935
13.	Oklahoma	22-10	740
14.	Wichita St	28-4	737
15.	North Carolina	24-11	703
16.	Baylor	24-9	680
17.	Louisville	24-8	614
18.	SMU	27-6	485
19.	Utah	24-8	455
20.	West Virginia	23-9	398
21.	Arkansas	26-8	373
	Georgetown	21-10	177
23.	Michigan St	23-11	159
24.	Butler	22-10	142
25.	Virginia Comm.	26-9	109

Others receiving votes: Oregon 91, Providence 62, Xavier 18, Davidson 16, Ohio State 12, Stephen F. Austin 12, Wyoming 6, Boise State 5, LSU 5, BYU 3, Valparaiso 3, Wofford 2, Harvard 2, Murray St 2, Dayton 1, Iowa 1, Purdue 1, Colorado St 1

#### **USA TODAY POLL**

FINAL (APRIL 7)						
##	School	Record	Pts			
1.	Duke (29)	35-4	773			
2.	Wisconsin	36-4	739			
3.	Kentucky (2)	38-1	720			
4.	Arizona	34-4	659			
5.		32-6	614			
6.	Gonzaga	35-3	608			
7.	Michigan St	27-12	572			
8.	Virginia	30-4	525			
9.		33-3	500			
10.	Louisville	27-9	474			
11.	Wichita St	30-5	452			
12.	North Carolina	26-12	403			
	Oklahoma	24-11	360			
14.	Northern Iowa	31-4	350			
	Utah	26-9	342			
	Maryland	28-7	331			
	Kansas	27-9	330			
	West Virginia	25-10	286			
	Iowa State	25-9	243			
	Arkansas	27-9	143			
21.	,	24-10	112			
	Xavier	23-14	106			
	Butler	23-11	89			
	NC State	22-14	88			
25.	Oregon	26-10	56			

Others receiving votes: SMU 55, Georgetown 45, UCLA 39, Virginia Commonwealth 13, San Diego St 12, Ohio State 10, Dayton 8, Iowa 7, Providence 3, Purdue 2, Cincinnati 2, LSU 2, UAB 1, Murray St 1

#### **WEEK-BY-WEEK IN THE NATIONAL POLLS**

Week	BU	CU	DPU	GU	MU	PC	STJ	SHU	٧U	ΧU
Preseason	-/-	-/-	-/-	rv/rv	-/-	-/rv	-/-	-/-	12/12	-/-
Nov. 17	-/-	-/-	-/-	rv/rv	-/-	-/-	-/-	-/-	12/12	-/-
Nov. 24	-/-	23/-rv	-/-	rv/rv	-/-	rv/25	-/-	-/-	12/11	rv/-
Dec. 1	23/rv	rv/rv	-/-	rv/rv	-/-	rv/rv	rv/rv	rv/-	10/9	-/-
Dec. 8	15/19	rv/rv	-/-	rv/rv	-/-	-/rv	24/rv	rv/rv	7/7	-/-
Dec. 15	23/25	-/-	-/-	rv/rv	-/-	-/-	20/23	rv/rv	7/7	-/-
Dec. 22	rv/rv	-/-	-/-	rv/rv	-/-	-/-	17/19	rv/rv	7/7	-/-
Dec. 29	-/-	-/-	-/-	25/rv	-/-	-/-	15/17	-/rv	6/5	-/-
Jan. 5	rv/rv	-/-	-/-	rv/rv	-/-	-/-	24/24	19/19	8/8	-/-
Jan. 12	rv/	-/-	-/-	rv/rv	-/-	rv/rv	rv/rv	21/21	5/5	-/-
Jan. 19	rv/rv	-/-	-/-	rv/rv	-/-	rv/rv	rv/rv	24/24	4/4	-/-
Jan. 26	25/rv	-/-	-/-	21/22	-/-	rv/rv	-/-	rv/-	7/7	-/-
Feb. 2	22/22	-/-	-/-	24/24	-/-	rv/rv	-/-	rv/rv	7/7	rv/-
Feb. 9	18/18	-/-	-/-	rv/rv	-/-	rv/rv	-/-	-/-	6/6	rv/-
Feb. 16	19/19	-/-	-/-	rv/rv	-/-	rv/rv	-/-	-/-	6/6	-/-
Feb. 23	23/23	-/-	-/-	rv/rv	-/-	25/rv	-/-	-/-	6/6	-/-
March 2	21/21	-/-	-/-	rv/rv	-/-	24/23	rv/rv	-/-	4/4	-/-
March 9	22/22	-/-	-/-	23/23	-/-	rv/rv	rv/-	-/-	4/3	-/-
March 16	24/23	-/-	-/-	22/24	-/-	rv/rv	-/-	-/-	2/2	rv/rv
March 23	/23	/-	/-	/rv	/-	/rv	/-	/-	/9	/22

## 2014-15 BIG EAST PRESEASON POLL

##	School	Record
1.	Villanova (8)	81
2.	Georgetown (1)	67
3.	St. John's	65
4.	Xavier	52
5.	Providence	49
6.	Seton Hall	43
7.	Butler	28
	Marquette	28
9.	Creighton	25
10.	DePaul	12
(Firs	st-place votes in pare	ntheses)

### BIG EAST VS. THE CONFERENCES

A2' IUF COM	LTVTUC
Conference	<b>Rec</b> ord
America East	6-0
American	4-1
ACC	7-4
Atlantic Sun	2-0
Atlantic 10	7-2
Big Sky	3-0
Big South	2-0
Big Ten	7-5
Big 12	2-2
Big West	2-1
CAA	2-0
Conference USA	2-2
Horizon	2-0
lvy 2-1	
MAAC	2-0
Mid-American	1-1
MEAC	3-0
Missouri Valley	4-2
Mountain West	1-1
Northeast	5-0
Ohio Valley	4-0
Pac-12	2-4
Patriot	4-1
SEC 5-5	
Southern	3-0
Southland	3-0
SWAC	1-0
Summit	2-1
Sun Belt	1-0
West Coast	2-3
WAC	3-0
Independents	3-0
Non-Division I	1-0



## THE RECORD BOOK



### Single-Game, Single-Season Records



#### **POINTS**

#### Individual

Game: 52, Marshon Brooks (PC) vs. Notre Dame, 2-23-11 41, Marco Lokar (SHU) vs. Pittsburgh, 2-20-90 Freshman Game:

498, Doug McDermott (CU), 2013-14 Season: Freshman Season: 357, Allen Iverson (GU), 1994-95

#### Team

1st Half: 62, Providence at St. John's, 2-29-04 67, Pittsburgh vs. Providence, 2-10-90 2nd Half: 117, Pittsburgh vs. Providence, 2-10-90 Game: 1,489, Connecticut, 1994-95 Season:

Fewest 1st Half: 11, Providence at Connecticut, 2-5-02 Fewest 2nd Half: 13, Pittsburgh vs. Georgetown, 2-18-87 Fewest Game: 36, Boston College vs. Georgetown, 1-27-88

Fewest Combined: 85 (45-40), Boston College vs. Providence, 2-26-00 Most Combined: 227 (116-111), Georgetown vs. Notre Dame, 2-9-02

#### **SCORING AVERAGE**

#### Individual

Season: 27.8, Troy Bell (BC), 2002-03 Freshman Season: 21.4, Carmelo Anthony (SU), 2002-03

Team

Season: 83.6, Providence, 1989-90 54.6, USF, 2012-13 Lowest Season:

#### **SCORING MARGIN**

#### Team

+48 (107-59), Syracuse def. DePaul, 3-5-11 Game:

+13.9, Georgetown, 1984-85 Season:

#### **DEFENSIVE AVERAGE**

Team

56.9, USF, 2011-12 Season: 57.8, Georgetown, 2006-07

#### REBOUNDS

#### Individual

Game: 26, Michael Smith (PC) vs. Syracuse, 1-25-94 Freshman Game: 20. Danva Abrams (BC) vs. Providence. 1-22-94

Season: 231, Luke Harangody (ND), 2008-09 Freshman Season: 161, Carmelo Anthony (SU), 2002-03

Team

64, St. John's at Seton Hall, 2-26-97 Game:

62, Georgetown vs. Seton Hall, 1-8-00 60, Connecticut at Seton Hall, 2-11-06 60, Syracuse at Georgetown, 3-1-03 59, Connecticut vs. Notre Dame, 2-21-04 59, Seton Hall vs. Rutgers, 2-7-96

59, Boston College vs. West Virginia, 2-3-96 59, Pittsburgh vs. West Virginia, 1-6-96 59, Villanova vs. St. John's, 2-18-86

Season: 810, Georgetown, 1996-97

#### **REBOUND AVERAGE**

#### Individual

Season: 14.0, Jerome Lane (Pitt), 1986-87 Freshman Season: 10.7, Angel Delgado (SHU), 2014-15

Team

Season: 45.0, Georgetown, 1996-97

#### **REBOUND MARGIN**

#### Team

Game: +31 (55-24), Providence vs. Connecticut, 1-31-13 +31 (64-33), St. John's at Seton Hall, 2-26-97 +30 (51-21), Boston College at Seton Hall, 1-4-97 +29 (51-22), Connecticut vs. Seton Hall 1-13-98 +29 (58-29), St. John's vs. Villanova, 1-25-98 +28 (60-32), Connecticut at Seton Hall, 2-11-06 +28 (39-11), Georgetown at Seton Hall, 1-19-07 +26 (53-27), Villanova at Providence, 1-20-00 +25 (49-24), Louisville vs. USF, 1-12-13 +25 (59-34), Georgetown vs. Rutgers, 2-26-97 +25 (47-22), Georgetown vs. Syracuse, 1-28-02 +25 (43-18), Pittsburgh vs. Syracuse, 1-22-02

+25 (48-23), Pittsburgh vs. Georgetown, 1-3-09 +10.4 (39.6-29.2), Pittsburgh, 2008-09 Season:

#### **ASSISTS**

#### Individual

Game: 22, Sherman Douglas (SU) vs. Providence, 1-28-89 18, Dwayne Washington (SU) vs. St. John's, 2-27-84 Freshman Game:

150, Mark Jackson (SJU), 1985-86 Season: Freshman Season: 135, Omar Cook (SJU), 2000-01

Team

37, Syracuse vs. Providence, 1-22-86 Game:

Season: 340, Syracuse, 1995-96

#### **ASSIST AVERAGE**

#### Individual

9.4, Mark Jackson (SJU), 1985-86 Season: Freshman Season: 8.4, Omar Cook (SJU), 2000-01

Team

20.3, Syracuse, 1985-86 Season:

#### **STEALS** Individual

Game: 11, John Linehan (PC) vs. Rutgers, 1-22-02

9, John Linehan (PC) vs. Pittsburgh, 1-10-98 Freshman Game: 9, Kevin Braswell (GU) at Notre Dame, 2-10-99

Season: 77, John Linehan (PC), 2001-02 Freshman Season: 64, Allen Iverson (GU), 1994-95

Team

24, Georgetown at Notre Dame, 2-10-99 Game:

21, Villanova vs. Miami, 1-25-95

21, Georgetown vs. Seton Hall, 2-26-83

Season: 201, Georgetown, 1995-96

#### **STEAL AVERAGE**

#### Individual

3.7, Allen Iverson (GU), 1995-96 Season:

3.7, Nadav Henefeld (UConn), 1989-90

Freshman Season: 3.7, Nadav Henefeld (UConn), 1989-90

Team

12.4, Connecticut, 1989-90 Season:

#### **BLOCKED SHOTS**

#### Individual

Game. 12, Dikembe Mutombo (GU) vs. St. John's, 1-23-89 Freshman Game: 12. Dikembe Mutombo (GU) vs. St. John's, 1-23-89

93, Alonzo Mourning (GU), 1991-92 Season: Freshman Season: 71, Alonzo Mourning (GU), 1988-89

Team

19, Connecticut vs. Notre Dame, 2-21-06 Game:

18, Cincinnati at Marguette, 1-7-06

Season: 165, Connecticut, 2007-08

159, Connecticut, 2005-06

### Single-Game, Single-Season Records

#### **TURNOVERS**

Individual

Game: 12, Vonteego Cummings, Pitt vs. PC, 1-10-98 Season: 91, Vonteego Cummings (Pitt), 1997-98

Team

Game: 35, Pittsburgh vs. Georgetown, 1-3-95 Fewest, Game: 1, Louisville vs. Georgetown, 2-7-07

Season: 362, Pittsburgh, 1994-95

#### FIELD GOALS MADE

Individual

Game: 20 (of 28), Marshon Brooks (PC) vs. Notre Dame, 2-23-11

18 (of 25), Steve Rich (UM) vs. St. John's, 2-20-96
17 (of 25), Doug McDermott (CU) vs. Providence, 3-8-14
16 (of 28), Luke Harangody (ND) vs. Louisville, 2-28-08
16 (of 27), Darius Rice (UM) vs. Connecticut, 1-20-03
16 (of 26), Marcus Hatten (SJU) vs. Rutgers, 3-6-03
16 (of 23), Kerry Kittles (VU) vs. Boston College, 2-28-95
16 (of 31), Eric Murdock (PC) vs. Pittsburgh, 1-23-91
16 (of 23), Isaac Hawkins, (Pitt) vs. Syracuse, 2-26-98

16 (of 23), Mark Bryant (SHU) vs. Villanova, 2-27-88 16 (of 23), Mark Bryant (SHU) vs. Villanova, 2-27-88 16 (of 25), Ryan Gomes (PC) vs. West Virginia, 2-9-05

Freshman Game: 14 (of 20), Ryan Gomes (PC) vs. Miami, 1-19-02

Season: 180, Doug McDermott (CU), 2013-14 Freshman Season: 124 (of 320), Allen Iverson (GU), 1994-95

Team

Game: 47 (of 82), Georgetown vs. Seton Hall, 2-6-82 Season: 542 (of 1,149), Connecticut, 1994-95

#### FIELD GOALS ATTEMPTED

Individual

Game: 33 (14 made), Jeremy Hazell vs. West Virginia, 2-11-10 Freshman Game: 29 (12 made), Carmelo Anthony (SU) vs. Georgetown, 3-1-03

Season: 396 (142 made), Victor Page (GU), 1996-97 Freshman Season: 320 (124 made), Allen Iverson (GU), 1994-95

**Team** Game:

96 (40 made), Georgetown vs. Notre Dame, 2-9-02

Season: 1,209 (534 made) West Virginia, 1997-98

#### **FIELD GOAL PERCENTAGE**

Individual: (minimum 10 attempts)

Game: 1.000 (11-11), Hakim Warrick (SU) vs. Miami, 2-14-04

 $1.000\ (11\text{-}11),\ Rob\ Hodgson\ (RU)$  vs. West Virginia,  $1\text{-}31\text{-}99\ 1.000\ (11\text{-}11),\ Brian\ Shorter\ (Pitt)$  vs. Providence, 2-10-90

1.000 (10-10), Sherman Douglas (SU) vs. Villanova, 2-16-87

 $1.000\ (10\mbox{-}10),\ Patrick\ Ewing\ (GU)\ vs.$  Boston College,  $2\mbox{-}25\mbox{-}84$ 

1.000 (10-10), Wesley Matthews (MU) at Rutgers, 1-7-09

Freshman Game (minimum 8 attempts):

1.000 (8-8), Derrick Coleman (SU) vs. Boston College, 1-13-87

1.000 (8-8), Dwayne McClain (VU) vs. St. John's, 1-11-82

Season: .683 (86-126), David Padgett (UofL), 2007-08

.676 (92-136), Arinze Onuaku (SU), 2009-10 .676 (140-207), Michael Bradley (VU), 2000-01 .661 (37-56), Roosevelt Bouie (SU), 1979-80

Freshman Season: .613 (73-119), Samardo Samuels (UofL), 2008-09

Team

Game: .714 (45-63), Syracuse vs. DePaul, 3-5-11

.714 (25-35), Boston College vs. Georgetown, 2-17-82

Season: .547 (181-331), Connecticut, 1979-80

.540 (504-934), Syracuse, 1983-84

### THREE-POINT FIELD GOALS MADE Individual

Game: 10 (of 17), Donta Wade (PC), at Notre Dame, 2-23-00 Freshman Game: 9 (of 12), Shaheen Holloway (SHU) vs. Boston College,

1-4-97

Season: 70 (of 148), Steve Novak (MU), 2005-06 Freshman Season: 59 (of 143), Steve Edwards (UM), 1992-93

Team

Game: 21 (of 35), Creighton vs. Villanova, 1-20-14

20 (of 32), Notre Dame vs. Villanova, 2-28-11 20 (of 38), West Virginia vs. Marquette, 1-14-06 17 (of 34), Notre Dame at Louisville, 2-4-06 17 (of 37), Notre Dame at St. John's, 3-6-04

Season: 173 (of 424), Creighton, 2013-14

### THREE-POINT FIELD GOALS ATTEMPTED Individual

Game: 20, Elijah Ingram (SJU), at Syracuse, 2-18-03 Freshman Game: 20, Elijah Ingram (SJU), at Syracuse, 2-18-03 Season: 167, Jeremy Hazell (SHU), 2009-10

Freshman Season: 143, Shaheen Holloway (SHU), 1996-97 143, Steve Edwards (UM), 1992-93

Team

Game: 41, St. John's at Syracuse, 2-18-03 41, West Virginia at Providence 2-20-07

Season: 474, West Virginia, 2005-06

### THREE-POINT FIELD GOAL PERCENTAGE Individual

Game (minimum 5 attempts):

1.000 (7-7), Kellen Dunham (BU) vs. Seton Hall, 3-8-14 1.000 (7-7), Jerel McNeal (MU) vs. Cincinnati, 1-4-09 1.000 (7-7), Da'Sean Butler (WVU) at St. John's, 2-6-10 1.000 (6-6), Omar Cook (SJU) vs. Virginia Tech, 1-3-01 1.000 (6-6), Rob Hodgson (RU) vs. West Virginia, 1-3199 1.000 (6-6), Sean Miller (Pitt) vs. Seton Hall, 2-12-91

1.000 (6-6), David Cubillan (MU) vs. Georgetown, 1-6-10 1.000 (6-6), Maurice Acker (MU) vs. Providence, 1-17-10

Freshman Game (minimum 3 attempts):

1.000 (6-6), Omar Cook (SJU) vs. Virginia Tech, 1-3-01 1.000 (5-5), Dominique Jones (USF) vs. Rutgers, 1-2-08 1.000 (5-5), Quincy Douby (RU) vs. St. John's, 1-24-04 1.000 (4-4), Jaren Sina (SHU) at DePaul, 2-25-14 1.000 (4-4), Eric Myles (GU) vs. Seton Hall, 1-10-95 1.000 (3-3), Tommy Hamilton IV (DeP) at Butler, 1-9-14 1.000 (3-3), Kyle McAlarney (ND) vs. Providence, 1-1406 1.000 (3-3), Jamel Thomas (PC) vs. Connecticut, 1-13-96

1.000 (3-3), John Leahy (SHU) vs. Pittsburgh, 1-2-92 1.000 (3-3), Lonnie Harrell (GU) vs. Connecticut, 2-12-92 1.000 (3-3), Greg Woodard (VU) vs. St. John's, 1-7-89

1.000 (3-3), Walter Lundy (BC) vs. Providence, 12-21-89 Season: .524 (33-63), Garrick Thomas (Pitt), 1995-96

Freshman Season: .430 (43-100), Scottie Reynolds (VU), 2006-07

Team

Season:

Game (minimum 6 attempts):

.857 (6-7), Connecticut at Villanova, 2-2-00 Providence vs. Seton Hall, 1-15-90

Georgetown vs. Pittsburgh, 1-10-87 .833 (5-6), Connecticut at Rutgers, 2-28-00

Pittsburgh vs. Providence, 2-10-90 Syracuse vs. Boston College, 1-18-88

Seton Hall vs. Pittsburgh, 1-14-87 .470 (87-185), Boston College, 1987-88

### Single-Game, Single-Season Records



#### **FREE THROWS MADE**

#### Individual

Game: 21 (of 25), Marcus Hatten (SJU) vs. Connecticut, 2-9-02

20 (of 20), Donyell Marshall (UConn) vs. St. John's, 1-15-94

19 (of 22), Deonta Vaughn (UC) vs. Notre Dame, 18 (of 22), Allen Griffin (SU) at St. John's, 3-4-01

18 (of 26), Alonzo Mourning (GU) vs. Boston College, 2-2-92

18 (of 20), Eric Murdock (PC) vs. Villanova, 3-2-91

18 (of 21), Charles Smith (Pitt) vs. Boston College, 1-21-85

Freshman Game:  $\,$  18 (of 21), Charles Smith (Pitt) vs. Boston College, 1-21-85

Season: 156, Alonzo Mourning (GU), 1991-92 Freshman Season: 96 (of 109), Troy Bell (BC), 1999-00

Team

Game: 43 (of 49), Villanova vs. Providence, 1-6-90

Season: 416 (of 560), Seton Hall, 1991-92

#### FREE THROWS ATTEMPTED

#### Individual

Game: 26 (18 made), Alonzo Mourning (GU) vs. Boston College, 2-2-92

Freshman Game: 22 (13 made), Felipe Lopez (SJU) vs. Georgetown, 3-5-95

Season: 204, Alonzo Mourning (GU), 1991-92

Freshman Season: 117 (82 made), Carmelo Anthony (SU), 2002-03

Team

Game: 59 (40 made), Providence vs. West Virginia, 1-5-99

Season: 560 (416 made), Seton Hall, 1991-92

#### **FREE THROW PERCENTAGE**

#### Individual

Game (minimum 15 attempts):

1.000 (20-20), Donyell Marshall (UConn) vs. St. John's, 1-15-94

1.000 (17-17), Troy Bell (BC) vs. Miami, 1-13-01

1.000 (17-17), Eric Murdock (PC) vs. Seton Hall, 1-2-91

1.000 (16-16), John Bagley (BC) vs. Villanova, 1-26-81

Freshman Game (minimum 10 attempts):

1.000 (12-12), Tim Thomas (VU) at St. John's, 12-7-96

1.000 (12-12), Ben Bentil (PC) at Seton Hall, 3-4-15

1.000 (11-11), Troy Bell (BC) at West Virginia, 2-19-00

1.000 (11-11), Eugene Harvey (SHU) vs. Pittsburgh 2-19-07

1.000 (10-10), Chris Thomas (ND) vs. Miami, 2-23-02

1.000 (10-10), John Linehan, (PC) vs. Pittsburgh, 1-10-98

1.000 (10-10), Steve Edwards (UM) vs. Villanova, 3-6-93

1.000 (10-10), Malik Sealy (SJU) vs. Villanova, 1-7-89

Season: .964 (53-55), Gerry McNamara (SU), 2002-03

Freshman Season: .964 (53-55), Gerry McNamara (SU), 2002-03

#### Team

Game: 1.000 (28-28), Providence vs. Villanova, 3-2-87

1.000 (20-20), Butler at Providence, 3-7-15

1.000 (19-19), Notre Dame vs. Villanova, 1-8-05

1.000 (18-18), Cincinnati vs. Louisville, 2-6-06

1.000 (16-16), Pittsburgh vs. Syracuse, 2-1-98

Season: .818 (275-336), Miami, 2001-02

#### **PERSONAL FOULS**

#### Team

Game: 41. West Virginia at Providence. 1-5-99

38, Villanova at Georgetown, 2-6-10

38, Villanova vs. Pittsburgh, 1-2-91

38, Seton Hall vs. Boston College, 2-3-90

38, Pittsburgh vs. Villanova, 2-7-86

Season: 475 (19 disq.), Pittsburgh, 1995-96

#### $\textbf{LOPSIDED BIG EAST GAMES} \ (\text{home team capitalized})$

Mar	gin	,
	(107-59)	SYRACUSE def. DePaul, 3-5-11
+45	(99-54)	LOUISVILLE def. DePaul, 2-15-09
	(96-51)	CONNECTICUT def. Cincinnati, 3-9-08
+42	(99-57)	CONNECTICUT def. Seton Hall, 2-11-06
	(85-44)	GEORGETOWN def. Providence, 1-16-85
+40	(96-56)	PROVIDENCE def. Virginia Tech, 2-20-01
T40	(30-30)	GEORGETOWN def. Seton Hall, 2-6-82
. 20	(100 60)	
+39	(108-69)	DE PAUL def. Syracuse, 3-2-06
+39		SYRACUSE def. Boston College, 1-21-99
+38	(93-55)	PITTSBURGH def. DePaul, 1-26-13
	(84-46)	VILLANOVA def. West Virginia, 1-5-05
	(89-51)	SYRACUSE def. West Virginia, 2-26-03
	(106-68)	GEORGETOWN def. Villanova, 3-2-96
+37	(105-68)	VILLANOVA def. St. John's 3-7-15
	(87-50)	LOUISVILLE def. Rutgers, 2-2-08
	(91-54)	Connecticut def. BOSTON COLLEGE, 3-8-03
	(77-40)	Georgetown def. MIAMI, 1-29-94
	(86-49)	CONNECTICUT def. Boston College, 2-11-89
+36	(96-60)	Connecticut def. VIRGINIA TECH, 2-28-04
	(82-46)	PITTSBURGH def. West Virginia, 2-12-03
	(105-69)	
		SYRACUSE def. Boston College, 2-20-90
0.5	(82-46)	BOSTON COLLEGE def. Villanova, 2-15-92
+35	(95-60)	CONNECTICUT def. Virginia Tech, 1-10-02
	(80-45)	Connecticut def. WEST VIRGINIA, 1-9-99
+34	(86-52)	WEST VIRGINIA def. Rutgers, 1-6-10
	(84-50)	MARQUETTE def. Cincinnati, 1-4-09
	(104-70)	ST. JOHN'S def. Providence, 2-15-99
	(90-56)	PITTSBURGH def. Providence, 1-25-88
+33	(79-46)	BUTLER def. DePaul, 3-6-14
	(90-57)	NOTRE DAME vs. Louisville, 2-12-09
	(94-61)	CONNECTICUT vs. Providence, 1-31-09
	(94-61)	
		VILLANOVA def. Rutgers, 1-29-05
	(93-60)	SYRACUSE def. Seton Hall, 1-28-97
	(88-55)	VILLANOVA def. Pittsburgh, 2-3-96
	(90-57)	ST. JOHN'S def. Connecticut, 2-1-92
	(90-57)	SYRACUSE def. Villanova, 2-1-89
	(97-64)	ST. JOHN'S def. Connecticut, 2-2-85
	(97-64)	ST. JOHN'S def. Seton Hall, 1-12-80
+32	(74-42)	Georgetown def. ST. JOHN'S, 1-30-08
	(86-54)	PITTSBURGH def. Seton Hall, 3-5-03
	(81-49)	Rutgers def. Seton Hall, 1-7-98
	(94-62)	SYRACUSE def. Seton Hall, 2-14-85
+31	(90-59)	PROVIDENCE vs. Louisville, 1-10-02
	(80-49)	CONNECTICUT vs. Rutgers, 1-3-09
	(89-58)	PROVIDENCE def. Virginia Tech, 2-1-03
	(96-65)	BOSTON COLLEGE def. West Virginia, 3-3-01
	(97-66)	SETON HALL def. West Virginia, 2-5-00
	(101-70)	CONNECTICUT def. Notre Dame, 1-12-99
	(83-52)	GEORGETOWN def. Rutgers, 12-4-96
	(93-62)	ST. JOHN'S def. Connecticut, 1-2-90
	(93-62)	GEORGETOWN def. Pittsburgh, 3-1-86
	(110-79)	GEORGETOWN def. Providence, 1-4-86
	(87-56)	St. John's def. PITTSBURGH, 1-14-85
	(78-47)	CONNECTICUT def. Seton Hall, 1-29-83
+30	(91-61)	VILLANOVA def. Providence, 1-5-14
	(94-64)	SETON HALL vs. St. John's, 2-14-12
	(75-45)	GEORGETOWN vs. USF, 2-4-12
	(93-63)	WEST VIRGINIA def. Providence, 1-13-11
	(94-64)	MARQUETTE def. DePaul, 1-18-11
	(80-50)	PITTSBURGH def. DePaul, 1-22-11
	(93-63)	MARQUETTE def. Providence, 1-17-10
	(70-40)	SYRACUSE vs. Rutgers, 3-3-09
	(78-48)	MARQUETTE def. Rutgers, 2-23-08
	(92-62)	SYRACUSE def. Rutgers, 2-22-97
	(92-62)	Villanova def. MIAMI, 1-25-95
	(82-52)	PITTSBURGH def. Miami, 1-29-92
	(83-53)	GEORGETOWN def. Villanova, 2-24-90
	(110-80)	PITTSBURGH def. Boston College, 1-31-90
	(83-53)	Georgetown def. BOSTON COLLEGE, 1-2-90
	(90-60)	SYRACUSE def. Boston College, 2-18-88
	(72-42)	Georgetown def. ST. JOHN'S, 1-6-82
	/	333.6333311 331. 331. 331. 11. 33. 11.

## **Top Performances**

BES	ST PERFORMANCES (BIG EAST Regul	ar-Season Conference Play)	Reb	ounds	
Poir		<i>,</i> ,	26	Michael Smith (PC) vs. Syracuse	1-25-94
52	Marshon Brooks (PC) vs. Notre Dame	2-23-11	24	Daniel Ochefu (VU) at Seton Hall	1-3-15
48	Eric Murdock (PC) vs. Pittsburgh	1-23-91	23	DeJuan Blair (Pitt) at Connecticut	2-16-09
46	Dominique Jones (USF) at Providence	1-23-10		Dan Schayes (SU) vs. Georgetown Kentrell Gransberry (USF) at DePaul	2-9-81 3-3-07
45	Doug McDermott (CU) vs. Providence	3-8-14	22	DeJuan Blair (Pitt) vs. Notre Dame	1-31-09
44	Marcus Hatten (STJ) vs. Rutgers	3-6-03	- 22	Emeka Okafor (UConn) vs. Notre Dame	2-21-04
43	Kerry Kittles (VU) vs. Boston College Marshon Brooks (PC) vs. Georgetown	2-28-95 2-5-11		Michael Smith (PC) vs. Connecticut	1-22-92
43	Da'Sean Butler (WVU) vs. Villanova	2-13-09		Ed Pinckney (VU) vs. Georgetown	1-31-83
	Darius Rice (UM) vs. Connecticut	1-20-03	21	Erron Maxey (PC) vs. Boston College	2-26-00
	Steve Rich (UM) vs. St. John's	2-20-96		Derrick Coleman (SU) vs. Providence	1-20-90
	Dana Barros (BC) vs. Pittsburgh	1-7-89		Jerome Lane (Pitt) vs. Connecticut	2-21-87
42	Donyell Marshall (UConn) vs. St. John's	1-15-94	20	Herb Pope (SHU) vs. Syracuse	1-8-11
41	Jeremy Hazell (SHU) vs. West Virginia	12-26-09		Jamine Peterson (PC) vs. Rutgers Hasheem Thabeet (UConn) vs. Seton Hall	1-9-10 2-14-09
	Steve Novak (MU) vs. Connecticut	1-3-06		Cedric McGowan (CIN) vs. DePaul	2-14-09 1-4-06
	Quincy Douby (RU) vs. Syracuse	2-1-06		Aaron Gray (Pitt) vs. Marquette	1-28-06
	Terry Dehere (SHU) vs. St. John's	2-17-93		Mike Sweetney (GU) vs. Notre Dame	2-9-02
40	Marco Lokar (SHU) vs. Pittsburgh Scottie Reynolds (VU) at Seton Hall	2-20-90 1-6-09		Troy Murphy (ND) vs. Seton Hall	1-8-01
40	Luke Harangody (ND) at Louisville	2-28-08		Gerald Jordan (Pitt) vs. West Virginia	1-6-96
	Scottie Reynolds (VU) at Connecticut	2-28-07		Danya Abrams (BC) vs. Providence	1-22-94
	Jason Maile (Pitt) vs. Villanova	2-12-97		Michael Smith (PC) vs. Seton Hall	1-5-94
	Allen Iverson (GU) vs. Seton Hall	1-6-96		Chris McNeal (Pitt) vs. Boston College	3-3-92
	Eric Murdock (PC) vs. Seton Hall	1-2-91		Bobby Martin (Pitt) vs. Georgetown	2-7-90
	Greg Harvey (STJ) vs. Seton Hall	2-14-90		Harold Pressley (VU) vs. St. John's	2-18-86
39	Doug McDermott (CU) vs. St. John's	1-28-14			
	Doug McDermott (CU) vs. Villanova	2-16-14	Ass		1 00 00
	Maalik Wayns (VU) vs. Cincinnati	1-14-12	22	Sherman Douglas (SU) vs. Providence	1-28-89
	Troy Bell (BC) vs. Providence Richard Hamilton (UConn) at Boston College	2-13-02 1-6-99	18 16	Dwayne Washington (SU) vs. St. John's Levance Fields (Pitt) at DePaul	2-27-84 2-17-09
	Ray Allen (UConn) vs. Rutgers	2-28-96	10	Marcus Williams (UConn) vs. Notre Dame	1-30-05
	Allen Iverson (GU) vs. St. John's	1-27-96		Kevin Braswell (GU) vs. Rutgers	3-2-02
		1-6-90, 2-13-90		Carlton Screen (PC) vs. Syracuse	1-20-90
38	Jeremy Hazell (SHU) vs. Syracuse	12-26-09		Mark Jackson (STJ) vs. Providence	2-3-86
	Mike Śweetney (GU) vs. Notre Dame	2-1-03	15	Dee Davis (XU) vs. Providence	2-7-15
	Troy Bell (BC) vs. Villanova	3-4-03		Tory Jackson (ND) vs. Syracuse	1-18-10
	Donta Wade (PC) vs. Notre Dame	2-23-00		Carl Krauser (Pitt) vs. West Virginia	2-5-05
	Jamel Thomas (PC) at Villanova	2-20-99	1.4	Omar Cook (STJ) vs. Connecticut	1-6-01
	Richard Hamilton (UConn) at Boston Coll.	1-11-98	14	Vincent Council (PC) vs. Rutgers Vincent Council (PC) vs. Louisville	2-1-12 1-10-12
	Alonzo Mourning (GU) vs. Boston Coll. Mark Bryant (SHU) vs. Villanova	2-2-92 2-27-88		Brandin Knight (Pitt) vs. West Virginia	3-2-02
	Jaren Jackson (GU) vs. Seton Hall	3-5-88		Jason Hart (SU) vs. Villanova	2-23-00
	Dan Callandrillo (SHU) vs. St. John's	1-25-82		Shaheen Holloway (SHU) vs. West Virginia	2-5-00
37	Dominique Jones (USF) vs. Pittsburgh	1-31-10		Shaheen Holloway (SHU) at Syracuse	2-7-98
	Luke Harangody (ND) vs. Cincinnati	2-4-10		Kevin Ollie (UConn) vs. Boston College	2-21-95
	Darris Nichols (SU) vs. St. John's	2-11-07		David Cain (STJ) vs Seton Hall	3-6-93
	Chris Quinn (ND) vs. Pittsburgh	1-4-06		David Cain (STJ) vs. Connecticut	1-30-93
	Ryan Gomes (PC) vs. Connecticut	2-15-05		Michael Gardner (UM) vs. Pittsburgh	1-23-93
	Gerald Riley (GU) vs. Miami	2-7-04		Darelle Porter (Pitt) vs. Syracuse Greg Harvey (STJ) vs. Providence	1-23-90 3-5-88
	Troy Murphy (ND) vs. Rutgers Pat Garrity (ND) at Seton Hall	1-16-01 1-17-98		Stewart Granger (VU) vs. Boston College	12-4-81
	Allen Iverson (GU) vs. Villanova	3-2-96		Stewart dranger (VO) VS. Boston Conege	12-4-01
	Kerry Kittles (VU) vs. Connecticut	2-18-95	Stea	ıls	
	Chris Smith (UConn) vs. St. John's	1-7-92	11	John Linehan (PC) vs. Rutgers	1-22-02
	Terry Dehere (SHU) vs. Providence	1-2-91	10	Marcus Hatten (STJ) vs. Syracuse	2-18-03
	Clyde Vaughan (Pitt) vs. Boston College	1-4-84		Allen Iverson (GU) vs. Miami	1-13-96
36	D'Angelo Harrison (SJU) vs. Villanova	1-2-13	9	Jerome Dyson (UConn) vs. St. John's	1-8-08
	Sean Kilpatrick (CIN) vs. Marquette	1-19-13		DeShaun Williams (SU) vs. Boston College	3-3-02
	A.J. Price (UConn) at Marquette	2-25-09		John Linehan (PC) vs. Boston College	2-2-02
	Quincy Douby (RU) vs. St. John's Jared Dudley (BC) vs. Villanova	3-5-06 1-19-05		James Thues (SU) vs. Rutgers	1-2-02
	Hakim Warrick (SU) vs. Providence	2-26-05	•	John Linehan (PC) vs. Georgetown	2-27-99
	Matt Carroll (ND) vs. Georgetown	2-1-03		Kevin Braswell (GU) at Notre Dame	2-10-99
	Troy Bell (BC) at Villanova	1-9-02		John Linehan (PC) vs. Pittsburgh	1-10-98
	Lawrence Moten (SU) vs. Villanova	2-14-95		Gary Massey (VU) vs. Providence	2-20-88
	Terry Dehere (SHU) vs. St. John's	3-6-93		y (1.2, 1.2, 1.3, 1.3, 1.3, 1.3)	
	Billy Owens (SU) vs. Boston College	2-2-91			
	Billy Owens (SU) vs. Georgetown	1-27-90			
	Andre McCloud (SHU) vs. Boston College	2-12-85			
	Dan Callandrillo (SHU) vs. Boston College	2-27-82			
			•		


## **Top Performances**



11	John Linehan (PC) vs. Rutgers	1-22-02
10	Marcus Hatten (STJ) vs. Syracuse	2-18-03
	Allen Iverson (GU) vs. Miami	1-13-96
9	Jerome Dyson (UConn) vs. St. John's	1-8-08
	DeShaun Williams (SU) vs. Boston College	3-3-02
	John Linehan (PC) vs. Boston College	2-2-02
	James Thues (SU) vs. Rutgers	1-2-02
	John Linehan (PC) vs. Georgetown	2-27-99
	Kevin Braswell (GU) at Notre Dame	2-10-99
	John Linehan (PC) vs. Pittsburgh	1-10-98
	Gary Massey (VU) vs. Providence	2-20-88


#### **Blocked Shots**

DIUL	ren anora	
12	Dikembe Mutombo (GU) vs. St. John's	1-23-89
11	Samuel Dalembert (SHU) vs. St. John's	1-18-00
10	Fab Melo (SU) vs. Seton Hall	2-28-11
	Hasheem Thabeet (UConn) at Seton Hall	1-31-09
	Hasheem Thabeet (UConn) at Notre Dame	1-5-08
	Eric Hicks (CIN) vs. Marquette	1-7-06
	Harold Pressley (VU) vs. Providence	1-11-86
9	Hamady Ndiaye (RU) vs. St. John's	2-2-10
	Hasheem Thabeet (UConn) at Seton Hall	2-14-09
	Hilton Armstrong (UConn) vs. Louisville	3-4-06
	Herbert Hill (PC) vs. Villanova	1-11-05
	Josh Boone (UConn) vs. St. John's	2-5-05
	Emeka Okafor (UConn) vs. St. John's	2-2-03
	Marcus Douthit (PC) vs. Connecticut	3-5-03
	Emeka Okafor (UConn) vs. Boston College	2-16-02
	Emeka Okafor (UConn) vs. Rutgers	1-30-02
	Etan Thomas (SU) vs. Pittsburgh	2-16-00
	Samuel Dalembert (SHU) vs. Georgetown	1-8-00
	Etan Thomas (SU) vs. Connecticut	1-24-98
	Cliff Robinson (UConn) vs. Georgetown	2-6-88
	Alonzo Mourning (GU) vs. Boston College	1-14-89
	Tom Greis (VU) vs. Georgetown	2-1-88



### GAMES PLAYED VS ALL OPPONENTS

Poin	AF2	
52	Marshon Brooks (PC) vs. Notre Dame	2-23-11
45	Doug McDermott (CU) vs. Providence	3-8-14
48	Eric Murdock (PC) vs. Pittsburgh	1-23-91
46	Dominique Jones (USF) at Providence	1-23-10
45	Eric Murdock (PC) vs. Arizona	12-23-90
Rebo	ounds	
26	Michael Smith (PC) vs. Syracuse	1-25-94
24	Daniel Ochefu (VU) at Seton Hall	1-3-15
23	DeJuan Blair (Pitt) at Connecticut	2-16-09
	Dan Schayes (SU) vs. Georgetown	2-9-81
	Derrick Coleman (SU) vs. Villanova	3-10-90
	Kentrell Gransberry (USF) at DePaul	3-3-07
Assi	sts	
22	Sherman Douglas (SU) vs. Providence	1-28-89
18	Dwayne Washington (SU) vs. St. John's	2-27-84
Stea		
11	John Linehan (PC) vs. Rutgers	1-22-02
	Drew Schifino (WVU) vs. Arkansas-Monticello	12-1-01
	Chris Thomas (ND) vs. New Hampshire	11-16-01
10	Marcus Hatten (STJ) vs. Syracuse	2-18-03
	Todd Burgan (SU) vs. Colgate	11-30-97
	Allen Iverson (GU) vs. Miami	1-13-96
	God Shammgod (PC) vs. Brown	12-21-96
	ked Shots	
12	Dikembe Mutombo (GU) vs. St. John's	1-23-89
11	Chris Obekpa (SJU) vs. vs. Fordham	12-8-12
	Jordan Cornette (ND) vs. Belmont	11-17-02
10	Samuel Dalembert (SHU) vs. St. John's	1-18-00
10	Fab Melo (SU) vs. Seton Hall	2-28-11
	Hamady Ndiaye (RU) vs. Saint Peter's	12-22-09
	Hasheem Thabeet (UConn) vs. Providence	1-31-09
	Eric Hicks (CIN) vs. Marquette	1-7-06
	Emeka Okafor (UConn) vs. Army	12-6-03
	Eddie Griffin (SHU) vs. Norfolk State	12-4-00
	Karim Shabazz (PC) vs. Rhode Island	12-2-00
	Karim Shabazz (PC) vs. Long Island	12-27-99
	Donyell Marshall (UConn) vs. Hartford	1-17-94
	Harold Pressley (VU) vs. Providence	1-11-86
	Hasheem Thabeet (UConn) vs. Notre Dame	1-5-08



Hasheem Thabeet (UConn) vs. Texas Southern

Hugh Mattis (USF) at Winston-Salem State

12-3-06

12-7-06

POINTS							REBOUNDS						
NAME	SCHOOL	CAREER	YRS.	GP	AVG.	POINTS	NAME	SCHOOL	CAREER	YRS.	GP	AVG.	POINTS
Lawrence Moten	Syracuse	1991-95	4	72	19.5	1405	Derrick Coleman	Syracuse	1986-90	4	64	11.0	701
Troy Bell	Boston College	1999-03	4	62	22.4	1388	Luke Harangody	Notre Dame	2006-10	4	65	10.2	662
Luke Harangody	Notre Dame	2006-10	4	65	20.5	1329	Michael Smith	Providence	1991-94	3	54	11.7	630
Terry Dehere	Seton Hall	1989-93	4	68	19.4	1320	Danya Abrams	Boston College	1993-97	4	71	8.6	609
Jeremy Hazell Chris Mullin	Seton Hall St. John's	2007-11 1981-85	4 4	68 62	19.4 20.8	1316 1290	Geoff McDermott Patrick Ewing	Providence Georgetown	2005-09 1981-85	4 4	68 62	8.8 9.6	598 597
Kerry Kittles	Villanova	1992-96	4	69	18.7	1288	John Wallace	Syracuse	1992-96	4	72	8.1	582
Dana Barros	Boston College	1985-89	4	64	19.6	1257	Zendon Hamilton	St. John's	1994-98	4	72	8.1	580
Felipe Lopez	St. John's	1994-98	4	72	17.0	1222	Jeff Adrien	Connecticut	2005-09	4	67	8.7	580
Scottie Reynolds	Villanova	2006-10	4	70	17.4	1221	Bill Curley	Boston College	1990-94	4	70	8.0	561
D'Angelo Harrison	St. John's	2011-15	4	69	17.1	1178	Kevin Jones	West Virginia	2008-12	4	72	7.8	560
Bill Curley	Boston College	1990-94 2001-05	4 4	70 64	16.8 18.3	1177	Tim James	Miami	1995-99	4 4	72 64	7.5 8.3	545 534
Ryan Gomes John Wallace	Providence Syracuse	1992-96	4	72	16.3	1173 1170	Ryan Gomes Rony Seikaly	Providence Syracuse	2001-05 1984-88	4	64	6.3 8.3	534
Malik Sealy	St. John's	1988-92	4	64	18.2	1165	Othella Harrington	Georgetown	1992-96	4	72	7.3	529
Zendon Hamilton	St. John's	1994-98	4	72	16.0	1152	Ed Pinckney	Villanova	1981-85	4	61	8.7	528
Danya Abrams	Boston College	1993-97	4	71	16.2	1148	Charles Smith	Pittsburgh	1984-88	4	64	7.8	502
Eric Murdock	Providence	1987-91	4	63	18.2	1145	Herb Pope	Seton Hall	2009-12	3	53	9.4	500
Chris Smith	Connecticut	1988-92	4	64	17.8	1140	Otis Thorpe	Providence	1980-84	4	58	8.6	500
Jamel Thomas	Providence	1995-99 1982-86	4 4	72	15.7	1135	Harold Pressley	Villanova	1982-86	4	64	7.7	495
Andre McCloud Pat Garrity	Seton Hall Notre Dame	1902-00	3	64 54	17.4 20.5	1113 1107	Adrian Griffin Jake Voskuhl	Seton Hall Connecticut	1992-96 1996-00	4 4	72 67	6.8 7.3	493 490
Chris Thomas	Notre Dame	2001-05	4	64	17.2	1099	Jason Lawson	Villanova	1993-97	4	71	6.8	489
LaDonte Henton	Provvidence	2011-15	4	72	15.2	1092	Alonzo Mourning	Georgetown	1988-92	4	62	7.9	489
Dominique Jones	USF	2007-10	3	54	20.1	1087	Yancy Gates	Cincinnati	2008-12	4	70	6.9	486
Brandon Young	DePaul	2010-14	4	72	14.8	1068	Mouphtaou Yarou	Villanova	2009-13	4	70	6.9	486
Tim James	Miami	1995-99	4	72	14.7	1062	Emeka Okafor	Connecticut	2001-04	3	48	10.0	482
Darius Rice	Miami	2000-04	4	61	17.4	1060	Hakim Warrick	Syracuse	2001-05	4	63	7.6	481
Bryce Cotton Charles Smith	Providence	2010-14 1984-88	4 4	71 64	14.7 16.4	1047 1047	Kadeen Batts	Providence	2010-14	4 4	72 62	6.7 7.7	479 477
Deonta Vaughn	Pittsburgh Cincinnati	2006-10	4	70	15.0	1047	Mark Bryant Etan Thomas	Seton Hall Syracuse	1984-88 1996-00	4	64	7.7 7.4	477 474
Richard Hamilton	Connecticut	1996-99	3	53	19.7	1046	Ricardo Greer	Pittsburgh	1997-01	4	67	7.0	471
Jerel McNeal	Marquette	2005-09	4	66	15.7	1038	Kevin Freeman	Connecticut	1996-00	4	69	6.8	469
Derrick Coleman	Syracuse	1986-90	4	64	16.1	1033	Jerome Lane	Pittsburgh	1985-88	3	48	9.7	467
Da'Sean Butler	West Virginia	2006-10	4	70	14.6	1024							
Allan Ray	Villanova	2002-06	4	63	16.1	1013	REBOUND A'	VERAGE SCHOOL	CAREER	YRS.	GP	REB	AVG.
Gerry McNamara Mark Bryant	Syracuse Seton Hall	2002-06 1984-88	4 4	64 62	15.8 16.2	1010 1005	Michael Smith	Providence	1991-94	1 <b>KS.</b>	<b>GP</b> 54	630	11.66
Ray Allen	Connecticut	1993-96	3	54	18.5	1003	Kentrell Gransberry	USF	2006-08	2	34	374	11.00
•			_	-			Derrick Coleman	Syracuse	1986-90	4	64	701	10.95
SCORING AV	/ERAGE						DeJuan Blair	Pittsburgh	2007-09	2	36	394	10.94
							•	-					
NAME	SCHOOL	CAREER	YRS.	GP	AVG.	POINTS	Angel Delgado	Seton Hall	2014-	1	18	192	10.70
Marcus Hatten	St. John's	2001-03	2	32	736	23.0	Angel Delgado Luke Harangody	Seton Hall Notre Dame	2014- 2006-10	1 4	18 65	662	10.18
Marcus Hatten Allen Iverson	St. John's Georgetown	2001-03 1994-96	2 2	32 36	736 814	23.0 22.6	Angel Delgado Luke Harangody Ryan Humphrey	Seton Hall Notre Dame Notre Dame	2014- 2006-10 2000-02	1 4 2	18 65 32	662 313	10.18 10.10
Marcus Hatten Allen Iverson Troy Bell	St. John's Georgetown Boston College	2001-03 1994-96 1999-03	2 2 4	32 36 62	736 814 1388	23.0 22.6 22.4	Angel Delgado Luke Harangody Ryan Humphrey Emeka Okafor	Seton Hall Notre Dame	2014- 2006-10	1 4	18 65	662	10.18
Marcus Hatten Allen Iverson	St. John's Georgetown	2001-03 1994-96	2 2	32 36	736 814	23.0 22.6	Angel Delgado Luke Harangody Ryan Humphrey	Seton Hall Notre Dame Notre Dame Connecticut	2014- 2006-10 2000-02 2001-04	1 4 2 3 3 3	18 65 32 48	662 313 482	10.18 10.10 10.00
Marcus Hatten Allen Iverson Troy Bell Dan Callandrillo	St. John's Georgetown Boston College Seton Hall Notre Dame Boston College	2001-03 1994-96 1999-03 1979-82	2 2 4 3 3	32 36 62 34 47 34	736 814 1388 737 999 714	23.0 22.6 22.4 21.7	Angel Delgado Luke Harangody Ryan Humphrey Emeka Okafor Troy Murphy Jerome Lane Walter Berry	Seton Hall Notre Dame Notre Dame Connecticut Notre Dame Pittsburgh St. John's	2014- 2006-10 2000-02 2001-04 1998-01 1985-88 1984-86	1 4 2 3 3 3 2	18 65 32 48 47 48 32	662 313 482 465 467 310	10.18 10.10 10.00 9.89 9.73 9.69
Marcus Hatten Allen Iverson Troy Bell Dan Callandrillo Troy Murphy John Bagley Chris Mullin	St. John's Georgetown Boston College Seton Hall Notre Dame Boston College St. John's	2001-03 1994-96 1999-03 1979-82 1998-01 1979-82 1981-85	2 2 4 3 3 3 4	32 36 62 34 47 34 62	736 814 1388 737 999 714 1290	23.0 22.6 22.4 21.7 21.3 21.0 20.8	Angel Delgado Luke Harangody Ryan Humphrey Emeka Okafor Troy Murphy Jerome Lane Walter Berry Patrick Ewing	Seton Hall Notre Dame Notre Dame Connecticut Notre Dame Pittsburgh St. John's Georgetown	2014- 2006-10 2000-02 2001-04 1998-01 1985-88 1984-86 1981-85	1 4 2 3 3 3 2 4	18 65 32 48 47 48 32 62	662 313 482 465 467 310 597	10.18 10.10 10.00 9.89 9.73 9.69 9.63
Marcus Hatten Allen Iverson Troy Bell Dan Callandrillo Troy Murphy John Bagley Chris Mullin Pat Garrity	St. John's Georgetown Boston College Seton Hall Notre Dame Boston College St. John's Notre Dame	2001-03 1994-96 1999-03 1979-82 1998-01 1979-82 1981-85 1995-98	2 4 3 3 4 3	32 36 62 34 47 34 62 54	736 814 1388 737 999 714 1290 1107	23.0 22.6 22.4 21.7 21.3 21.0 20.8 20.5	Angel Delgado Luke Harangody Ryan Humphrey Emeka Okafor Troy Murphy Jerome Lane Walter Berry Patrick Ewing Mike Sweetney	Seton Hall Notre Dame Notre Dame Connecticut Notre Dame Pittsburgh St. John's Georgetown Georgetown	2014- 2006-10 2000-02 2001-04 1998-01 1985-88 1984-86 1981-85 2000-03	1 4 2 3 3 3 2 4 3	18 65 32 48 47 48 32 62 48	662 313 482 465 467 310 597 461	10.18 10.10 10.00 9.89 9.73 9.69 9.63 9.60
Marcus Hatten Allen Iverson Troy Bell Dan Callandrillo Troy Murphy John Bagley Chris Mullin Pat Garrity Luke Harangody	St. John's Georgetown Boston College Seton Hall Notre Dame Boston College St. John's Notre Dame Notre Dame	2001-03 1994-96 1999-03 1979-82 1998-01 1979-82 1981-85 1995-98 2006-10	2 4 3 3 4 3 4	32 36 62 34 47 34 62 54	736 814 1388 737 999 714 1290 1107 1329	23.0 22.6 22.4 21.7 21.3 21.0 20.8 20.5 20.5	Angel Delgado Luke Harangody Ryan Humphrey Emeka Okafor Troy Murphy Jerome Lane Walter Berry Patrick Ewing Mike Sweetney Herb Pope	Seton Hall Notre Dame Notre Dame Connecticut Notre Dame Pittsburgh St. John's Georgetown Georgetown Seton Hall	2014- 2006-10 2000-02 2001-04 1998-01 1985-88 1984-86 1981-85 2000-03 2009-12	1 4 2 3 3 3 2 4 3 3	18 65 32 48 47 48 32 62 48 53	662 313 482 465 467 310 597 461 500	10.18 10.10 10.00 9.89 9.73 9.69 9.63 9.60 9.43
Marcus Hatten Allen Iverson Troy Bell Dan Callandrillo Troy Murphy John Bagley Chris Mullin Pat Garrity Luke Harangody Dominique Jones	St. John's Georgetown Boston College Seton Hall Notre Dame Boston College St. John's Notre Dame Notre Dame USF	2001-03 1994-96 1999-03 1979-82 1998-01 1979-82 1981-85 1995-98 2006-10 2007-10	2 4 3 3 4 3 4 3	32 36 62 34 47 34 62 54 65 54	736 814 1388 737 999 714 1290 1107 1329 1087	23.0 22.6 22.4 21.7 21.3 21.0 20.8 20.5 20.5 20.1	Angel Delgado Luke Harangody Ryan Humphrey Emeka Okafor Troy Murphy Jerome Lane Walter Berry Patrick Ewing Mike Sweetney Herb Pope Jerome Williams	Seton Hall Notre Dame Notre Dame Connecticut Notre Dame Pittsburgh St. John's Georgetown Georgetown Seton Hall Georgetown	2014- 2006-10 2000-02 2001-04 1998-01 1985-88 1984-86 1981-85 2000-03 2009-12 1994-96	1 4 2 3 3 3 2 4 3 3 2	18 65 32 48 47 48 32 62 48 53 36	662 313 482 465 467 310 597 461 500 337	10.18 10.10 10.00 9.89 9.73 9.69 9.63 9.60 9.43 9.36
Marcus Hatten Allen Iverson Troy Bell Dan Callandrillo Troy Murphy John Bagley Chris Mullin Pat Garrity Luke Harangody	St. John's Georgetown Boston College Seton Hall Notre Dame Boston College St. John's Notre Dame Notre Dame	2001-03 1994-96 1999-03 1979-82 1998-01 1979-82 1981-85 1995-98 2006-10	2 4 3 3 4 3 4	32 36 62 34 47 34 62 54	736 814 1388 737 999 714 1290 1107 1329	23.0 22.6 22.4 21.7 21.3 21.0 20.8 20.5 20.5	Angel Delgado Luke Harangody Ryan Humphrey Emeka Okafor Troy Murphy Jerome Lane Walter Berry Patrick Ewing Mike Sweetney Herb Pope	Seton Hall Notre Dame Notre Dame Connecticut Notre Dame Pittsburgh St. John's Georgetown Georgetown Seton Hall	2014- 2006-10 2000-02 2001-04 1998-01 1985-88 1984-86 1981-85 2000-03 2009-12	1 4 2 3 3 3 2 4 3 3	18 65 32 48 47 48 32 62 48 53	662 313 482 465 467 310 597 461 500	10.18 10.10 10.00 9.89 9.73 9.69 9.63 9.60 9.43
Marcus Hatten Allen Iverson Troy Bell Dan Callandrillo Troy Murphy John Bagley Chris Mullin Pat Garrity Luke Harangody Dominique Jones Walter Berry	St. John's Georgetown Boston College Seton Hall Notre Dame Boston College St. John's Notre Dame Notre Dame USF St. John's	2001-03 1994-96 1999-03 1979-82 1998-01 1979-82 1981-85 1995-98 2006-10 2007-10 1984-86	2 4 3 3 4 3 4 3 2	32 36 62 34 47 34 62 54 65 54 32	736 814 1388 737 999 714 1290 1107 1329 1087 633	23.0 22.6 22.4 21.7 21.3 21.0 20.8 20.5 20.5 20.1 19.8	Angel Delgado Luke Harangody Ryan Humphrey Emeka Okafor Troy Murphy Jerome Lane Walter Berry Patrick Ewing Mike Sweetney Herb Pope Jerome Williams Mac Koshwal	Seton Hall Notre Dame Notre Dame Connecticut Notre Dame Pittsburgh St. John's Georgetown Georgetown Seton Hall Georgetown DePaul	2014- 2006-10 2000-02 2001-04 1998-01 1985-88 1984-86 1981-85 2000-03 2009-12 1994-96 2007-10 2005-09 2005-09	1 4 2 3 3 3 3 2 4 3 3 2 3 3 3 3 3 3 3	18 65 32 48 47 48 32 62 48 53 36 50	662 313 482 465 467 310 597 461 500 337 442 598 580	10.18 10.10 10.00 9.89 9.73 9.69 9.63 9.60 9.43 9.36 8.84 8.79 8.66
Marcus Hatten Allen Iverson Troy Bell Dan Callandrillo Troy Murphy John Bagley Chris Mullin Pat Garrity Luke Harangody Dominique Jones Walter Berry Richard Hamilton Mike Sweetney Dana Barros	St. John's Georgetown Boston College Seton Hall Notre Dame Boston College St. John's Notre Dame Notre Dame USF St. John's Connecticut Georgetown Boston College	2001-03 1994-96 1999-03 1979-82 1998-01 1979-82 1981-85 1995-98 2006-10 2007-10 1984-86 1996-99 2000-03 1985-89	2 2 4 3 3 4 3 4 3 2 3 4	32 36 62 34 47 34 62 54 65 54 32 53 48 64	736 814 1388 737 999 714 1290 1107 1329 1087 633 1046 942 1257	23.0 22.6 22.4 21.7 21.3 21.0 20.8 20.5 20.5 20.1 19.8 19.7 19.6	Angel Delgado Luke Harangody Ryan Humphrey Emeka Okafor Troy Murphy Jerome Lane Walter Berry Patrick Ewing Mike Sweetney Herb Pope Jerome Williams Mac Koshwal Geoff McDermott Jeff Adrien Ed Pinckney	Seton Hall Notre Dame Notre Dame Connecticut Notre Dame Pittsburgh St. John's Georgetown Georgetown Seton Hall Georgetown DePaul Providence Connecticut Villanova	2014- 2006-10 2000-02 2001-04 1998-01 1985-88 1984-86 1981-85 2000-03 2009-12 1994-96 2007-10 2005-09 1981-85	1 4 2 3 3 3 2 4 3 3 2 4 4 4 4 4 4	18 65 32 48 47 48 32 62 48 53 36 50 68 67 61	662 313 482 465 467 310 597 461 500 337 442 598 580 528	10.18 10.10 10.00 9.89 9.73 9.69 9.63 9.60 9.43 9.36 8.84 8.79 8.66 8.65
Marcus Hatten Allen Iverson Troy Bell Dan Callandrillo Troy Murphy John Bagley Chris Mullin Pat Garrity Luke Harangody Dominique Jones Walter Berry Richard Hamilton Mike Sweetney Dana Barros Lawrence Moten	St. John's Georgetown Boston College Seton Hall Notre Dame Boston College St. John's Notre Dame Notre Dame USF St. John's Connecticut Georgetown Boston College Syracuse	2001-03 1994-96 1999-03 1979-82 1998-01 1979-82 1981-85 1995-98 2006-10 2007-10 1984-86 1996-99 2000-03 1985-89 1991-95	2 2 4 3 3 4 3 4 3 2 3 3 4 4 4 4 4 4 4 4	32 36 62 34 47 34 62 54 65 54 32 53 48 64 72	736 814 1388 737 999 714 1290 1107 1329 1087 633 1046 942 1257 1405	23.0 22.6 22.4 21.7 21.3 21.0 20.8 20.5 20.5 20.1 19.8 19.7 19.6 19.6	Angel Delgado Luke Harangody Ryan Humphrey Emeka Okafor Troy Murphy Jerome Lane Walter Berry Patrick Ewing Mike Sweetney Herb Pope Jerome Williams Mac Koshwal Geoff McDermott Jeff Adrien Ed Pinckney Dikembe Mutombo	Seton Hall Notre Dame Notre Dame Connecticut Notre Dame Pittsburgh St. John's Georgetown Georgetown Seton Hall Georgetown DePaul Providence Connecticut Villanova Georgetown	2014- 2006-10 2000-02 2001-04 1998-01 1985-88 1984-86 1981-85 2000-03 2009-12 1994-96 2007-10 2005-09 1981-85 1988-91	1 4 2 3 3 3 2 4 3 3 2 4 4 4 4 4 4 4 4 3	18 65 32 48 47 48 32 62 48 53 36 50 68 67 61 48	662 313 482 465 467 310 597 461 500 337 442 598 580 528 415	10.18 10.10 10.00 9.89 9.73 9.69 9.63 9.60 9.43 9.36 8.84 8.79 8.66 8.65
Marcus Hatten Allen Iverson Troy Bell Dan Callandrillo Troy Murphy John Bagley Chris Mullin Pat Garrity Luke Harangody Dominique Jones Walter Berry Richard Hamilton Mike Sweetney Dana Barros Lawrence Moten Clyde Vaughan	St. John's Georgetown Boston College Seton Hall Notre Dame Boston College St. John's Notre Dame USF St. John's Connecticut Georgetown Boston College Syracuse Pittsburgh	2001-03 1994-96 1999-03 1979-82 1998-01 1979-82 1981-85 1995-98 2006-10 2007-10 1984-86 1996-99 2000-03 1985-89 1991-95 1982-84	2 2 4 3 3 4 3 4 3 2 3 3 4 4 2 2	32 36 62 34 47 34 62 54 65 54 32 53 48 64 72 32	736 814 1388 737 999 714 1290 1107 1329 1087 633 1046 942 1257 1405 623	23.0 22.6 22.4 21.7 21.3 21.0 20.8 20.5 20.5 20.1 19.8 19.7 19.6 19.5 19.5	Angel Delgado Luke Harangody Ryan Humphrey Emeka Okafor Troy Murphy Jerome Lane Walter Berry Patrick Ewing Mike Sweetney Herb Pope Jerome Williams Mac Koshwal Geoff McDermott Jeff Adrien Ed Pinckney Dikembe Mutombo Otis Thorpe	Seton Hall Notre Dame Notre Dame Connecticut Notre Dame Pittsburgh St. John's Georgetown Georgetown Seton Hall Georgetown DePaul Providence Connecticut Villanova Georgetown Providence	2014- 2006-10 2000-02 2001-04 1998-01 1985-88 1984-86 1981-85 2000-03 2009-12 1994-96 2007-10 2005-09 2005-09 1981-85 1988-91 1980-84	1 4 2 3 3 3 2 4 3 3 2 4 4 4 4 4 4 4 4	18 65 32 48 47 48 32 62 48 53 36 50 68 67 61 48 58	662 313 482 465 467 310 597 461 500 337 442 598 580 528 415 500	10.18 10.10 10.00 9.89 9.73 9.69 9.63 9.60 9.43 9.36 8.84 8.79 8.66 8.65 8.65
Marcus Hatten Allen Iverson Troy Bell Dan Callandrillo Troy Murphy John Bagley Chris Mullin Pat Garrity Luke Harangody Dominique Jones Walter Berry Richard Hamilton Mike Sweetney Dana Barros Lawrence Moten Clyde Vaughan Terry Dehere	St. John's Georgetown Boston College Seton Hall Notre Dame Boston College St. John's Notre Dame Notre Dame USF St. John's Connecticut Georgetown Boston College Syracuse Pittsburgh Seton Hall	2001-03 1994-96 1999-03 1979-82 1998-01 1979-82 1981-85 1995-98 2006-10 2007-10 1984-86 1996-99 2000-03 1985-89 1991-95 1982-84 1989-93	2 2 4 3 3 4 3 4 3 2 3 4 4 4 2 4 4 2 4	32 36 62 34 47 34 62 54 65 54 32 53 48 64 72 32 68	736 814 1388 737 999 714 1290 1107 1329 1087 633 1046 942 1257 1405 623 1320	23.0 22.6 22.4 21.7 21.3 21.0 20.8 20.5 20.5 20.1 19.8 19.7 19.6 19.5 19.5 19.5	Angel Delgado Luke Harangody Ryan Humphrey Emeka Okafor Troy Murphy Jerome Lane Walter Berry Patrick Ewing Mike Sweetney Herb Pope Jerome Williams Mac Koshwal Geoff McDermott Jeff Adrien Ed Pinckney Dikembe Mutombo Otis Thorpe Danya Abrams	Seton Hall Notre Dame Notre Dame Connecticut Notre Dame Pittsburgh St. John's Georgetown Georgetown Seton Hall Georgetown DePaul Providence Connecticut Villanova Georgetown Providence Boston College	2014- 2006-10 2000-02 2001-04 1998-01 1985-88 1984-86 1981-85 2000-03 2009-12 1994-96 2007-10 2005-09 1981-85 1988-91 1980-84 1993-97	1 4 2 3 3 3 2 4 3 3 2 3 4 4 4 4 4 4 4 4 4	18 65 32 48 47 48 32 62 48 53 36 50 68 67 61 48 58 71	662 313 482 465 467 310 597 461 500 337 442 598 580 528 415 500 609	10.18 10.10 10.00 9.89 9.73 9.69 9.63 9.60 9.43 9.36 8.84 8.79 8.66 8.65 8.65 8.65 8.62
Marcus Hatten Allen Iverson Troy Bell Dan Callandrillo Troy Murphy John Bagley Chris Mullin Pat Garrity Luke Harangody Dominique Jones Walter Berry Richard Hamilton Mike Sweetney Dana Barros Lawrence Moten Clyde Vaughan Terry Dehere Jeremy Hazell	St. John's Georgetown Boston College Seton Hall Notre Dame Boston College St. John's Notre Dame Notre Dame USF St. John's Connecticut Georgetown Boston College Syracuse Pittsburgh Seton Hall	2001-03 1994-96 1999-03 1979-82 1998-01 1979-82 1981-85 1995-98 2006-10 2007-10 1984-86 1996-99 2000-03 1985-89 1991-95 1982-84 1989-93 2007-11	2 4 3 3 4 3 4 3 2 3 4 4 4 4 4 4 4 4 4 4	32 36 62 34 47 34 62 54 55 54 32 53 48 64 72 32 68 68	736 814 1388 737 999 714 1290 1107 1329 1087 633 1046 942 1257 1405 623 1320 1316	23.0 22.6 22.4 21.7 21.3 21.0 20.8 20.5 20.5 20.1 19.8 19.7 19.6 19.6 19.5 19.5 19.4	Angel Delgado Luke Harangody Ryan Humphrey Emeka Okafor Troy Murphy Jerome Lane Walter Berry Patrick Ewing Mike Sweetney Herb Pope Jerome Williams Mac Koshwal Geoff McDermott Jeff Adrien Ed Pinckney Dikembe Mutombo Otis Thorpe Danya Abrams Clyde Vaughan	Seton Hall Notre Dame Notre Dame Connecticut Notre Dame Pittsburgh St. John's Georgetown Georgetown Seton Hall Georgetown DePaul Providence Connecticut Villanova Georgetown Providence Boston College Pittsburgh	2014- 2006-10 2000-02 2001-04 1998-01 1985-88 1984-86 1981-85 2000-03 2009-12 1994-96 2007-10 2005-09 1981-85 1988-91 1980-84 1993-97 1982-84	1 4 2 3 3 3 2 4 3 3 2 3 4 4 4 4 4 4 4 4 4	18 65 32 48 47 48 32 62 48 53 36 50 68 67 61 48 58 71 32	662 313 482 465 467 310 597 461 500 337 442 598 580 528 415 500 609 273	10.18 10.10 10.00 9.89 9.73 9.69 9.63 9.60 9.43 9.36 8.84 8.79 8.66 8.65 8.65 8.65 8.53
Marcus Hatten Allen Iverson Troy Bell Dan Callandrillo Troy Murphy John Bagley Chris Mullin Pat Garrity Luke Harangody Dominique Jones Walter Berry Richard Hamilton Mike Sweetney Dana Barros Lawrence Moten Clyde Vaughan Terry Dehere Jeremy Hazell Billy Owens	St. John's Georgetown Boston College Seton Hall Notre Dame Boston College St. John's Notre Dame Notre Dame USF St. John's Connecticut Georgetown Boston College Syracuse Pittsburgh Seton Hall	2001-03 1994-96 1999-03 1979-82 1998-01 1979-82 1981-85 1995-98 2006-10 2007-10 1984-86 1996-99 2000-03 1985-89 1991-95 1982-84 1989-93	2 2 4 3 3 4 3 4 3 2 3 4 4 4 2 4 4 2 4	32 36 62 34 47 34 62 54 65 54 32 53 48 64 72 32 68	736 814 1388 737 999 714 1290 1107 1329 1087 633 1046 942 1257 1405 623 1320	23.0 22.6 22.4 21.7 21.3 21.0 20.8 20.5 20.5 20.1 19.8 19.7 19.6 19.5 19.5 19.5	Angel Delgado Luke Harangody Ryan Humphrey Emeka Okafor Troy Murphy Jerome Lane Walter Berry Patrick Ewing Mike Sweetney Herb Pope Jerome Williams Mac Koshwal Geoff McDermott Jeff Adrien Ed Pinckney Dikembe Mutombo Otis Thorpe Danya Abrams	Seton Hall Notre Dame Notre Dame Connecticut Notre Dame Pittsburgh St. John's Georgetown Georgetown Seton Hall Georgetown DePaul Providence Connecticut Villanova Georgetown Providence Boston College	2014- 2006-10 2000-02 2001-04 1998-01 1985-88 1984-86 1981-85 2000-03 2009-12 1994-96 2007-10 2005-09 1981-85 1988-91 1980-84 1993-97	1 4 2 3 3 3 2 4 3 3 2 3 4 4 4 4 4 4 4 4 4	18 65 32 48 47 48 32 62 48 53 36 50 68 67 61 48 58 71	662 313 482 465 467 310 597 461 500 337 442 598 580 528 415 500 609	10.18 10.10 10.00 9.89 9.73 9.69 9.63 9.60 9.43 9.36 8.84 8.79 8.66 8.65 8.65 8.65 8.62
Marcus Hatten Allen Iverson Troy Bell Dan Callandrillo Troy Murphy John Bagley Chris Mullin Pat Garrity Luke Harangody Dominique Jones Walter Berry Richard Hamilton Mike Sweetney Dana Barros Lawrence Moten Clyde Vaughan Terry Dehere Jeremy Hazell	St. John's Georgetown Boston College Seton Hall Notre Dame Boston College St. John's Notre Dame Notre Dame USF St. John's Connecticut Georgetown Boston College Syracuse Pittsburgh Seton Hall Seton Hall Syracuse	2001-03 1994-96 1999-03 1979-82 1998-01 1979-82 1981-85 1995-98 2006-10 2007-10 1984-86 1996-99 2000-03 1985-89 1991-95 1982-84 1989-93 2007-11 1988-91	2 4 3 3 4 3 4 3 2 3 3 4 4 4 4 4 4 4 4 4	32 36 62 34 47 34 62 54 65 54 32 53 48 64 72 36 68 68 48	736 814 1388 737 999 714 1290 1107 1329 1087 633 1046 942 1257 1405 623 1320 1316 908	23.0 22.6 22.4 21.7 21.3 21.0 20.8 20.5 20.5 20.1 19.8 19.7 19.6 19.5 19.5 19.5 19.4 19.4	Angel Delgado Luke Harangody Ryan Humphrey Emeka Okafor Troy Murphy Jerome Lane Walter Berry Patrick Ewing Mike Sweetney Herb Pope Jerome Williams Mac Koshwal Geoff McDermott Jeff Adrien Ed Pinckney Dikembe Mutombo Otis Thorpe Danya Abrams Clyde Vaughan Billy Owens	Seton Hall Notre Dame Notre Dame Connecticut Notre Dame Pittsburgh St. John's Georgetown Georgetown Seton Hall Georgetown DePaul Providence Connecticut Villanova Georgetown Providence Boston College Pittsburgh Syracuse	2014- 2006-10 2000-02 2001-04 1998-01 1985-88 1984-86 1981-85 2000-03 2009-12 1994-96 2007-10 2005-09 2005-09 1981-85 1988-91 1980-84 1993-97 1982-84 1988-91 2001-05 1984-88	1 4 2 3 3 3 2 4 3 3 2 4 4 4 4 4 4 4 4 2 3	18 65 32 48 47 48 32 62 48 53 36 50 68 67 61 48 58 71 32 48	662 313 482 465 467 310 597 461 500 337 442 598 580 528 415 500 609 273 406	10.18 10.10 10.00 9.89 9.73 9.69 9.63 9.60 9.43 9.36 8.84 8.79 8.66 8.65 8.65 8.65 8.62 8.53 8.46 8.34
Marcus Hatten Allen Iverson Troy Bell Dan Callandrillo Troy Murphy John Bagley Chris Mullin Pat Garrity Luke Harangody Dominique Jones Walter Berry Richard Hamilton Mike Sweetney Dana Barros Lawrence Moten Clyde Vaughan Terry Dehere Jeremy Hazell Billy Owens Kerry Kittles Dominique Jones Ray Allen	St. John's Georgetown Boston College Seton Hall Notre Dame Boston College St. John's Notre Dame USF St. John's Connecticut Georgetown Boston College Syracuse Pittsburgh Seton Hall Seton Hall Syracuse Villanova USF Connecticut	2001-03 1994-96 1999-03 1979-82 1998-01 1979-82 1981-85 1995-98 2006-10 2007-10 1984-86 1996-99 2000-03 1985-89 1991-95 1982-84 1989-93 2007-11 1988-91 1992-96 2007-09 1993-96	2 2 4 3 3 3 4 4 3 2 3 3 4 4 2 4 4 3 4 2 3	32 36 62 34 47 34 65 54 65 53 48 64 72 32 68 68 48 69 36 54	736 814 1388 737 999 714 1290 1107 1329 1087 633 1046 942 1257 1405 623 1320 1316 908 1288 670 1001	23.0 22.6 22.4 21.7 21.3 21.0 20.8 20.5 20.5 20.1 19.8 19.7 19.6 19.5 19.5 19.4 19.4 18.9 18.7 18.6 18.5	Angel Delgado Luke Harangody Ryan Humphrey Emeka Okafor Troy Murphy Jerome Lane Walter Berry Patrick Ewing Mike Sweetney Herb Pope Jerome Williams Mac Koshwal Geoff McDermott Jeff Adrien Ed Pinckney Dikembe Mutombo Otis Thorpe Danya Abrams Clyde Vaughan Billy Owens Ryan Gomes Rony Seikaly Kameron Woods	Seton Hall Notre Dame Notre Dame Connecticut Notre Dame Pittsburgh St. John's Georgetown Georgetown Seton Hall Georgetown DePaul Providence Connecticut Villanova Georgetown Providence Boston College Pittsburgh Syracuse Providence Syracuse Butler	2014- 2006-10 2000-02 2001-04 1998-01 1985-88 1984-86 1981-85 2000-03 2009-12 1994-96 2007-10 2005-09 1981-85 1988-91 1980-84 1993-97 1982-84 1988-91 2001-05 1984-88 2013-	1 4 2 3 3 3 2 4 3 3 2 4 4 4 4 4 2 3 4 4 4 1 1	18 65 32 48 47 48 32 62 48 53 36 50 68 67 61 48 58 71 32 48 44 47 48 48 47 48 47 48 48 47 48 48 47 48 48 48 48 48 48 48 48 48 48 48 48 48	662 313 482 465 467 310 597 461 500 337 442 598 580 528 415 500 609 273 406 534 534 531 141	10.18 10.10 10.00 9.89 9.73 9.69 9.63 9.60 9.43 9.36 8.84 8.79 8.66 8.65 8.65 8.65 8.65 8.62 8.53 8.46 8.30 8.29
Marcus Hatten Allen Iverson Troy Bell Dan Callandrillo Troy Murphy John Bagley Chris Mullin Pat Garrity Luke Harangody Dominique Jones Walter Berry Richard Hamilton Mike Sweetney Dana Barros Lawrence Moten Clyde Vaughan Terry Dehere Jeremy Hazell Billy Owens Kerry Kittles Dominique Jones Ray Allen Brian Shorter	St. John's Georgetown Boston College Seton Hall Notre Dame Boston College St. John's Notre Dame Notre Dame USF St. John's Connecticut Georgetown Boston College Syracuse Pittsburgh Seton Hall Syracuse Villanova USF Connecticut Pittsburgh	2001-03 1994-96 1999-03 1979-82 1998-01 1979-82 1981-85 1995-98 2006-10 2007-10 1984-86 1996-99 2000-03 1985-89 1991-95 1982-84 1989-93 2007-11 1988-91 1992-96 2007-09	2 2 4 3 3 3 4 3 4 3 2 3 3 4 4 2 4 4 3 4 2 3 3 3	32 36 62 34 47 34 65 54 65 54 32 68 68 48 69 54 48	736 814 1388 737 999 714 1290 1107 1329 1087 633 1046 942 1257 1405 623 1320 1316 908 1288 670 1001 886	23.0 22.6 22.4 21.7 21.3 21.0 20.8 20.5 20.5 20.1 19.8 19.7 19.6 19.5 19.5 19.4 19.4 18.9 18.7 18.6 18.5	Angel Delgado Luke Harangody Ryan Humphrey Emeka Okafor Troy Murphy Jerome Lane Walter Berry Patrick Ewing Mike Sweetney Herb Pope Jerome Williams Mac Koshwal Geoff McDermott Jeff Adrien Ed Pinckney Dikembe Mutombo Otis Thorpe Danya Abrams Clyde Vaughan Billy Owens Ryan Gomes Rony Seikaly Kameron Woods Brian Shorter	Seton Hall Notre Dame Notre Dame Connecticut Notre Dame Pittsburgh St. John's Georgetown Georgetown Seton Hall Georgetown DePaul Providence Connecticut Villanova Georgetown Providence Boston College Pittsburgh Syracuse Providence Syracuse Butler Pittsburgh	2014- 2006-10 2000-02 2001-04 1998-01 1985-88 1984-86 1981-85 2000-03 2009-12 1994-96 2007-10 2005-09 1981-85 1988-91 1980-84 1993-97 1982-84 1993-97 1982-84 1988-91 2001-05 1984-88 2013-	1 4 2 3 3 3 2 4 3 3 2 4 4 4 4 4 2 3 4 4 4 4	18 65 32 48 47 48 32 62 48 53 36 50 68 67 61 48 58 71 32 48 64 17 48	662 313 482 465 467 310 597 461 500 337 442 598 580 528 415 500 609 273 406 531 141 390	10.18 10.10 10.00 9.89 9.73 9.69 9.63 9.60 9.43 9.36 8.84 8.79 8.66 8.65 8.65 8.65 8.65 8.65 8.63 8.44 8.30 8.29 8.13
Marcus Hatten Allen Iverson Troy Bell Dan Callandrillo Troy Murphy John Bagley Chris Mullin Pat Garrity Luke Harangody Dominique Jones Walter Berry Richard Hamilton Mike Sweetney Dana Barros Lawrence Moten Clyde Vaughan Terry Dehere Jeremy Hazell Billy Owens Kerry Kittles Dominique Jones Ray Allen Brian Shorter Daryll Hill	St. John's Georgetown Boston College Seton Hall Notre Dame Boston College St. John's Notre Dame USF St. John's Connecticut Georgetown Boston College Syracuse Pittsburgh Seton Hall Syracuse Villanova USF Connecticut Pittsburgh St. John's	2001-03 1994-96 1999-03 1979-82 1998-01 1979-82 1981-85 1995-98 2006-10 2007-10 1984-86 1996-99 2000-03 1985-89 1991-95 1982-84 1989-93 2007-11 1988-91 1992-96 2007-09 1993-96 1988-91 2003-06	2 2 4 3 3 3 4 3 4 3 2 3 3 4 4 4 2 4 4 3 4 2 3 3 3 3	32 36 62 34 47 34 62 54 65 54 32 32 32 68 68 48 69 36 48 49 41	736 814 1388 737 999 714 1290 1107 1329 1087 633 1046 942 1257 1405 623 1320 1316 908 1288 670 1001 886 757	23.0 22.6 22.4 21.7 21.3 21.0 20.8 20.5 20.5 20.1 19.8 19.7 19.6 19.5 19.5 19.5 19.4 19.4 18.9 18.7 18.6 18.5 18.5	Angel Delgado Luke Harangody Ryan Humphrey Emeka Okafor Troy Murphy Jerome Lane Walter Berry Patrick Ewing Mike Sweetney Herb Pope Jerome Williams Mac Koshwal Geoff McDermott Jeff Adrien Ed Pinckney Dikembe Mutombo Otis Thorpe Danya Abrams Clyde Vaughan Billy Owens Ryan Gomes Rony Seikaly Kameron Woods Brian Shorter Hasheem Thabeet	Seton Hall Notre Dame Notre Dame Connecticut Notre Dame Pittsburgh St. John's Georgetown Georgetown Seton Hall Georgetown DePaul Providence Connecticut Villanova Georgetown Providence Boston College Pittsburgh Syracuse Providence Syracuse Butler Pittsburgh Connecticut	2014- 2006-10 2000-02 2001-04 1998-01 1985-88 1984-86 1981-85 2000-03 2009-12 1994-96 2007-10 2005-09 1981-85 1988-91 1980-84 1993-97 1982-84 1988-91 2001-05 1984-88 2013- 1988-91 2006-09	1 4 2 3 3 3 2 4 3 3 2 3 4 4 4 4 4 2 3 4 4 1 3 3 4 4 4 1 3 3 4 4 4 4 4 4 4 4	18 65 32 48 47 48 32 62 48 53 66 67 61 48 58 71 32 48 64 64 64 17 48 52	662 313 482 465 467 310 597 461 500 442 598 580 528 415 500 609 273 406 534 531 141 390 421	10.18 10.10 10.00 9.89 9.73 9.69 9.63 9.60 9.43 9.36 8.84 8.79 8.66 8.65 8.65 8.65 8.65 8.65 8.62 8.53 8.46 8.34 8.34 8.30 8.29 8.13 8.10
Marcus Hatten Allen Iverson Troy Bell Dan Callandrillo Troy Murphy John Bagley Chris Mullin Pat Garrity Luke Harangody Dominique Jones Walter Berry Richard Hamilton Mike Sweetney Dana Barros Lawrence Moten Clyde Vaughan Terry Dehere Jeremy Hazell Billy Owens Kerry Kittles Dominique Jones Ray Allen Brian Shorter Daryll Hill Ryan Gomes	St. John's Georgetown Boston College Seton Hall Notre Dame Boston College St. John's Notre Dame Notre Dame USF St. John's Connecticut Georgetown Boston College Syracuse Pittsburgh Seton Hall Syracuse Villanova USF Connecticut Pittsburgh St. John's Providence	2001-03 1994-96 1999-03 1979-82 1998-01 1979-82 1981-85 1995-98 2006-10 2007-10 1984-86 1996-99 2000-03 1985-89 1991-95 1982-84 1989-93 2007-11 1988-91 1992-96 2007-09 1993-96 1988-91 2003-06 2001-04	2 2 4 3 3 3 4 3 4 2 3 3 4 4 2 3 3 3 4 4 2 3 3 3 4 4 2 3 3 3 4 4 2 3 3 3 4 4 2 3 3 3 4 4 4 2 3 3 3 3	32 36 62 34 47 32 54 65 54 65 53 48 64 72 32 68 848 69 36 44 47 47 47 48 48 48 48 48 48 48 48 48 48 48 48 48	736 814 1388 737 999 714 1290 1107 1329 1087 633 1046 942 1257 1405 623 1320 1316 908 1288 670 1001 886 757 1173	23.0 22.6 22.4 21.7 21.3 21.0 20.8 20.5 20.5 20.1 19.6 19.6 19.5 19.5 19.4 19.4 18.9 18.7 18.6 18.5 18.5 18.5	Angel Delgado Luke Harangody Ryan Humphrey Emeka Okafor Troy Murphy Jerome Lane Walter Berry Patrick Ewing Mike Sweetney Herb Pope Jerome Williams Mac Koshwal Geoff McDermott Jeff Adrien Ed Pinckney Dikembe Mutombo Otis Thorpe Danya Abrams Clyde Vaughan Billy Owens Ryan Gomes Rony Seikaly Kameron Woods Brian Shorter Hasheem Thabeet John Wallace	Seton Hall Notre Dame Notre Dame Connecticut Notre Dame Pittsburgh St. John's Georgetown Georgetown Seton Hall Georgetown DePaul Providence Connecticut Villanova Georgetown Providence Boston College Pittsburgh Syracuse Providence Syracuse Butler Pittsburgh Connecticut Syracuse	2014- 2006-10 2000-02 2001-04 1998-01 1985-88 1984-86 1981-85 2000-03 2009-12 1994-96 2007-10 2005-09 2005-09 1981-85 1988-91 1980-84 1993-97 1982-84 1988-91 2001-05 1984-88 2013- 1988-91 2006-09 1992-96	1 4 2 3 3 3 2 4 4 4 4 4 4 4 4 4 4 4 4 4 4	18 65 32 48 47 48 32 62 48 53 66 67 61 48 58 71 32 48 64 64 17 48 52 72	662 313 482 465 467 310 597 461 500 337 442 598 580 528 415 500 609 273 406 534 531 141 390 421 582	10.18 10.10 10.00 9.89 9.73 9.69 9.63 9.60 9.43 9.36 8.84 8.79 8.66 8.65 8.65 8.65 8.65 8.62 8.53 8.46 8.34 8.30 8.29 8.13 8.10
Marcus Hatten Allen Iverson Troy Bell Dan Callandrillo Troy Murphy John Bagley Chris Mullin Pat Garrity Luke Harangody Dominique Jones Walter Berry Richard Hamilton Mike Sweetney Dana Barros Lawrence Moten Clyde Vaughan Terry Dehere Jeremy Hazell Billy Owens Kerry Kittles Dominique Jones Ray Allen Brian Shorter Daryll Hill Ryan Gomes Malik Sealy	St. John's Georgetown Boston College Seton Hall Notre Dame Boston College St. John's Notre Dame USF St. John's Connecticut Georgetown Boston College Syracuse Pittsburgh Seton Hall Syracuse Villanova USF Connecticut Pittsburgh St. John's	2001-03 1994-96 1999-03 1979-82 1998-01 1979-82 1981-85 1995-98 2006-10 2007-10 1984-86 1996-99 2000-03 1985-89 1991-95 1982-84 1989-93 2007-11 1988-91 1992-96 2007-09 1993-96 2007-09 1993-06 2001-04 1988-92	2 2 4 3 3 3 4 3 4 3 2 3 3 4 4 4 2 4 4 3 4 2 3 3 3 3	32 36 62 34 47 34 62 54 65 54 68 68 48 69 36 54 48 69 36 54 48 69 36 54 48 64 47 47 48 48 48 48 48 48 48 48 48 48 48 48 48	736 814 1388 737 999 714 1290 1107 1329 1087 633 1046 942 1257 1405 623 1320 1316 908 1288 670 1001 886 757	23.0 22.6 22.4 21.7 21.3 21.0 20.8 20.5 20.5 20.1 19.8 19.7 19.6 19.5 19.5 19.5 19.4 19.4 18.9 18.7 18.6 18.5 18.5 18.5	Angel Delgado Luke Harangody Ryan Humphrey Emeka Okafor Troy Murphy Jerome Lane Walter Berry Patrick Ewing Mike Sweetney Herb Pope Jerome Williams Mac Koshwal Geoff McDermott Jeff Adrien Ed Pinckney Dikembe Mutombo Otis Thorpe Danya Abrams Clyde Vaughan Billy Owens Ryan Gomes Rony Seikaly Kameron Woods Brian Shorter Hasheem Thabeet	Seton Hall Notre Dame Notre Dame Connecticut Notre Dame Pittsburgh St. John's Georgetown Georgetown Seton Hall Georgetown DePaul Providence Connecticut Villanova Georgetown Providence Boston College Pittsburgh Syracuse Providence Syracuse Butler Pittsburgh Connecticut	2014- 2006-10 2000-02 2001-04 1998-01 1985-88 1984-86 1981-85 2000-03 2009-12 1994-96 2007-10 2005-09 1981-85 1988-91 1980-84 1993-97 1982-84 1988-91 2001-05 1984-88 2013- 1988-91 2006-09	1 4 2 3 3 3 2 4 3 3 2 3 4 4 4 4 4 2 3 4 4 1 3 3 4 4 4 1 3 3 4 4 4 4 4 4 4 4	18 65 32 48 47 48 32 62 48 53 66 67 61 48 58 71 32 48 64 64 64 17 48 52	662 313 482 465 467 310 597 461 500 442 598 580 528 415 500 609 273 406 534 531 141 390 421	10.18 10.10 10.00 9.89 9.73 9.69 9.63 9.60 9.43 9.36 8.84 8.79 8.66 8.65 8.65 8.65 8.65 8.65 8.62 8.53 8.46 8.34 8.34 8.30 8.29 8.13 8.10
Marcus Hatten Allen Iverson Troy Bell Dan Callandrillo Troy Murphy John Bagley Chris Mullin Pat Garrity Luke Harangody Dominique Jones Walter Berry Richard Hamilton Mike Sweetney Dana Barros Lawrence Moten Clyde Vaughan Terry Dehere Jeremy Hazell Billy Owens Kerry Kittles Dominique Jones Ray Allen Brian Shorter Daryll Hill Ryan Gomes	St. John's Georgetown Boston College Seton Hall Notre Dame Boston College St. John's Notre Dame Notre Dame USF St. John's Connecticut Georgetown Boston College Syracuse Pittsburgh Seton Hall Syracuse Villanova USF Connecticut Pittsburgh St. John's Connecticut Syracuse Villanova USF Connecticut Pittsburgh St. John's Providence St. John's	2001-03 1994-96 1999-03 1979-82 1998-01 1979-82 1981-85 1995-98 2006-10 2007-10 1984-86 1996-99 2000-03 1985-89 1991-95 1982-84 1989-93 2007-11 1988-91 1992-96 2007-09 1993-96 1988-91 2003-06 2001-04	2 2 4 3 3 3 4 3 4 3 2 3 3 4 4 2 4 4 3 3 3 3	32 36 62 34 47 32 54 65 54 65 53 48 64 72 32 68 848 69 36 44 47 47 47 48 48 48 48 48 48 48 48 48 48 48 48 48	736 814 1388 737 999 714 1290 1107 1329 1087 633 1046 942 1257 1405 623 1320 1316 908 1288 670 1001 886 757 1173 1165	23.0 22.6 22.4 21.7 21.3 21.0 20.8 20.5 20.5 20.1 19.6 19.6 19.5 19.5 19.4 19.4 18.9 18.7 18.6 18.5 18.5 18.5	Angel Delgado Luke Harangody Ryan Humphrey Emeka Okafor Troy Murphy Jerome Lane Walter Berry Patrick Ewing Mike Sweetney Herb Pope Jerome Williams Mac Koshwal Geoff McDermott Jeff Adrien Ed Pinckney Dikembe Mutombo Otis Thorpe Danya Abrams Clyde Vaughan Billy Owens Ryan Gomes Rony Seikaly Kameron Woods Brian Shorter Hasheem Thabeet John Wallace Pat Garrity	Seton Hall Notre Dame Notre Dame Connecticut Notre Dame Pittsburgh St. John's Georgetown Georgetown Seton Hall Georgetown DePaul Providence Connecticut Villanova Georgetown Providence Boston College Pittsburgh Syracuse Providence Syracuse Butler Pittsburgh Connecticut Syracuse Notre Dame	2014- 2006-10 2000-02 2001-04 1998-01 1985-88 1984-86 1981-85 2000-03 2009-12 1994-96 2007-10 2005-09 1981-85 1988-91 1980-84 1993-97 1982-84 1988-91 2001-05 1984-88 2013- 1988-91 2006-09 1992-96 1995-98	1 4 2 3 3 3 2 4 4 4 4 3 4 4 4 1 3 3 4 4 4 3 4 4 3 4 4 3 4 4 4 4	18 65 32 48 47 48 32 62 48 53 36 67 61 48 58 71 32 48 64 64 17 48 52 72 54	662 313 482 465 467 310 597 461 500 337 442 598 528 415 500 609 273 406 534 531 141 390 421 582 436	10.18 10.10 10.00 9.89 9.73 9.69 9.63 9.60 9.43 9.36 8.84 8.79 8.66 8.65 8.65 8.65 8.62 8.53 8.46 8.34 8.30 8.29 8.13 8.10 8.08
Marcus Hatten Allen Iverson Troy Bell Dan Callandrillo Troy Murphy John Bagley Chris Mullin Pat Garrity Luke Harangody Dominique Jones Walter Berry Richard Hamilton Mike Sweetney Dana Barros Lawrence Moten Clyde Vaughan Terry Dehere Jeremy Hazell Billy Owens Kerry Kittles Dominique Jones Ray Allen Brian Shorter Daryll Hill Ryan Gomes Malik Sealy Eric Murdock	St. John's Georgetown Boston College Seton Hall Notre Dame Boston College St. John's Notre Dame Notre Dame USF St. John's Connecticut Georgetown Boston College Syracuse Pittsburgh Seton Hall Seton Hall Syracuse Villanova USF Connecticut Pittsburgh St. John's Providence St. John's Providence	2001-03 1994-96 1999-03 1979-82 1998-01 1979-82 1981-85 1995-98 2006-10 2007-10 1984-86 1996-99 2000-03 1985-89 1991-95 1982-84 1989-93 2007-11 1988-91 2007-09 1993-96 2007-09 1993-96 2001-04 1988-92 1988-91	2 2 4 3 3 3 4 4 3 2 3 3 3 4 4 2 4 4 3 3 3 3	32 36 62 34 47 34 62 54 65 54 62 32 32 68 68 48 69 36 54 48 69 36 54 48 64 64 65 65 68 68 68 68 68 68 68 68 68 68 68 68 68	736 814 1388 737 999 714 1290 1107 1329 1087 633 1046 942 1257 1405 623 1320 1316 908 1288 670 1001 886 757 1173 1165 1145	23.0 22.6 22.4 21.7 21.3 21.0 20.8 20.5 20.5 20.1 19.8 19.7 19.6 19.5 19.5 19.4 18.9 18.7 18.6 18.5 18.5 18.5 18.5	Angel Delgado Luke Harangody Ryan Humphrey Emeka Okafor Troy Murphy Jerome Lane Walter Berry Patrick Ewing Mike Sweetney Herb Pope Jerome Williams Mac Koshwal Geoff McDermott Jeff Adrien Ed Pinckney Dikembe Mutombo Otis Thorpe Danya Abrams Clyde Vaughan Billy Owens Ryan Gomes Rony Seikaly Kameron Woods Brian Shorter Hasheem Thabeet John Wallace Pat Garrity Zendon Hamilton	Seton Hall Notre Dame Notre Dame Connecticut Notre Dame Pittsburgh St. John's Georgetown Georgetown Seton Hall Georgetown Providence Connecticut Villanova Georgetown Providence Boston College Pittsburgh Syracuse Providence Syracuse Butler Pittsburgh Connecticut Syracuse Notre Dame St. John's	2014- 2006-10 2000-02 2001-04 1998-01 1985-88 1984-86 1981-85 2000-03 2009-12 1994-96 2007-10 2005-09 1981-85 1988-91 1980-84 1993-97 1982-84 1993-97 1982-84 1988-91 2001-05 1984-88 2013- 1988-91 2006-09 1992-96 1995-98 1994-98	1 4 2 3 3 3 2 4 4 4 4 3 3 4 4 4 2 3 4 4 4 4	18 65 32 48 47 48 32 62 48 53 50 68 67 61 32 48 58 71 32 48 47 48 57 48 57 48 47 48 47 48 47 48 47 48 47 48 47 48 47 48 47 48 48 48 48 48 48 48 48 48 48 48 48 48	662 313 482 465 467 310 597 461 500 337 442 598 528 415 500 609 273 406 534 531 141 390 421 582 436 580	10.18 10.10 10.00 9.89 9.73 9.69 9.63 9.60 9.43 9.36 8.84 8.79 8.66 8.65 8.65 8.62 8.53 8.46 8.34 8.30 8.29 8.13 8.10 8.08
Marcus Hatten Allen Iverson Troy Bell Dan Callandrillo Troy Murphy John Bagley Chris Mullin Pat Garrity Luke Harangody Dominique Jones Walter Berry Richard Hamilton Mike Sweetney Dana Barros Lawrence Moten Clyde Vaughan Terry Dehere Jeremy Hazell Billy Owens Kerry Kittles Dominique Jones Ray Allen Brian Shorter Daryll Hill Ryan Gomes Malik Sealy Eric Murdock Eric Floyd Chris Smith Donyell Marshall	St. John's Georgetown Boston College Seton Hall Notre Dame Boston College St. John's Notre Dame Notre Dame USF St. John's Connecticut Georgetown Boston College Syracuse Pittsburgh Seton Hall Syracuse Villanova USF Connecticut Pittsburgh St. John's Providence St. John's Providence Georgetown Connecticut Connecticut	2001-03 1994-96 1999-03 1979-82 1998-01 1979-82 1981-85 1995-98 2006-10 2007-10 1984-86 1996-99 2000-03 1985-89 1991-95 1982-84 1989-93 2007-11 1988-91 1992-96 2007-09 1993-96 1988-91 2003-06 2001-04 1988-92 1987-91 1979-82 1988-92 1991-94	2 2 4 3 3 3 4 3 4 3 2 3 3 4 4 4 2 4 4 3 4 2 3 3 3 4 4 4 4	32 36 62 34 47 62 54 65 53 48 64 72 32 68 68 48 69 36 40 41 64 64 63 46 47 47 48 48 48 48 48 48 48 48 48 48 48 48 48	736 814 1388 737 999 714 1290 1107 1329 1087 633 1046 942 1257 1405 623 1316 908 1288 670 1001 886 757 1173 1165 620 1140 963	23.0 22.6 22.4 21.7 21.3 21.0 20.8 20.5 20.5 20.5 19.6 19.6 19.5 19.5 19.4 18.9 18.7 18.6 18.5 18.5 18.5 18.5 18.5 18.2 18.2 17.8	Angel Delgado Luke Harangody Ryan Humphrey Emeka Okafor Troy Murphy Jerome Lane Walter Berry Patrick Ewing Mike Sweetney Herb Pope Jerome Williams Mac Koshwal Geoff McDermott Jeff Adrien Ed Pinckney Dikembe Mutombo Otis Thorpe Danya Abrams Clyde Vaughan Billy Owens Ryan Gomes Rony Seikaly Kameron Woods Brian Shorter Hasheem Thabeet John Wallace Pat Garrity Zendon Hamilton Corny Thompson Bill Curley	Seton Hall Notre Dame Notre Dame Connecticut Notre Dame Pittsburgh St. John's Georgetown Georgetown Seton Hall Georgetown DePaul Providence Connecticut Villanova Georgetown Providence Boston College Pittsburgh Syracuse Providence Syracuse Butler Pittsburgh Connecticut Syracuse Notre Dame St. John's Connecticut Boston College	2014- 2006-10 2000-02 2001-04 1998-01 1985-88 1984-86 1981-85 2000-03 2009-12 1994-96 2007-10 2005-09 1981-85 1988-91 1980-84 1993-97 1982-84 1993-97 1982-84 1993-97 1988-91 2001-05 1984-98 2013- 1988-91 2006-09 1992-96 1995-98 1994-98 1979-82	1 4 2 3 3 3 2 4 3 3 2 3 4 4 4 4 4 2 3 4 4 4 3 4 4 4 3 4 4 4 4	18 65 32 48 47 48 32 62 48 53 36 50 68 67 61 48 58 71 32 48 46 41 47 48 57 48 48 47 48 48 47 48 48 48 48 48 48 48 48 48 48 48 48 48	662 313 482 465 467 310 597 461 500 337 442 598 580 528 415 500 609 273 406 534 531 141 390 421 582 436 580 274	10.18 10.10 10.00 9.89 9.73 9.69 9.63 9.60 9.43 9.36 8.84 8.79 8.66 8.65 8.65 8.65 8.65 8.62 8.53 8.46 8.30 8.29 8.13 8.10 8.06 8.06
Marcus Hatten Allen Iverson Troy Bell Dan Callandrillo Troy Murphy John Bagley Chris Mullin Pat Garrity Luke Harangody Dominique Jones Walter Berry Richard Hamilton Mike Sweetney Dana Barros Lawrence Moten Clyde Vaughan Terry Dehere Jeremy Hazell Billy Owens Kerry Kittles Dominique Jones Ray Allen Brian Shorter Daryll Hill Ryan Gomes Malik Sealy Eric Murdock Eric Floyd Chris Smith	St. John's Georgetown Boston College Seton Hall Notre Dame Boston College St. John's Notre Dame USF St. John's Connecticut Georgetown Boston College Syracuse Pittsburgh Seton Hall Syracuse Villanova USF Connecticut Pittsburgh St. John's Providence St. John's Providence Georgetown Connecticut	2001-03 1994-96 1999-03 1979-82 1998-01 1979-82 1981-85 1995-98 2006-10 2007-10 1984-86 1996-99 2000-03 1985-89 1991-95 1982-84 1989-93 2007-11 1988-91 1992-96 2007-09 1993-96 1988-91 2003-06 2001-04 1988-92 1987-91 1979-82 1988-92	2 2 4 3 3 3 4 3 4 3 2 3 3 4 4 4 2 4 4 3 4 4 4 3 4 4 4 3 4	32 36 62 34 47 34 62 54 65 54 32 32 68 68 48 69 36 48 41 64 64 63 34 64	736 814 1388 737 999 714 1290 1107 1329 1087 633 1046 942 1257 1405 623 1320 1316 908 1288 670 1001 886 757 1173 1165 1145 620 1140	23.0 22.6 22.4 21.7 21.3 21.0 20.8 20.5 20.5 20.1 19.8 19.7 19.6 19.5 19.5 19.4 19.4 18.9 18.7 18.5 18.5 18.5 18.5 18.5 18.2 18.2 18.2	Angel Delgado Luke Harangody Ryan Humphrey Emeka Okafor Troy Murphy Jerome Lane Walter Berry Patrick Ewing Mike Sweetney Herb Pope Jerome Williams Mac Koshwal Geoff McDermott Jeff Adrien Ed Pinckney Dikembe Mutombo Otis Thorpe Danya Abrams Clyde Vaughan Billy Owens Ryan Gomes Rony Seikaly Kameron Woods Brian Shorter Hasheem Thabeet John Wallace Pat Garrity Zendon Hamilton Corny Thompson Bill Curley  One-year Player	Seton Hall Notre Dame Notre Dame Connecticut Notre Dame Pittsburgh St. John's Georgetown Georgetown Seton Hall Georgetown Providence Connecticut Villanova Georgetown Providence Boston College Pittsburgh Syracuse Providence Syracuse Butler Pittsburgh Connecticut Syracuse Notre Dame St. John's Connecticut Boston College	2014- 2006-10 2000-02 2001-04 1998-01 1985-88 1984-86 1981-85 2000-03 2009-12 1994-96 2007-10 2005-09 1981-85 1988-91 1980-84 1993-97 1982-84 1993-97 1982-84 1993-97 1982-84 1993-97 1982-96 1992-96 1992-96 1995-98 1994-98 1979-82 1990-94	1 4 2 3 3 3 2 4 4 4 4 3 3 4 4 4 2 3 4 4 3 4 4 3 4 4 4 4	18 65 32 48 47 48 32 62 48 53 50 68 67 61 48 58 71 32 48 64 17 48 52 53 48 71 48 53 47 48 58 71 58 58 71 71 71 71 71 71 71 71 71 71 71 71 71	662 313 482 465 467 310 597 461 500 337 442 598 528 415 500 609 273 406 534 531 141 390 421 582 436 580 274 561	10.18 10.10 10.00 9.89 9.73 9.69 9.63 9.60 9.43 9.36 8.84 8.79 8.66 8.65 8.65 8.62 8.53 8.46 8.34 8.30 8.29 8.13 8.10 8.08 8.07
Marcus Hatten Allen Iverson Troy Bell Dan Callandrillo Troy Murphy John Bagley Chris Mullin Pat Garrity Luke Harangody Dominique Jones Walter Berry Richard Hamilton Mike Sweetney Dana Barros Lawrence Moten Clyde Vaughan Terry Dehere Jeremy Hazell Billy Owens Kerry Kittles Dominique Jones Ray Allen Brian Shorter Daryll Hill Ryan Gomes Malik Sealy Eric Murdock Eric Floyd Chris Smith Donyell Marshall Earl Kelley	St. John's Georgetown Boston College Seton Hall Notre Dame Boston College St. John's Notre Dame Notre Dame USF St. John's Connecticut Georgetown Boston College Syracuse Pittsburgh Seton Hall Syracuse Villanova USF Connecticut Pittsburgh St. John's Providence St. John's Providence Georgetown Connecticut Connecticut Connecticut	2001-03 1994-96 1999-03 1979-82 1998-01 1979-82 1981-85 1995-98 2006-10 2007-10 1984-86 1996-99 2000-03 1985-89 1991-95 1982-84 1989-93 2007-11 1988-91 1992-96 2007-09 1993-96 1988-91 2003-06 2001-04 1988-92 1987-91 1979-82 1988-92 1991-94	2 2 4 3 3 3 4 3 4 3 2 3 3 4 4 4 2 4 4 3 4 2 3 3 3 4 4 4 4	32 36 62 34 47 62 54 65 53 48 64 72 32 68 68 48 69 36 40 41 64 64 63 46 47 47 48 48 48 48 48 48 48 48 48 48 48 48 48	736 814 1388 737 999 714 1290 1107 1329 1087 633 1046 942 1257 1405 623 1316 908 1288 670 1001 886 757 1173 1165 620 1140 963	23.0 22.6 22.4 21.7 21.3 21.0 20.8 20.5 20.5 20.5 19.6 19.6 19.5 19.5 19.4 18.9 18.7 18.6 18.5 18.5 18.5 18.5 18.5 18.2 18.2 17.8	Angel Delgado Luke Harangody Ryan Humphrey Emeka Okafor Troy Murphy Jerome Lane Walter Berry Patrick Ewing Mike Sweetney Herb Pope Jerome Williams Mac Koshwal Geoff McDermott Jeff Adrien Ed Pinckney Dikembe Mutombo Otis Thorpe Danya Abrams Clyde Vaughan Billy Owens Ryan Gomes Rony Seikaly Kameron Woods Brian Shorter Hasheem Thabeet John Wallace Pat Garrity Zendon Hamilton Corny Thompson Bill Curley	Seton Hall Notre Dame Notre Dame Connecticut Notre Dame Pittsburgh St. John's Georgetown Georgetown Seton Hall Georgetown DePaul Providence Connecticut Villanova Georgetown Providence Boston College Pittsburgh Syracuse Providence Syracuse Butler Pittsburgh Connecticut Syracuse Notre Dame St. John's Connecticut Boston College	2014- 2006-10 2000-02 2001-04 1998-01 1985-88 1984-86 1981-85 2000-03 2009-12 1994-96 2007-10 2005-09 1981-85 1988-91 1980-84 1993-97 1982-84 1993-97 1982-84 1993-97 1988-91 2001-05 1984-98 2013- 1988-91 2006-09 1992-96 1995-98 1994-98 1979-82	1 4 2 3 3 3 2 4 3 3 2 3 4 4 4 4 4 2 3 4 4 4 3 4 4 4 3 4 4 4 4	18 65 32 48 47 48 32 62 48 53 36 50 68 67 61 48 58 71 32 48 46 41 47 48 57 48 48 47 48 48 47 48 48 48 48 48 48 48 48 48 48 48 48 48	662 313 482 465 467 310 597 461 500 337 442 598 580 528 415 500 609 273 406 534 531 141 390 421 582 436 580 274	10.18 10.10 10.00 9.89 9.73 9.69 9.63 9.60 9.43 9.36 8.84 8.79 8.66 8.65 8.65 8.65 8.65 8.62 8.53 8.46 8.30 8.29 8.13 8.10 8.06 8.06
Marcus Hatten Allen Iverson Troy Bell Dan Callandrillo Troy Murphy John Bagley Chris Mullin Pat Garrity Luke Harangody Dominique Jones Walter Berry Richard Hamilton Mike Sweetney Dana Barros Lawrence Moten Clyde Vaughan Terry Dehere Jeremy Hazell Billy Owens Kerry Kittles Dominique Jones Ray Allen Brian Shorter Daryll Hill Ryan Gomes Malik Sealy Eric Murdock Eric Floyd Chris Smith Donyell Marshall	St. John's Georgetown Boston College Seton Hall Notre Dame Boston College St. John's Notre Dame Notre Dame USF St. John's Connecticut Georgetown Boston College Syracuse Pittsburgh Seton Hall Syracuse Villanova USF Connecticut Pittsburgh St. John's Providence St. John's Providence Georgetown Connecticut Connecticut Connecticut	2001-03 1994-96 1999-03 1979-82 1998-01 1979-82 1981-85 1995-98 2006-10 2007-10 1984-86 1996-99 2000-03 1985-89 1991-95 1982-84 1989-93 2007-11 1988-91 1992-96 2007-09 1993-96 1988-91 2003-06 2001-04 1988-92 1987-91 1979-82 1988-92 1991-94	2 2 4 3 3 3 4 3 4 3 2 3 3 4 4 4 2 4 4 3 4 2 3 3 3 4 4 4 4	32 36 62 34 47 62 54 65 53 48 64 72 32 68 68 48 69 36 40 41 64 64 63 46 47 47 48 48 48 48 48 48 48 48 48 48 48 48 48	736 814 1388 737 999 714 1290 1107 1329 1087 633 1046 942 1257 1405 623 1316 908 1288 670 1001 886 757 1173 1165 620 1140 963	23.0 22.6 22.4 21.7 21.3 21.0 20.8 20.5 20.5 20.5 19.6 19.6 19.5 19.5 19.4 18.9 18.7 18.6 18.5 18.5 18.5 18.5 18.5 18.2 18.2 17.8	Angel Delgado Luke Harangody Ryan Humphrey Emeka Okafor Troy Murphy Jerome Lane Walter Berry Patrick Ewing Mike Sweetney Herb Pope Jerome Williams Mac Koshwal Geoff McDermott Jeff Adrien Ed Pinckney Dikembe Mutombo Otis Thorpe Danya Abrams Clyde Vaughan Billy Owens Ryan Gomes Rony Seikaly Kameron Woods Brian Shorter Hasheem Thabeet John Wallace Pat Garrity Zendon Hamilton Corny Thompson Bill Curley  One-year Playe: Michael Bradley	Seton Hall Notre Dame Notre Dame Connecticut Notre Dame Pittsburgh St. John's Georgetown Georgetown Seton Hall Georgetown DePaul Providence Connecticut Villanova Georgetown Providence Boston College Pittsburgh Syracuse Providence Syracuse Butler Pittsburgh Connecticut Syracuse Notre Dame St. John's Connecticut Boston College	2014- 2006-10 2000-02 2001-04 1998-01 1985-88 1984-86 1981-85 2000-03 2009-12 1994-96 2007-10 2005-09 1981-85 1988-91 2001-05 1984-88 2013- 1988-91 2006-09 1992-96 1995-98 1994-98 1990-94	1 4 2 3 3 3 2 4 4 4 3 4 4 4 2 3 4 4 1 3 3 4 4 4 1 1 3 4 4 1 1 1 1 1 1	18 65 32 48 47 48 32 62 48 53 36 50 68 67 61 48 52 72 48 52 72 34 70	662 313 482 465 467 310 597 461 500 337 442 598 580 528 415 500 609 273 406 534 531 141 390 421 580 274 561	10.18 10.10 10.00 9.89 9.73 9.69 9.63 9.60 9.43 9.36 8.84 8.79 8.66 8.65 8.65 8.65 8.65 8.62 8.53 8.46 8.34 8.30 8.29 8.13 8.10 8.06 8.07 8.06 8.01
Marcus Hatten Allen Iverson Troy Bell Dan Callandrillo Troy Murphy John Bagley Chris Mullin Pat Garrity Luke Harangody Dominique Jones Walter Berry Richard Hamilton Mike Sweetney Dana Barros Lawrence Moten Clyde Vaughan Terry Dehere Jeremy Hazell Billy Owens Kerry Kittles Dominique Jones Ray Allen Brian Shorter Daryll Hill Ryan Gomes Malik Sealy Eric Murdock Eric Floyd Chris Smith Donyell Marshall Earl Kelley  One-year Playe Doug McDermott Michael Bradley	St. John's Georgetown Boston College Seton Hall Notre Dame Boston College St. John's Notre Dame Notre Dame USF St. John's Connecticut Georgetown Boston College Syracuse Pittsburgh Seton Hall Syracuse Villanova USF Connecticut Pittsburgh St. John's Providence St. John's Providence Georgetown Connecticut	2001-03 1994-96 1999-03 1979-82 1998-01 1979-82 1981-85 1995-98 2006-10 2007-10 1984-86 1996-99 2000-03 1985-89 1991-95 1982-84 1989-93 2007-11 1988-91 1992-96 2007-09 1993-96 1903-06 2001-04 1988-92 1987-91 1979-82 1988-92 1987-91 1979-82	2 2 4 3 3 3 4 4 4 2 3 3 3 4 4 4 4 3 4 3	32 36 62 34 47 32 54 65 54 68 48 69 36 54 41 64 64 63 46 49 18 16	736 814 1388 737 999 714 1290 1107 1329 1087 633 1046 942 1257 1405 623 1320 1316 908 1288 670 1001 886 757 1173 1165 1145 620 1140 963 873	23.0 22.6 22.4 21.7 21.3 21.0 20.8 20.5 20.5 20.1 19.8 19.7 19.6 19.5 19.5 19.4 19.4 18.9 18.7 18.6 18.5 18.5 18.5 18.5 18.2 18.2 17.8 17.8 17.8 17.8	Angel Delgado Luke Harangody Ryan Humphrey Emeka Okafor Troy Murphy Jerome Lane Walter Berry Patrick Ewing Mike Sweetney Herb Pope Jerome Williams Mac Koshwal Geoff McDermott Jeff Adrien Ed Pinckney Dikembe Mutombo Otis Thorpe Danya Abrams Clyde Vaughan Billy Owens Ryan Gomes Rony Seikaly Kameron Woods Brian Shorter Hasheem Thabeet John Wallace Pat Garrity Zendon Hamilton Corny Thompson Bill Curley  One-year Playe: Michael Bradley Eric Hicks Carmelo Anthony Eddie Griffin	Seton Hall Notre Dame Notre Dame Connecticut Notre Dame Pittsburgh St. John's Georgetown Georgetown Seton Hall Georgetown DePaul Providence Connecticut Villanova Georgetown Providence Boston College Pittsburgh Syracuse Providence Syracuse Butler Pittsburgh Connecticut Syracuse Notre Dame St. John's Connecticut Boston College Villanova Cincinnati Syracuse Seton Hall	2014- 2006-10 2000-02 2001-04 1998-01 1985-88 1984-86 1981-85 2000-03 2009-12 1994-96 2007-10 2005-09 1981-85 1988-91 1980-84 1993-97 1982-84 1993-97 1982-84 1993-97 1982-84 1993-97 1992-96 1995-98 1994-98 1994-98	1 4 2 3 3 3 2 4 4 4 4 3 4 4 4 1 3 3 4 4 4 1 1 1 1 1 1	18 65 32 48 47 48 32 62 48 53 66 67 61 48 58 71 32 48 64 64 72 52 72 54 72 54 70 66 70 66 70 67 61 61 61 61 61 61 61 61 61 61 61 61 61	662 313 482 465 467 310 597 461 500 598 580 528 415 500 609 273 406 534 531 141 390 421 582 436 580 274 561	10.18 10.10 10.00 9.89 9.73 9.69 9.63 9.60 9.43 9.36 8.84 8.79 8.66 8.65 8.65 8.65 8.62 8.53 8.46 8.34 8.30 8.29 8.13 8.10 8.07 8.06 8.01
Marcus Hatten Allen Iverson Troy Bell Dan Callandrillo Troy Murphy John Bagley Chris Mullin Pat Garrity Luke Harangody Dominique Jones Walter Berry Richard Hamilton Mike Sweetney Dana Barros Lawrence Moten Clyde Vaughan Terry Dehere Jeremy Hazell Billy Owens Kerry Kittles Dominique Jones Ray Allen Brian Shorter Daryll Hill Ryan Gomes Malik Sealy Eric Murdock Eric Floyd Chris Smith Donyell Marshall Earl Kelley  One-year Playe Doug McDermott Michael Bradley Carmelo Anthony	St. John's Georgetown Boston College Seton Hall Notre Dame Boston College St. John's Notre Dame Notre Dame USF St. John's Connecticut Georgetown Boston College Syracuse Pittsburgh Seton Hall Syracuse Villanova USF Connecticut Pittsburgh St. John's Providence St. John's Providence Georgetown Connecticut	2001-03 1994-96 1999-03 1979-82 1998-01 1979-82 1981-85 1995-98 2006-10 2007-10 1984-86 1996-99 2000-03 1985-89 1991-95 1982-84 1989-93 2007-11 1988-91 1992-96 2007-09 1993-96 2001-04 1988-91 2003-06 2001-04 1988-92 1987-91 1979-82 1988-92 1987-94 1982-86	2 2 4 3 3 3 4 4 4 2 3 3 3 4 4 4 4 3 4 3	32 36 62 34 47 34 65 54 65 54 68 48 69 36 54 48 64 64 63 34 64 64 64 64 64 64 64 64 64 64 64 64 64	736 814 1388 737 999 714 1290 1107 1329 1087 633 1046 942 1257 1405 623 1320 1316 908 1288 670 1001 886 757 1173 1165 1145 620 1140 963 873	23.0 22.6 22.4 21.7 21.3 21.0 20.8 20.5 20.5 20.1 19.8 19.7 19.6 19.5 19.5 19.4 19.4 18.9 18.7 18.6 18.5 18.5 18.5 18.5 18.2 18.2 17.8 17.8 17.8 17.8	Angel Delgado Luke Harangody Ryan Humphrey Emeka Okafor Troy Murphy Jerome Lane Walter Berry Patrick Ewing Mike Sweetney Herb Pope Jerome Williams Mac Koshwal Geoff McDermott Jeff Adrien Ed Pinckney Dikembe Mutombo Otis Thorpe Danya Abrams Clyde Vaughan Billy Owens Ryan Gomes Rony Seikaly Kameron Woods Brian Shorter Hasheem Thabeet John Wallace Pat Garrity Zendon Hamilton Corny Thompson Bill Curley  One-year Playe Michael Bradley Eric Hicks Carmelo Anthony	Seton Hall Notre Dame Notre Dame Connecticut Notre Dame Pittsburgh St. John's Georgetown Georgetown Seton Hall Georgetown DePaul Providence Connecticut Villanova Georgetown Providence Boston College Pittsburgh Syracuse Providence Syracuse Butler Pittsburgh Connecticut Syracuse Notre Dame St. John's Connecticut Boston College	2014- 2006-10 2000-02 2001-04 1998-01 1985-88 1984-86 1981-85 2000-03 2009-12 1994-96 2007-10 2005-09 1981-85 1988-91 2001-05 1984-88 2013- 1988-91 2006-09 1992-96 1995-98 1994-98 1990-94	1 4 2 3 3 3 2 4 4 4 3 4 4 4 2 3 4 4 1 3 3 4 4 4 1 1 3 4 4 1 1 1 1 1 1	18 65 32 48 47 48 32 62 48 53 66 67 61 48 86 71 32 48 64 17 48 52 72 52 72 54 70 70 70 70 70 70 70 70 70 70 70 70 70	662 313 482 465 467 310 597 461 500 598 580 528 415 500 609 273 406 534 531 141 390 421 582 436 580 274 561	10.18 10.10 10.00 9.89 9.73 9.69 9.63 9.60 9.43 9.36 8.84 8.79 8.66 8.65 8.65 8.65 8.65 8.62 8.53 8.46 8.34 8.30 8.29 8.13 8.10 8.06 8.07 8.06 8.01
Marcus Hatten Allen Iverson Troy Bell Dan Callandrillo Troy Murphy John Bagley Chris Mullin Pat Garrity Luke Harangody Dominique Jones Walter Berry Richard Hamilton Mike Sweetney Dana Barros Lawrence Moten Clyde Vaughan Terry Dehere Jeremy Hazell Billy Owens Kerry Kittles Dominique Jones Ray Allen Brian Shorter Daryll Hill Ryan Gomes Malik Sealy Eric Murdock Eric Floyd Chris Smith Donyell Marshall Earl Kelley  One-year Playe Doug McDermott Michael Bradley	St. John's Georgetown Boston College Seton Hall Notre Dame Boston College St. John's Notre Dame Notre Dame USF St. John's Connecticut Georgetown Boston College Syracuse Pittsburgh Seton Hall Syracuse Villanova USF Connecticut Pittsburgh St. John's Providence St. John's Providence Georgetown Connecticut	2001-03 1994-96 1999-03 1979-82 1998-01 1979-82 1981-85 1995-98 2006-10 2007-10 1984-86 1996-99 2000-03 1985-89 1991-95 1982-84 1989-93 2007-11 1988-91 1992-96 2007-09 1993-96 1903-06 2001-04 1988-92 1987-91 1979-82 1988-92 1987-91 1979-82	2 2 4 3 3 3 4 4 4 2 3 3 3 4 4 4 4 3 4 3	32 36 62 34 47 32 54 65 54 68 48 69 36 54 41 64 64 63 46 49 18 16	736 814 1388 737 999 714 1290 1107 1329 1087 633 1046 942 1257 1405 623 1320 1316 908 1288 670 1001 886 757 1173 1165 1145 620 1140 963 873	23.0 22.6 22.4 21.7 21.3 21.0 20.8 20.5 20.5 20.1 19.8 19.7 19.6 19.5 19.5 19.4 19.4 18.9 18.7 18.6 18.5 18.5 18.5 18.5 18.2 18.2 17.8 17.8 17.8 17.8	Angel Delgado Luke Harangody Ryan Humphrey Emeka Okafor Troy Murphy Jerome Lane Walter Berry Patrick Ewing Mike Sweetney Herb Pope Jerome Williams Mac Koshwal Geoff McDermott Jeff Adrien Ed Pinckney Dikembe Mutombo Otis Thorpe Danya Abrams Clyde Vaughan Billy Owens Ryan Gomes Rony Seikaly Kameron Woods Brian Shorter Hasheem Thabeet John Wallace Pat Garrity Zendon Hamilton Corny Thompson Bill Curley  One-year Playe: Michael Bradley Eric Hicks Carmelo Anthony Eddie Griffin	Seton Hall Notre Dame Notre Dame Connecticut Notre Dame Pittsburgh St. John's Georgetown Georgetown Seton Hall Georgetown DePaul Providence Connecticut Villanova Georgetown Providence Boston College Pittsburgh Syracuse Providence Syracuse Butler Pittsburgh Connecticut Syracuse Notre Dame St. John's Connecticut Boston College Villanova Cincinnati Syracuse Seton Hall	2014- 2006-10 2000-02 2001-04 1998-01 1985-88 1984-86 1981-85 2000-03 2009-12 1994-96 2007-10 2005-09 1981-85 1988-91 1980-84 1993-97 1982-84 1993-97 1982-84 1993-97 1982-84 1993-97 1992-96 1995-98 1994-98 1994-98	1 4 2 3 3 3 2 4 4 4 4 3 4 4 4 1 3 3 4 4 4 1 1 1 1 1 1	18 65 32 48 47 48 32 62 48 53 66 67 61 48 58 71 32 48 64 64 72 52 72 54 72 54 70 66 70 66 70 67 61 61 61 61 61 61 61 61 61 61 61 61 61	662 313 482 465 467 310 597 461 500 598 580 528 415 500 609 273 406 534 531 141 390 421 582 436 580 274 561	10.18 10.10 10.00 9.89 9.73 9.69 9.63 9.60 9.43 9.36 8.84 8.79 8.66 8.65 8.65 8.65 8.62 8.53 8.46 8.34 8.30 8.29 8.13 8.10 8.07 8.06 8.01



FIELD GOALS	S MADE					
NAME	SCHOOL	YEARS	G	FGM		
Luke Harangody	Notre Dame	2006-10	65	503		
Lawrence Moten	Syracuse	1991-95	72	499		
Kerry Kittles	Villanova	1992-96	69	466		
Chris Mullin	St. John's	1981-85	62	460		
John Wallace	Syracuse	1992-96	72	436		
Ryan Gomes	Providence	2001-05	64	435		
Jeremy Hazell	Seton Hall	2007-11	68	434		
Andre McCloud	Seton Hall	1982-86	64	432		
Dana Barros	Boston College	1985-89	64	430		
Tim James	Miami	1995-99	72	423		
FIELD GOALS	S ATTEMP1 SCHOOL	YEARS	GP	FGA		
Luke Harangody	Notre Dame	2006-10	65	1085	,	
Lawrence Moten	Syracuse	1991-95	72	1069		
Jeremy Hazell	Seton Hall	2007-11	68	1054		
Felipe Lopez	St. John's	1994-98	72	1039	)	
Dana Barros	Boston College	1985-89	64	981		
Jamel Thomas	Providence	1995-99	72	954		
Kerry Kittles	Villanova	1992-96	69	947		
Chris Thomas Troy Bell	Notre Dame Boston College	2001-05 1999-03	64 62	945 941		
Brandon Young	DePaul	2010-14	72	928		
FIELD GOAL					·	
NAME	SCHOOL	CAREER	YRS	GP	FGM-FGA	PC1
Patrick Ewing	Georgetown	1981-85	4	62		.608
Emeka Okafor	Connecticut	2001-04	3		270-455	.593
Otis Thorpe	Providence	1980-84	4		337-586	.575
Chris Taft	Pittsburgh	2003-05	2		182-319	.57
Dwayne McClain	Villanova	1981-85	4		297-531	.559
Derrick Coleman	Syracuse	1986-90	4 3	64		.558
Dwayne Washington Marty Headd	Syracuse Syracuse	1983-86 1979-81	2		293-530 107-194	.553
Chris Mullin	St. John's	1979-81	4		460-835	.55
Greg Monroe	Georgetown	2008-10	2	36	196-356	.55
One-year Player	•					
Michael Bradley	Villanova	2000-01	1	16	140-207	.676
FREE THROV		CAREER	VDC	CD	FTM	
NAME Trov Bell	SCHOOL	CAREER	YRS.	GP	<b>FTM</b>	
Zendon Hamilton	Boston College St. John's	1999-03 1994-98	4 4	62 72	449 402	
Alonzo Mourning	Georgetown	1988-92	4	62	402	
Danya Abrams	Boston College	1993-97	4	71	387	
Bill Curley	Boston College	1990-94	4	70	381	
Chris Mullin	St. John's	1981-85	4			
			4	62	370	
Terry Dehere	Seton Hall	1989-93	4	62 68	362	
	Seton Hall Pittsburgh					
Terry Dehere		1989-93	4	68	362	
Terry Dehere Charles Smith D'Angelo Harrison Scottie Reynolds	Pittsburgh St. John's Villanova	1989-93 1984-88	4 4	68 64	362 334	
Terry Dehere Charles Smith D'Angelo Harrison Scottie Reynolds Malik Sealy	Pittsburgh St. John's Villanova St. John's	1989-93 1984-88 2011-15 2006-10 1988-92	4 4 4 4	68 64 69 70 64	362 334 329 330 323	
Terry Dehere Charles Smith D'Angelo Harrison Scottie Reynolds Malik Sealy Brian Shorter	Pittsburgh St. John's Villanova St. John's Pittsburgh	1989-93 1984-88 2011-15 2006-10 1988-92 1988-91	4 4 4 4 3	68 64 69 70 64 48	362 334 329 330 323 310	
Terry Dehere Charles Smith D'Angelo Harrison Scottie Reynolds Malik Sealy Brian Shorter Mike Sweetney	Pittsburgh St. John's Villanova St. John's Pittsburgh Georgetown	1989-93 1984-88 2011-15 2006-10 1988-92 1988-91 2000-03	4 4 4 4 3 3	68 64 69 70 64 48 48	362 334 329 330 323 310 308	
Terry Dehere Charles Smith D'Angelo Harrison Scottie Reynolds Malik Sealy Brian Shorter Mike Sweetney Derrick Coleman	Pittsburgh St. John's Villanova St. John's Pittsburgh Georgetown Syracuse	1989-93 1984-88 2011-15 2006-10 1988-92 1988-91 2000-03 1986-90	4 4 4 4 3 3 4	68 64 69 70 64 48 48	362 334 329 330 323 310 308 307	
Terry Dehere Charles Smith D'Angelo Harrison Scottie Reynolds Malik Sealy Brian Shorter Mike Sweetney Derrick Coleman Luke Harangody	Pittsburgh St. John's Villanova St. John's Pittsburgh Georgetown Syracuse Notre Dame	1989-93 1984-88 2011-15 2006-10 1988-92 1988-91 2000-03 1986-90 2006-10	4 4 4 4 3 3 4 4	68 64 69 70 64 48 48 64	362 334 329 330 323 310 308 307 299	
Terry Dehere Charles Smith D'Angelo Harrison Scottie Reynolds Malik Sealy Brian Shorter Mike Sweetney Derrick Coleman Luke Harangody Troy Murphy	Pittsburgh St. John's Villanova St. John's Pittsburgh Georgetown Syracuse Notre Dame Notre Dame	1989-93 1984-88 2011-15 2006-10 1988-92 1988-91 2000-03 1986-90 2006-10 1998-01	4 4 4 4 3 3 4 4 3	68 64 69 70 64 48 48 64 65 47	362 334 329 330 323 310 308 307 299 295	
Terry Dehere Charles Smith D'Angelo Harrison Scottie Reynolds Malik Sealy Brian Shorter Mike Sweetney Derrick Coleman Luke Harangody Troy Murphy Jason Lawson	Pittsburgh St. John's Villanova St. John's Pittsburgh Georgetown Syracuse Notre Dame Notre Dame Villanova	1989-93 1984-88 2011-15 2006-10 1988-92 1988-91 2000-03 1986-90 2006-10 1998-01 1993-97	4 4 4 4 3 3 4 4 3	68 64 69 70 64 48 48 64 65 47	362 334 329 330 323 310 308 307 299 295 286	
Terry Dehere Charles Smith D'Angelo Harrison Scottie Reynolds Malik Sealy Brian Shorter Mike Sweetney Derrick Coleman Luke Harangody Troy Murphy Jason Lawson Dominique Jones	Pittsburgh St. John's Villanova St. John's Pittsburgh Georgetown Syracuse Notre Dame Notre Dame Villanova USF	1989-93 1984-88 2011-15 2006-10 1988-92 1988-91 2000-03 1986-90 2006-10 1998-01 1993-97 2007-10	4 4 4 4 3 3 4 4 3 4 3	68 64 69 70 64 48 48 64 65 47 71 54	362 334 329 330 323 310 308 307 299 295 286 281	
Terry Dehere Charles Smith D'Angelo Harrison Scottie Reynolds Malik Sealy Brian Shorter Mike Sweetney Derrick Coleman Luke Harangody Troy Murphy Jason Lawson Dominique Jones Hakim Warrick	Pittsburgh St. John's Villanova St. John's Pittsburgh Georgetown Syracuse Notre Dame Notre Dame Villanova USF Syracuse	1989-93 1984-88 2011-15 2006-10 1988-92 1988-91 2000-03 1986-90 2006-10 1998-01 1993-97 2007-10 2001-05	4 4 4 4 3 3 4 4 3 4	68 64 69 70 64 48 48 64 65 47 71 54 63	362 334 329 330 323 310 308 307 299 295 286 281 279	
Terry Dehere Charles Smith D'Angelo Harrison Scottie Reynolds Malik Sealy Brian Shorter Mike Sweetney Derrick Coleman Luke Harangody Troy Murphy Jason Lawson Dominique Jones Hakim Warrick Felipe Lopez	Pittsburgh St. John's Villanova St. John's Pittsburgh Georgetown Syracuse Notre Dame Notre Dame Villanova USF Syracuse St. John's	1989-93 1984-88 2011-15 2006-10 1988-92 1988-91 2000-03 1986-90 2006-10 1998-01 1993-97 2007-10 2001-05 1994-98	4 4 4 4 3 3 4 4 3 4 3	68 64 69 70 64 48 48 64 65 47 71 54 63 72	362 334 329 330 323 310 308 307 299 295 286 281	
Terry Dehere Charles Smith D'Angelo Harrison Scottie Reynolds Malik Sealy Brian Shorter Mike Sweetney Derrick Coleman Luke Harangody Troy Murphy Jason Lawson Dominique Jones Hakim Warrick Felipe Lopez Lawrence Moten	Pittsburgh St. John's Villanova St. John's Pittsburgh Georgetown Syracuse Notre Dame Notre Dame Villanova USF Syracuse St. John's Syracuse	1989-93 1984-88 2011-15 2006-10 1988-92 1988-91 2000-03 1986-90 2006-10 1998-01 1993-97 2007-10 2001-05 1994-98 1991-95	4 4 4 4 3 3 4 4 3 4 4 3 4	68 64 69 70 64 48 48 64 65 47 71 54 63	362 334 329 330 323 310 308 307 299 295 286 281 279 279 277	
Terry Dehere Charles Smith D'Angelo Harrison Scottie Reynolds Malik Sealy Brian Shorter Mike Sweetney Derrick Coleman Luke Harangody Troy Murphy Jason Lawson Dominique Jones Hakim Warrick Felipe Lopez	Pittsburgh St. John's Villanova St. John's Pittsburgh Georgetown Syracuse Notre Dame Notre Dame Villanova USF Syracuse St. John's	1989-93 1984-88 2011-15 2006-10 1988-92 1988-91 2000-03 1986-90 2006-10 1998-01 1993-97 2007-10 2001-05 1994-98	4 4 4 4 3 3 4 4 3 4 4 4 4	68 64 69 70 64 48 65 47 71 54 63 72	362 334 329 330 323 310 308 307 299 295 286 281 279 279	
Terry Dehere Charles Smith D'Angelo Harrison Scottie Reynolds Malik Sealy Brian Shorter Mike Sweetney Derrick Coleman Luke Harangody Troy Murphy Jason Lawson Dominique Jones Hakim Warrick Felipe Lopez Lawrence Moten Jerry McCullough	Pittsburgh St. John's Villanova St. John's Pittsburgh Georgetown Syracuse Notre Dame Notre Dame Villanova USF Syracuse St. John's Syracuse Pittsburgh	1989-93 1984-88 2011-15 2006-10 1988-92 1988-91 2000-03 1986-90 2006-10 1993-97 2007-10 2001-05 1994-98 1991-95 1991-96	4 4 4 4 3 3 4 4 3 4 4 4 4 4 4 4 4 4 4 4	68 64 69 70 64 48 65 47 71 54 63 72 72	362 334 329 330 323 310 308 307 299 295 286 281 279 279 277 276	
Terry Dehere Charles Smith D'Angelo Harrison Scottie Reynolds Malik Sealy Brian Shorter Mike Sweetney Derrick Coleman Luke Harangody Troy Murphy Jason Lawson Dominique Jones Hakim Warrick Felipe Lopez Lawrence Moten Jerry McCullough John Wallace	Pittsburgh St. John's Villanova St. John's Pittsburgh Georgetown Syracuse Notre Dame Notre Dame Villanova USF Syracuse St. John's Syracuse Pittsburgh Syracuse	1989-93 1984-88 2011-15 2006-10 1988-92 1988-91 2000-03 1986-90 2006-10 1998-01 1993-97 2007-10 2001-05 1994-98 1991-95 1991-96	4 4 4 4 3 3 4 4 3 4 4 4 4 4 4 4 4 4	68 64 69 70 64 48 64 65 47 71 54 63 72 72 70 72	362 334 329 330 323 310 308 307 299 295 286 281 279 279 277 276 276	
Terry Dehere Charles Smith D'Angelo Harrison Scottie Reynolds Malik Sealy Brian Shorter Mike Sweetney Derrick Coleman Luke Harangody Troy Murphy Jason Lawson Dominique Jones Hakim Warrick Felipe Lopez Lawrence Moten Jerry McCullough John Wallace Othella Harrington Arturas Karnishovas Pat Garrity	Pittsburgh St. John's Villanova St. John's Pittsburgh Georgetown Syracuse Notre Dame Villanova USF Syracuse St. John's Syracuse Pittsburgh Syracuse Georgetown Seton Hall Notre Dame	1989-93 1984-88 2011-15 2006-10 1988-92 1988-91 2000-03 1986-90 2006-10 1993-97 2007-10 2001-05 1994-98 1991-96 1992-96 1992-96 1992-94 1995-98	4 4 4 4 3 3 4 4 3 4 4 4 4 4 4 4 3 3 4 4 4 3 3 4 4 4 4 4 4 4 4 3 4	68 64 69 70 64 48 48 64 65 47 71 54 63 72 72 70 72 72 68 54	362 334 329 330 323 310 308 307 299 295 286 281 279 279 277 276 276 270 271 271	
Terry Dehere Charles Smith D'Angelo Harrison Scottie Reynolds Malik Sealy Brian Shorter Mike Sweetney Derrick Coleman Luke Harangody Troy Murphy Jason Lawson Dominique Jones Hakim Warrick Felipe Lopez Lawrence Moten Jerry McCullough John Wallace Othella Harrington Arturas Karnishovas Pat Garrity Chris Smith	Pittsburgh St. John's Villanova St. John's Pittsburgh Georgetown Syracuse Notre Dame Villanova USF Syracuse St. John's Syracuse Pittsburgh Syracuse Georgetown Seton Hall Notre Dame Connecticut	1989-93 1984-88 2011-15 2006-10 1988-92 1988-91 2000-03 1986-90 2006-10 1998-01 1993-97 2007-10 2001-05 1994-98 1991-96 1992-96 1992-96 1992-96 1995-98 1988-92	4 4 4 4 3 3 4 4 3 4 4 4 4 4 4 4 4 4 4 4	68 64 69 70 64 48 48 64 65 47 71 54 63 72 72 72 72 68 54 64	362 334 329 330 323 310 308 307 299 295 286 281 279 277 276 276 276 270 271 271 265	
Terry Dehere Charles Smith D'Angelo Harrison Scottie Reynolds Malik Sealy Brian Shorter Mike Sweetney Derrick Coleman Luke Harangody Troy Murphy Jason Lawson Dominique Jones Hakim Warrick Felipe Lopez Lawrence Moten Jerry McCullough John Wallace Othella Harrington Arturas Karnishovas Pat Garrity Chris Smith Ed Pinckney	Pittsburgh St. John's Villanova St. John's Pittsburgh Georgetown Syracuse Notre Dame Villanova USF Syracuse St. John's Syracuse Pittsburgh Syracuse Georgetown Seton Hall Notre Dame Connecticut Villanova	1989-93 1984-88 2011-15 2006-10 1988-92 1988-91 2000-03 1986-90 2006-10 1993-97 2007-10 2001-05 1994-98 1991-95 1991-96 1992-96 1992-96 1990-94 1995-98 1988-92 1981-85	4 4 4 4 3 3 4 4 3 4 4 4 4 4 4 4 4 4 4 4	68 64 69 70 64 48 48 65 47 71 54 63 72 72 72 72 68 54 64 61	362 334 329 330 323 310 308 307 299 295 286 281 279 277 276 276 270 271 271 265 264	
Terry Dehere Charles Smith D'Angelo Harrison Scottie Reynolds Malik Sealy Brian Shorter Mike Sweetney Derrick Coleman Luke Harangody Troy Murphy Jason Lawson Dominique Jones Hakim Warrick Felipe Lopez Lawrence Moten Jerry McCullough John Wallace Othella Harrington Arturas Karnishovas Pat Garrity Chris Smith Ed Pinckney Eric Murdock	Pittsburgh St. John's Villanova St. John's Pittsburgh Georgetown Syracuse Notre Dame Villanova USF Syracuse St. John's Syracuse Pittsburgh Syracuse Georgetown Seton Hall Notre Dame Connecticut Villanova Providence	1989-93 1984-88 2011-15 2006-10 1988-92 1988-91 2000-03 1986-90 2006-10 1998-01 1993-97 2007-10 2001-05 1994-98 1991-95 1992-96 1992-96 1992-96 1995-98 1988-92 1981-85 1987-91	4 4 4 4 3 3 4 4 3 4 4 4 4 4 4 4 4 4 4 4	68 64 69 70 64 48 64 65 47 71 54 63 72 72 72 72 72 68 64 64 61 63	362 334 329 330 323 310 308 307 299 295 286 281 279 277 276 276 270 271 271 265 264 263	
Terry Dehere Charles Smith D'Angelo Harrison Scottie Reynolds Malik Sealy Brian Shorter Mike Sweetney Derrick Coleman Luke Harangody Troy Murphy Jason Lawson Dominique Jones Hakim Warrick Felipe Lopez Lawrence Moten Jerry McCullough John Wallace Othella Harrington Arturas Karnishovas Pat Garrity Chris Smith Ed Pinckney Eric Murdock Darryl Bryant	Pittsburgh St. John's Villanova St. John's Pittsburgh Georgetown Syracuse Notre Dame Villanova USF Syracuse St. John's Syracuse Pittsburgh Syracuse Georgetown Seton Hall Notre Dame Connecticut Villanova Providence West Virginia	1989-93 1984-88 2011-15 2006-10 1988-92 1988-91 2000-03 1986-90 2006-10 1998-01 1993-97 2007-10 2001-05 1994-98 1991-96 1992-96 1992-96 1992-96 1995-98 1988-92 1981-85 1981-85	4 4 4 4 3 3 4 4 4 4 4 4 4 4 4 4 4 4 4 4	68 64 69 70 64 48 86 47 71 54 63 72 72 72 72 68 54 61 63 72	362 334 329 330 323 310 308 307 299 295 286 281 279 277 276 276 276 270 271 271 265 264 263 263	
Terry Dehere Charles Smith D'Angelo Harrison Scottie Reynolds Malik Sealy Brian Shorter Mike Sweetney Derrick Coleman Luke Harangody Troy Murphy Jason Lawson Dominique Jones Hakim Warrick Felipe Lopez Lawrence Moten Jerry McCullough John Wallace Othella Harrington Arturas Karnishovas Pat Garrity Chris Smith Ed Pinckney Eric Murdock Darryl Bryant Rob Hodgson	Pittsburgh St. John's Villanova St. John's Pittsburgh Georgetown Syracuse Notre Dame Villanova USF Syracuse St. John's Syracuse Pittsburgh Syracuse Pittsburgh Syracuse Georgetown Seton Hall Notre Dame Connecticut Villanova Providence West Virginia Rutgers	1989-93 1984-88 2011-15 2006-10 1988-92 1988-91 2000-03 1986-90 2006-10 1998-01 1993-97 2007-10 2001-05 1994-98 1991-95 1991-96 1992-96 1992-96 1992-96 1995-98 1988-92 1981-85 1987-91 2008-12 1995-99	4 4 4 4 3 3 4 4 4 4 4 4 4 4 4 4 4 4 4 4	68 64 69 70 64 48 48 64 65 47 71 54 63 72 72 68 54 64 61 63 72 70 72 72	362 334 329 330 323 310 308 307 299 295 286 281 279 277 276 276 270 271 271 265 264 263 263 262	
Terry Dehere Charles Smith D'Angelo Harrison Scottie Reynolds Malik Sealy Brian Shorter Mike Sweetney Derrick Coleman Luke Harangody Troy Murphy Jason Lawson Dominique Jones Hakim Warrick Felipe Lopez Lawrence Moten Jerry McCullough John Wallace Othella Harrington Arturas Karnishovas Pat Garrity Chris Smith Ed Pinckney Eric Murdock Darryl Bryant Rob Hodgson Jimmy Butler	Pittsburgh St. John's Villanova St. John's Pittsburgh Georgetown Syracuse Notre Dame Villanova USF Syracuse St. John's Syracuse Pittsburgh Syracuse Georgetown Seton Hall Notre Dame Connecticut Villanova Providence West Virginia Rutgers Marquette	1989-93 1984-88 2011-15 2006-10 1988-92 1988-91 2000-03 1986-90 2006-10 1993-97 2007-10 2001-05 1994-98 1991-96 1992-96 1992-96 1992-96 1995-98 1981-85 1981-85 1987-91 2008-12	4 4 4 4 3 3 4 4 4 4 4 4 4 4 4 4 4 4 4 3 4 4 3 4 4 4 4 3 4	68 64 69 70 64 48 48 64 65 54 72 72 72 68 54 64 61 63 72 72 72 72 72 72 72 72 72 72 72 72 72	362 334 329 330 323 310 308 307 299 295 286 281 279 277 276 276 270 271 271 265 264 263 263 262 257	
Terry Dehere Charles Smith D'Angelo Harrison Scottie Reynolds Malik Sealy Brian Shorter Mike Sweetney Derrick Coleman Luke Harangody Troy Murphy Jason Lawson Dominique Jones Hakim Warrick Felipe Lopez Lawrence Moten Jerry McCullough John Wallace Othella Harrington Arturas Karnishovas Pat Garrity Chris Smith Ed Pinckney Eric Murdock Darryl Bryant Rob Hodgson Jimmy Butler Chris Thomas	Pittsburgh St. John's Villanova St. John's Pittsburgh Georgetown Syracuse Notre Dame Villanova USF Syracuse St. John's Syracuse Pittsburgh Syracuse Georgetown Seton Hall Notre Dame Connecticut Villanova Providence West Virginia Rutgers Marquette Notre Dame	1989-93 1984-88 2011-15 2006-10 1988-92 1988-91 2000-03 1986-90 2006-10 1993-97 2007-10 2001-05 1994-98 1991-96 1992-96 1992-96 1992-96 1992-96 1995-98 1988-92 1981-85 1987-91 2008-12 1995-99 2008-11 2001-05	4 4 4 4 3 3 4 4 4 4 4 4 4 4 4 4 4 4 4 4	68 64 69 70 64 48 48 64 65 47 71 54 63 72 72 72 72 68 64 61 63 72 70 54 64	362 334 329 330 323 310 308 307 299 295 286 281 279 277 276 276 270 271 271 265 264 263 263 262 257 256	
Terry Dehere Charles Smith D'Angelo Harrison Scottie Reynolds Malik Sealy Brian Shorter Mike Sweetney Derrick Coleman Luke Harangody Troy Murphy Jason Lawson Dominique Jones Hakim Warrick Felipe Lopez Lawrence Moten Jerry McCullough John Wallace Othella Harrington Arturas Karnishovas Pat Garrity Chris Smith Ed Pinckney Eric Murdock Darryl Bryant Rob Hodgson Jimmy Butler Chris Thomas Jason Matthews	Pittsburgh St. John's Villanova St. John's Pittsburgh Georgetown Syracuse Notre Dame Villanova USF Syracuse St. John's Syracuse Pittsburgh Syracuse Georgetown Seton Hall Notre Dame Connecticut Villanova Providence West Virginia Rutgers Marquette Notre Dame Pittsburgh	1989-93 1984-88 2011-15 2006-10 1988-92 1988-91 2000-03 1986-90 2006-10 1993-97 2007-10 2001-05 1994-98 1991-95 1992-96 1992-96 1992-96 1992-96 1995-98 1988-92 1981-85 1987-91 2008-12 1995-99	4 4 4 4 3 3 4 4 4 4 4 4 4 4 4 4 4 4 4 4	68 64 69 70 64 48 48 64 65 47 71 54 63 72 72 72 68 54 61 63 72 70 72 72 68 54 64 64 64 64 64 64 64 64 64 64 64 64 64	362 334 329 330 323 310 308 307 299 295 286 281 279 277 276 270 271 265 264 263 263 262 257 256 255	
Terry Dehere Charles Smith D'Angelo Harrison Scottie Reynolds Malik Sealy Brian Shorter Mike Sweetney Derrick Coleman Luke Harangody Troy Murphy Jason Lawson Dominique Jones Hakim Warrick Felipe Lopez Lawrence Moten Jerry McCullough John Wallace Othella Harrington Arturas Karnishovas Pat Garrity Chris Smith Ed Pinckney Eric Murdock Darryl Bryant Rob Hodgson Jimmy Butler Chris Thomas	Pittsburgh St. John's Villanova St. John's Pittsburgh Georgetown Syracuse Notre Dame Villanova USF Syracuse St. John's Syracuse Pittsburgh Syracuse Georgetown Seton Hall Notre Dame Connecticut Villanova Providence West Virginia Rutgers Marquette Notre Dame	1989-93 1984-88 2011-15 2006-10 1988-92 1988-91 2000-03 1986-90 2006-10 1993-97 2007-10 2001-05 1994-98 1991-96 1992-96 1992-96 1992-96 1992-96 1995-98 1988-92 1981-85 1987-91 2008-12 1995-99 2008-11 2001-05	4 4 4 4 3 3 4 4 4 4 4 4 4 4 4 4 4 4 4 4	68 64 69 70 64 48 48 64 65 47 71 54 63 72 72 72 72 68 64 61 63 72 70 54 64	362 334 329 330 323 310 308 307 299 295 286 281 279 277 276 276 270 271 271 265 264 263 263 262 257 256	

FREE THROW	ATTEMPT	S				
NAME	SCHOOL	YEARS	GP	FTA		
Zendon Hamilton	St. John's	1994-98	72	572		
Danya Abrams	Boston College	1993-97	71	565		
Alonzo Mourning	Georgetown	1988-92	62	532		
Troy Bell	Boston College	1999-03	62	516		
Bill Curley	Boston College	1990-94	70	483		
Charles Smith	Pittsburgh	1984-88	64	447		
Brian Shorter	Pittsburgh	1988-91	48	446		
Terry Dehere	Seton Hall	1989-93	68	446		
Malik Sealy	St. John's	1988-92	64	441		
Derrick Coleman	Syracuse	1986-90	64	438		
FREE THROW	PERCENTA	GE (*Min	imum	2 5 F'	TM nor nom	۵)
NAME	SCHOOL	CAREER	YRS	GP	FTM-FTA	PCT
Gerry McNamara	Syracuse	2002-06	4	64	199-217	.917
Gary Buchanan	Villanova	1999-03	4	63	179-196	.913
Sean Miller	Pittsburgh	1987-92	4	66	209-230	.909
Jason Matthews	Pittsburgh	1987-91	4	64	255-287	.889
Sharaud Curry	Providence	2005-10	4	66	197-224	.879
Ashton Gibbs	Pittsburgh	2008-12	4	69	178-204	.873
Troy Bell	Boston College	1999-03	4	62	449-516	.870
Chris Mullin	St. John's	1981-85	4	62	370-430	.861
Chris Thomas	Notre Dame	2001-05	4	64	256-299	.856
Dana Barros	Boston College	1985-89	4	64	252-295	.854
Dan Schayes	Syracuse	1979-81	2	20	91-107	.851
James Jones	Miami	1999-03	4	63	167-197	.848
Maalik Wayns	Villanova	2009-12	3	51	182-215	.847
Richard Hamilton	Connecticut	1996-99	3	53	223-264	.844
Greg Woodard	Villanova	1988-92	4	66	235-279	.842
Earl Kelley	Connecticut	1982-86	4	49	229-273	.839
Kellen Dunham	Butler	2013-	2	36	129-154	.838
D'Vauntes Smith-Rivera	-	2012-	3	53	188-225	.836
Greg Harvey	St. John's	1987-90	2	30	100-120	.833
John Salmons	Miami	1998-01	4	66	196-236	.831
Allan Ray	Villanova	2002-06	4	63	195-235	.830
Davante Gardner	Marquette	2010-14	4	62	251-303	.828
Geoff Billett	Rutgers	1995-99	4 4	72 63	234-283	.826 .826
Matt Carroll	Notre Dame Miami	1999-02 1996-00	4	60	161-195 153-186	.823
Johnny Hemsley Lazar Hayward	Marquette	2006-10	4	70	184-224	.821
Scottie Reynolds	Villanova	2006-10	4	70	330-403	.819
Rob Hodgson	Rutgers	1995-99	4	70	262-320	.818
Gerald Riley	Georgetown	2000-04	4	64	170-208	.817
Bryce Cotton	Providence	2010-14	7	71	247-303	.815
Carlton Screen	Providence	1986-90	4	62	185-227	.815
Khalid El-Amin	Connecticut	1997-00	3	52	131-161	.814
Corny Thompson	Connecticut	1979-82	3	34	143-176	.813
Terry Dehere	Seton Hall	1989-93	4	68	362-446	.812
Marcus Williams	Connecticut	2003-06	3	34	98-121	.810
Arturas Karnishovas	Seton Hall	1990-94	4	68	271-336	.807
Dan Callandrillo	Seton Hall	1979-82	3	34	199-247	.806
Michael Jackson	Georgetown	1982-86	4	62	178-221	.805
Tim Abromaitis	Notre Dame	2007-	3	39	123-153	.804
One-year Players	3					
Steve Novak	Marquette	2005-06	1	16	50-52	.962
Bernard Rencher	St. John's	1979-80	1	6	15-17	.882
Anthony Collins	USF	2011-12	1	18	37-42	.881
Jonathan Hargett	West Virginia	2001-02	1	16	58-66	.879
Taquan Dean	Louisville	2005-06	1	14	44-51	.863

#### THREE-POINT FIELD GOALS MADE


NAME	SCHOOL	YEARS	GP	3FGM
Jeremy Hazell	Seton Hall	2007-11	68	201
Colin Falls	Notre Dame	2003-07	64	189
Gerry McNamara	Syracuse	2002-06	64	183
Steve Edwards	Miami	1992-96	72	178
Deonta Vaughn	Cincinnati	2006-10	70	172
Allan Ray	Villanova	2002-06	63	168
Gary Buchanan	Villanova	1999-03	63	167
Kerry Kittles	Villanova	1992-96	69	166
Terry Dehere	Seton Hall	1989-93	68	166
Troy Bell	Boston College	1999-03	62	165
Matt Carroll	Notre Dame	1999-03	63	159
Scottie Reynolds	Villanova	2006-10	70	159
Bryce Cotton	Providence	2010-14	71	156
Darius Lane	Seton Hall	1999-02	48	155
Geoff Billett	Rutgers	1995-99	72	154
D'Angelo Harrison	St. John's	2011-15	69	153
Chris Thomas	Notre Dame	2001-05	64	149
Darius Rice	Miami	2000-04	61	147
Dana Barros	Boston College	1985-89	64	145
Andy Rautins	Syracuse	2005-10	63	143
Donnie McGrath	Providence	2002-06	63	142
Jamar Nutter	Seton Hall	2004-07	65	141
Chris Quinn	Notre Dame	2002-06	64	141
Ricky Shields	Rutgers	2001-05	64	141
Kyle McAlarney	Notre Dame	2005, 07-09		140
Jason Matthews	Pittsburgh	1987-91	64	139
Ashton Gibbs	Pittsburgh	2008-12	69	139
Colin Falls	Notre Dame	2003-06	48	135
Kevin Pittsnogle	West Virginia	2002-06	64	135
Rashad Anderson	Connecticut	2002-06	58	130
Lawrence Moten	Syracuse	1991-95	72	130
Richard Hamilton	Connecticut	1996-99	53	129
Ray Allen	Connecticut	1993-96	54	129
Corey Stokes	Villanova	2007-11	67	128
Sharaud Curry	Providence	2005-10	66	128
Jeff Greer	Rutgers	1997-01	68	128
Jamel Thomas	Providence	1995-99	72	128

#### THREE-POINT FIELD GOALS ATTEMPTED

T TITLE TO LE	er rinnn or	MUJ AI	T 1114	
NAME	SCHOOL	CAREER	GP	3FGA
Jeremy Hazell	Seton Hall	2007-11	68	593
Gerry McNamara	Syracuse	2002-06	64	545
Deonta Vaughn	Cincinnati	2006-10	70	514
Steve Edwards	Miami	1992-96	72	508
Colin Falls	Note Dame	2003-07	64	466
Gary Buchanan	Villanova	1999-03	63	448
Troy Bell	Boston College	1999-03	62	446
Allan Ray	Villanova	2002-06	63	440
Chris Thomas	Notre Dame	2001-05	64	438
Terry Dehere	Seton Hall	1989-93	68	437
Darius Rice	Miami	2000-04	61	431
Bryce Cotton	Providence	2010-14	71	422
Lawrence Moten	Syracuse	1991-95	72	415
Scottie Reynolds	Villanova	2006-10	70	413
Ricky Shields	Rutgers	2001-05	64	409
Geoff Billett	Rutgers	1995-99	72	407
Matt Carroll	Notre Dame	1999-03	63	406
Kerry Kittles	Villanova	1992-96	69	405
Darius Lane	Seton Hall	1999-02	48	404
Donnie McGrath	Providence	2002-06	63	392
Jamar Nutter	Seton Hall	2004-07	65	376
Andy Rautins	Syracuse	2005-10	63	372
Dana Barros	Boston College	1985-89	64	363
Jamel Thomas	Providence	1995-99	72	359
Shaheen Holloway	Seton Hall	1996-99	68	357
Patrick Beilein	West Virginia	2002-06	64	356
Andre Barrett	Seton Hall	2000-04	64	348
Levell Sanders	Seton Hall	1994-98	72	348
Richard Hamilton	Connecticut	1996-99	53	345
Ashton Gibbs	Pittsburgh	2008-12	69	343
Kevin Pittsnogle	West Virginia	2002-06	64	340
Will Walker	DePaul	2006-10	67	340
Darryl Bryant	West Virginia	2008-12	72	340

#### THREE-POINT FIELD GOAL PERCENTAGE

(*Minimum 1.5 3FGN						
NAME	SCHOOL	CAREER	YRS		3FGM-FGA	PCT
Jason Matthews	Pittsburgh	1987-91	4	64	139-298	.466
Ryan Ayers	Notre Dame	2005-09	4	59	90-200	.455
Tim Abromaitis	Notre Dame	2007-10	3	39	88-201	.438
Chris Quinn	Notre Dame	2002-06	4	64	141-323	.437
Howard Eisley	Boston College	1990-94	4	70	110-253	.435
Brian Chase	Virginia Tech	2000-03	3	45	105-243	.432
Sterling Gibbs	Seton Hall	2013-15	2	33	66-154	.429
Albert Mouring	Connecticut	1997-01	4	58	96-225	.427
Kyle McAlarney	Notre Dame	2006-09	4	52	140-332	.422
Todd Billet	Rutgers	1999-01	2	32	98-233	.421
Ray Allen	Connecticut	1993-96	3	54	129-298	.420
Keith Friel	Notre Dame	1996-98	2	20	37-89	.416
Ronald Ramon	Pittsburgh	2004-08	4	65	119-287	.415
Doron Sheffer	Connecticut	1993-96	3	54	105-255	.412
Kerry Kittles	Villanova	1992-96	4	69	166-405	.410
Delray Brooks	Providence	1986-88	2	32	77-188	.410
Colin Falls	Notre Dame	2003-07	3	64	189-466	.406
Ashton Gibbs	Pittsburgh	2008-12	4	69	139-343	.405
Kyle Kuric	Louisville	2008-12	4	57	96-237	.405
Darius Johnson-Odom	Marquette	2009-12	3	54	125-309	.405
Sean Miller	Pittsburgh	1987-92	4	66	117-291	.402
Jake Morton	Miami	1991-93	2	33	51-127	.401
Greg Woodard	Villanova	1988-92	4	66	102-255	.400
Ben Hansbrough	Notre Dame	2009-11	2	36	77-193	.399
Dana Barros	Boston College	1986-89	3	48	145-363	.399
Corey Stokes	Villanova	2007-11	4	67	128-322	.398
One-year Players	5					
Steve Novak	Marquette	2005-06	1	16	70-148	.473
Doug McDermott	Creighton	2013-14	1	18	50-108	.463
Ethan Wragge	Creighton	2013-14	1	18	50-110	.455
Damon Santiago	Rutgers	1995-96	1	18	53-120	.442
Luke Hancock	Louisville	2013-14	1	18	32-74	.432
Sean Connelly	Providence	1998-99	1	18	37-90	.411





AVG.

3.3

3.1

2.5

2.4

2.5

2.3

2.2

2.3

2.6

2.3

2.1

2.3

1.9

3.6

1.9

1.9

1.8

2.1

1.7

1.8

1.7

2.2

1.9

1.9

1.7

2.2

1.8

2.1 1.6

1.6

1.8

2.4

STEALS

STLS

AVG.

3.91

3.64

3.32

3.13 2.94

2.55 2.50

2.48

2.40

2.38

2.33

2.32

2.26

2.26

2.25

2.25

2.24 2.24

2.19

2.17

2.14

2.13

2.09

2.09 2.08

3.69 3.00

2.38

2.33

2.16 2.16

GP

GP

A 0.010.00								OMPATO			
ASSISTS	2011001	040550	VDC	0.0	41/0			STEALS	0011001	040550	VDC
NAME	SCHOOL Drawidanaa	CAREER	YRS.	GP	AVG.	<b>A</b> 454		NAME	SCHOOL Drawidanaa	CAREER	YRS.
Vincent Council Sherman Douglas	Providence Syracuse	2009-13 1985-89	4 4	71 61	6.4 7.0	454 426		John Linehan Eric Murdock	Providence Providence	1997-02 1987-91	4 4
Chris Thomas	Notre Dame	2001-05	4	64	6.4	413		Jerry McCullough	Pittsburgh	1991-96	4
Sean Miller	Pittsburgh	1987-92	4	66	6.0	401		Jason Hart	Syracuse	1996-00	4
Shaheen Holloway	Seton Hall	1996-00	4	68	5.9	398		Kevin Braswell	Georgetown	1998-02	4
Tory Jackson	Notre Dame	2006-10	4	70	5.6	392		Kerry Kittles	Villanova	1992-96	4
Jason Hart	Syracuse	1996-00	4	70	5.6	389		Fuguan Edwin	Seton Hall	2010-14	4
Brandin Knight	Pittsburgh	1999-03	4	64	5.9	375		Brandin Knight	Pittsburgh	1999-03	4
Joey Brown	Georgetown	1990-94	4	69	5.3	364		Michael Adams	Boston College	1981-85	4
Kevin Braswell	Georgetown	1998-02	4	66	5.5	363		Troy Bell	Boston College	1999-03	4
Jerry McCullough	Pittsburgh	1991-96	4	70	5.1	360		Jerel McNeal	Marquette	2005-09	4
Adrian Autry	Syracuse	1990-94	4	69	5.0	347		Scott Burrell	Connecticut	1989-93	4
Mark Jackson	St. John's	1983-87	4	64	5.3	342		Shaheen Holloway	Seton Hall	1996-00	4
Jason Buchanan	St. John's	1988-92	4 4	66 71	5.1 4.6	339		Allen Iverson	Georgetown	1994-96	2 4
Kevin Ollie Kevin Norris	Connecticut Miami	1991-95 1994-98	4	71	4.6 4.5	329 325		Joey Brown Vernon Jennings	Georgetown Miami	1990-94 1996-00	4
Scoop Jardine	Syracuse	2007,09-12	-	70	4.6	323		Lawrence Moten	Syracuse	1990-00	4
Dominic James	Marquette	2007,03-12	4	65	4.9	320		Vonteego Cummings	Pittsburgh	1995-99	4
Dwayne Washington	Syracuse	1983-86	3	48	6.6	317		Jeremy Hazell	Seton Hall	2007-11	4
Peyton Siva	Louisville	2009-13	4	72	6.6	315		Adrian Griffin	Seton Hall	1992-96	4
Taliek Brown	Connecticut	2000-04	4	60	5.3	315		Adrian Autry	Syracuse	1990-94	4
Andre Barrett	Seton Hall	2000-04	4	64	4.9	312		Kevin Norris	Miami	1994-98	4
Carl Krauser	Pittsburgh	2002-06	4	63	4.9	309		Paul Gause	Seton Hall	2005-09	4
Chris Howard	USF	2006-10	4	68	4.5	307		Dominic James	Marquette	2005-09	4
Doron Sheffer	Connecticut	1993-96	3	54	5.7	306		Gerry McNamara	Syracuse	2002-06	4
Darelle Porter	Pittsburgh	1987-91	4	64	4.7	301		Ricardo Greer	Pittsburgh	1997-01	4
Vernon Jennings	Miami	1996-00	4	68	4.4	300		Damian Owens	West Virginia	1995-98	3
Michael Jackson	Georgetown	1982-86	4	62	4.8	299		Malik Sealy	St. John's	1988-92	4
Gerry McNamara	Syracuse	2002-06	4	64	4.7	299		Fuquan Edwin	Seton Hall	2010-13	3
Brandon Young	DePaul Villanova	2010-14 1985-89	4 4	72 64	4.1 4.6	296 295		Levell Sanders Alvin Williams	Seton Hall Villanova	1994-98 1993-97	4 4
Kenny Wilson Howard Eisley	Boston College	1900-09	4	70	4.0	293 294		Chris Mullin	St. John's	1993-97	4
Duane Woodward	Boston College	1994-98	4	69	4.2	293		Kellii Taylor	Pittsburgh	1996-00	4
		2008-12					•	,		1994-98	4
Jorgan Theodore	эетон пан		4	12	4.()	290	•	Duane Woodward	Boston College	1334-30	
Jordan Theodore Vonteego Cummings	Seton Hall Pittsburgh	1995-99	4 4	72 62	4.0 4.6	290 290		Duane Woodward	Boston College	1994-90	7
Vonteego Cummings John Celestand	Pittsburgh Villanova									1994-90	7
Vonteego Cummings	Pittsburgh	1995-99	4	62	4.6	290		STEALS AVE	RAGE		
Vonteego Cummings	Pittsburgh Villanova	1995-99	4	62	4.6	290		STEALS AVE	RAGE SCHOOL	CAREER	YRS.
Vonteego Cummings John Celestand	Pittsburgh Villanova	1995-99	4	62	4.6	290		STEALS AVE NAME Mike Moses	RAGE SCHOOL St. John's	<b>CAREER</b> 1983-85	<b>YRS.</b> 2
Vonteego Cummings John Celestand  ASSISTS AV	Pittsburgh Villanova <b>ERAGE</b>	1995-99 1995-99	4	62 70	4.6 4.1	290 290		STEALS AVE NAME Mike Moses Allen Iverson	RAGE SCHOOL St. John's Georgetown	<b>CAREER</b> 1983-85 1994-96	YRS. 2 2
Vonteego Cummings John Celestand  ASSISTS AV NAME  Marcus Williams Sherman Douglas	Pittsburgh Villanova  ERAGE SCHOOL Connecticut Syracuse	1995-99 1995-99 <b>CAREER</b> 2003-06 1985-89	4 4 YRS. 3 4	62 70 <b>GP</b> 34 61	4.6 4.1 <b>ASSIST.</b> 276 426	290 290 <b>AVG.</b> 8.1 7.0		STEALS AVE NAME Mike Moses Allen Iverson John Linehan	RAGE SCHOOL St. John's Georgetown Providence	<b>CAREER</b> 1983-85 1994-96 1997-02	YRS. 2 2 4
Vonteego Cummings John Celestand  ASSISTS AV NAME  Marcus Williams Sherman Douglas God Shammgod	Pittsburgh Villanova  ERAGE SCHOOL Connecticut Syracuse Providence	1995-99 1995-99 <b>CAREER</b> 2003-06 1985-89 1995-97	4 4 <b>YRS.</b> 3 4 2	62 70 <b>GP</b> 34 61 35	4.6 4.1 <b>ASSIST.</b> 276 426 241	290 290 <b>AVG.</b> 8.1 7.0 6.9		STEALS AVE NAME Mike Moses Allen Iverson	SCHOOL St. John's Georgetown Providence Providence	CAREER 1983-85 1994-96 1997-02 1987-91	YRS. 2 2 4 4 4
Vonteego Cummings John Celestand <b>ASSISTS AV</b> NAME  Marcus Williams Sherman Douglas God Shammgod Dwayne Washington	Pittsburgh Villanova  ERAGE SCHOOL Connecticut Syracuse Providence Syracuse	1995-99 1995-99 <b>CAREER</b> 2003-06 1985-89 1995-97 1983-86	4 4 YRS. 3 4 2 3	62 70 <b>GP</b> 34 61 35 48	4.6 4.1 <b>ASSIST.</b> 276 426 241 317	290 290 <b>AVG.</b> 8.1 7.0 6.9 6.6		STEALS AVE NAME Mike Moses Allen Iverson John Linehan Eric Murdock	RAGE SCHOOL St. John's Georgetown Providence	<b>CAREER</b> 1983-85 1994-96 1997-02	YRS. 2 2 4
Vonteego Cummings John Celestand <b>ASSISTS AV</b> NAME  Marcus Williams Sherman Douglas God Shammgod Dwayne Washington Chris Thomas	Pittsburgh Villanova  ERAGE SCHOOL Connecticut Syracuse Providence Syracuse Notre Dame	1995-99 1995-99 <b>CAREER</b> 2003-06 1985-89 1995-97 1983-86 2001-05	4 4 4 <b>YRS.</b> 3 4 2 3 4	62 70 <b>GP</b> 34 61 35 48 64	4.6 4.1 <b>ASSIST.</b> 276 426 241 317 413	290 290 <b>AVG.</b> 8.1 7.0 6.9 6.6 6.4		STEALS AVE NAME Mike Moses Allen Iverson John Linehan Eric Murdock Marcus Hatten	SCHOOL St. John's Georgetown Providence Providence St. John's	CAREER 1983-85 1994-96 1997-02 1987-91 2001-03	YRS. 2 2 4 4 2
Vonteego Cummings John Celestand <b>ASSISTS AV</b> NAME  Marcus Williams Sherman Douglas God Shammgod Dwayne Washington Chris Thomas Vincent Council	Pittsburgh Villanova  ERAGE SCHOOL Connecticut Syracuse Providence Syracuse Notre Dame Providence	1995-99 1995-99 CAREER 2003-06 1985-89 1995-97 1983-86 2001-05 2009-13	4 4 4 <b>YRS.</b> 3 4 2 3 4 4	62 70 <b>GP</b> 34 61 35 48 64 71	4.6 4.1 <b>ASSIST.</b> 276 426 241 317 413 454	290 290 <b>AVG.</b> 8.1 7.0 6.9 6.6 6.4 6.4		STEALS AVE NAME Mike Moses Allen Iverson John Linehan Eric Murdock Marcus Hatten Michael Adams	SCHOOL St. John's Georgetown Providence Providence St. John's Boston College	CAREER 1983-85 1994-96 1997-02 1987-91 2001-03 1981-85	YRS. 2 2 4 4 2 4
Vonteego Cummings John Celestand  ASSISTS AV NAME Marcus Williams Sherman Douglas God Shammgod Dwayne Washington Chris Thomas Vincent Council Abdul Abdullah	Pittsburgh Villanova  ERAGE SCHOOL Connecticut Syracuse Providence Syracuse Notre Dame Providence Providence	1995-99 1995-99 CAREER 2003-06 1985-89 1995-97 1983-86 2001-05 2009-13 1992-94	4 4 4 <b>YRS.</b> 3 4 2 3 4 4 2	62 70 <b>GP</b> 34 61 35 48 64 71 35	4.6 4.1 <b>ASSIST.</b> 276 426 241 317 413 454 213	290 290 <b>AVG.</b> 8.1 7.0 6.9 6.6 6.4 6.4 6.1		STEALS AVE NAME Mike Moses Allen Iverson John Linehan Eric Murdock Marcus Hatten Michael Adams Kevin Braswell	SCHOOL St. John's Georgetown Providence Providence St. John's Boston College Georgetown Pittsburgh Syracuse	CAREER 1983-85 1994-96 1997-02 1987-91 2001-03 1981-85 1998-02 1991-96 1996-00	YRS. 2 2 4 4 4 4 4 4
Vonteego Cummings John Celestand  ASSISTS AV NAME Marcus Williams Sherman Douglas God Shammgod Dwayne Washington Chris Thomas Vincent Council Abdul Abdullah Sean Miller	Pittsburgh Villanova  ERAGE SCHOOL Connecticut Syracuse Providence Syracuse Notre Dame Providence Providence Providence Pittsburgh	1995-99 1995-99 1995-99 <b>CAREER</b> 2003-06 1985-89 1995-97 1983-86 2001-05 2009-13 1992-94 1987-92	4 4 4 <b>YRS.</b> 3 4 2 3 4 4 2 4	62 70 <b>GP</b> 34 61 35 48 64 71 35 66	4.6 4.1 <b>ASSIST.</b> 276 426 241 317 413 454 213 401	290 290 <b>AVG.</b> 8.1 7.0 6.9 6.6 6.4 6.4 6.1 6.0		NAME Nike Moses Allen Iverson John Linehan Eric Murdock Marcus Hatten Michael Adams Kevin Braswell Jerry McCullough Jason Hart Kellii Taylor	RAGE SCHOOL St. John's Georgetown Providence Providence St. John's Boston College Georgetown Pittsburgh Syracuse Pittsburgh	CAREER 1983-85 1994-96 1997-02 1987-91 2001-03 1981-85 1998-02 1991-96 1996-00	YRS. 2 2 4 4 4 4 4 4
Vonteego Cummings John Celestand  ASSISTS AV NAME  Marcus Williams Sherman Douglas God Shammgod Dwayne Washington Chris Thomas Vincent Council Abdul Abdullah Sean Miller Dee Davis	Pittsburgh Villanova  ERAGE SCHOOL Connecticut Syracuse Providence Syracuse Notre Dame Providence Providence Providence Providence Providence Pittsburgh Xavier	1995-99 1995-99 1995-99 <b>CAREER</b> 2003-06 1985-89 1995-97 1983-86 2001-05 2009-13 1992-94 1987-92 2013-15	4 4 4 <b>YRS.</b> 3 4 2 3 4 4 2	62 70 <b>GP</b> 34 61 35 48 64 71 35	4.6 4.1 <b>ASSIST.</b> 276 426 241 317 413 454 213 401 213	290 290 8.1 7.0 6.9 6.6 6.4 6.4 6.1 6.0 5.9		NAME Mike Moses Allen Iverson John Linehan Eric Murdock Marcus Hatten Michael Adams Kevin Braswell Jerry McCullough Jason Hart Kellii Taylor Brandin Knight	SCHOOL St. John's Georgetown Providence Providence St. John's Boston College Georgetown Pittsburgh Syracuse Pittsburgh Pittsburgh	CAREER 1983-85 1994-96 1997-02 1987-91 2001-03 1981-85 1998-02 1991-96 1996-00 1996-00 1999-03	YRS. 2 2 4 4 4 4 4 4
Vonteego Cummings John Celestand  ASSISTS AV NAME  Marcus Williams Sherman Douglas God Shammgod Dwayne Washington Chris Thomas Vincent Council Abdul Abdullah Sean Miller Dee Davis Brandin Knight	Pittsburgh Villanova  ERAGE SCHOOL Connecticut Syracuse Providence Syracuse Notre Dame Providence P	1995-99 1995-99 1995-99 <b>CAREER</b> 2003-06 1985-89 1995-97 1983-86 2001-05 2009-13 1992-94 1987-92 2013-15 1999-03	4 4 4 2 4 2 4 4	62 70 <b>GP</b> 34 61 35 48 64 71 35 66 36 64	4.6 4.1 <b>ASSIST.</b> 276 426 241 317 413 454 213 401 213 375	290 290 8.1 7.0 6.9 6.6 6.4 6.4 6.1 6.0 5.9 5.9		STEALS AVE NAME Mike Moses Allen Iverson John Linehan Eric Murdock Marcus Hatten Michael Adams Kevin Braswell Jerry McCullough Jason Hart Kellii Taylor Brandin Knight Troy Bell	SCHOOL St. John's Georgetown Providence Providence St. John's Boston College Georgetown Pittsburgh Syracuse Pittsburgh Pittsburgh Boston College	CAREER 1983-85 1994-96 1997-02 1987-91 2001-03 1981-85 1998-02 1991-96 1996-00 1996-00 1999-03 1999-03	YRS. 2 4 4 4 4 4 4 4
Vonteego Cummings John Celestand  ASSISTS AV NAME  Marcus Williams Sherman Douglas God Shammgod Dwayne Washington Chris Thomas Vincent Council Abdul Abdullah Sean Miller Dee Davis	Pittsburgh Villanova  ERAGE SCHOOL Connecticut Syracuse Providence Syracuse Notre Dame Providence Providence Providence Providence Providence Pittsburgh Xavier	1995-99 1995-99 1995-99 <b>CAREER</b> 2003-06 1985-89 1995-97 1983-86 2001-05 2009-13 1992-94 1987-92 2013-15	4 4 4 YRS. 3 4 4 2 4 4 4 4	62 70 <b>GP</b> 34 61 35 48 64 71 35 66 36	4.6 4.1 <b>ASSIST.</b> 276 426 241 317 413 454 213 401 213	290 290 8.1 7.0 6.9 6.6 6.4 6.4 6.1 6.0 5.9		STEALS AVE NAME Mike Moses Allen Iverson John Linehan Eric Murdock Marcus Hatten Michael Adams Kevin Braswell Jerry McCullough Jason Hart Kellii Taylor Brandin Knight Troy Bell Scott Burrell	RAGE SCHOOL St. John's Georgetown Providence Providence St. John's Boston College Georgetown Pittsburgh Syracuse Pittsburgh Pittsburgh Boston College Connecticut	CAREER 1983-85 1994-96 1997-02 1987-91 2001-03 1981-85 1998-02 1991-96 1996-00 1996-00 1999-03 1999-03 1989-93	YRS. 2 4 4 4 4 4 4 4
Vonteego Cummings John Celestand  ASSISTS AV NAME Marcus Williams Sherman Douglas God Shammgod Dwayne Washington Chris Thomas Vincent Council Abdul Abdullah Sean Miller Dee Davis Brandin Knight Shaheen Holloway	Pittsburgh Villanova  ERAGE SCHOOL Connecticut Syracuse Providence Syracuse Notre Dame Providence Providence Providence Providence Pittsburgh Xavier Pittsburgh Seton Hall	1995-99 1995-99 1995-99 CAREER 2003-06 1985-89 1995-97 1983-86 2001-05 2009-13 1992-94 1987-92 2013-15 1999-03 1996-00	4 4 4 2 4 2 4 4	62 70 <b>GP</b> 34 61 35 48 64 71 35 66 36 64 68	4.6 4.1 <b>ASSIST.</b> 276 426 241 317 413 454 213 401 213 375 398	290 290 8.1 7.0 6.9 6.6 6.4 6.4 6.1 6.0 5.9 5.9 5.9		STEALS AVE NAME Mike Moses Allen Iverson John Linehan Eric Murdock Marcus Hatten Michael Adams Kevin Braswell Jerry McCullough Jason Hart Kellii Taylor Brandin Knight Troy Bell Scott Burrell Kerry Kittles	RAGE SCHOOL St. John's Georgetown Providence Providence St. John's Boston College Georgetown Pittsburgh Syracuse Pittsburgh Pittsburgh Boston College Connecticut Villanova	CAREER 1983-85 1994-96 1997-02 1987-91 2001-03 1981-85 1998-02 1991-96 1996-00 1996-00 1999-03 1999-03 1989-93 1992-96	YRS. 2 4 4 4 4 4 4 4 4
Vonteego Cummings John Celestand  ASSISTS AV NAME Marcus Williams Sherman Douglas God Shammgod Dwayne Washington Chris Thomas Vincent Council Abdul Abdullah Sean Miller Dee Davis Brandin Knight Shaheen Holloway Doron Sheffer	Pittsburgh Villanova  ERAGE SCHOOL Connecticut Syracuse Providence Syracuse Notre Dame Providence Providence Providence Pittsburgh Xavier Pittsburgh Seton Hall Connecticut	1995-99 1995-99 1995-99 2003-06 1985-89 1995-97 1983-86 2001-05 2009-13 1992-94 1987-92 2013-15 1999-03 1996-00 1993-96	4 4 4 2 3 4 4 2 4 4 3 3	62 70 <b>GP</b> 34 61 35 48 64 71 35 66 36 64 68 54	4.6 4.1 276 426 241 317 413 454 213 401 213 375 398 306	290 290 8.1 7.0 6.9 6.6 6.4 6.4 6.1 6.0 5.9 5.9 5.9 5.9		STEALS AVE NAME Mike Moses Allen Iverson John Linehan Eric Murdock Marcus Hatten Michael Adams Kevin Braswell Jerry McCullough Jason Hart Kellii Taylor Brandin Knight Troy Bell Scott Burrell Kerry Kittles Dwayne Washington	RAGE SCHOOL St. John's Georgetown Providence Providence St. John's Boston College Georgetown Pittsburgh Syracuse Pittsburgh Boston College Connecticut Villanova Syracuse	CAREER 1983-85 1994-96 1997-02 1987-91 2001-03 1981-85 1998-02 1991-96 1996-00 1996-00 1999-03 1999-03 1989-93 1992-96 1983-86	YRS. 2 4 4 4 4 4 4 4 4 3
Vonteego Cummings John Celestand  ASSISTS AV NAME Marcus Williams Sherman Douglas God Shammgod Dwayne Washington Chris Thomas Vincent Council Abdul Abdullah Sean Miller Dee Davis Brandin Knight Shaheen Holloway Doron Sheffer Stewart Granger	Pittsburgh Villanova  ERAGE SCHOOL Connecticut Syracuse Providence Syracuse Notre Dame Providence Providence Providence Pittsburgh Xavier Pittsburgh Seton Hall Connecticut Villanova	1995-99 1995-99 1995-99 1995-97 1983-86 2001-05 2009-13 1992-94 1987-92 2013-15 1999-03 1996-00 1993-96 1980-83	4 4 4 2 4 4 4 3 3 3 2 4	62 70 <b>GP</b> 34 61 35 48 64 71 35 66 36 64 44 36 70	4.6 4.1 276 426 241 317 413 454 213 401 213 375 398 306 250 203 389	290 290 290 8.1 7.0 6.9 6.6 6.4 6.4 6.1 6.0 5.9 5.9 5.9 5.7 5.7		STEALS AVE NAME Mike Moses Allen Iverson John Linehan Eric Murdock Marcus Hatten Michael Adams Kevin Braswell Jerry McCullough Jason Hart Kellii Taylor Brandin Knight Troy Bell Scott Burrell Kerry Kittles Dwayne Washington Eddie Moss	RAGE SCHOOL St. John's Georgetown Providence Providence St. John's Boston College Georgetown Pittsburgh Syracuse Pittsburgh Pittsburgh Boston College Connecticut Villanova Syracuse Syracuse	CAREER 1983-85 1994-96 1997-02 1987-91 2001-03 1981-85 1998-02 1991-96 1996-00 1996-00 1999-03 1989-03 1989-93 1982-96 1983-86 1979-81	YRS. 2 4 4 4 4 4 4 4 4 3 2
Vonteego Cummings John Celestand  ASSISTS AV NAME  Marcus Williams Sherman Douglas God Shammgod Dwayne Washington Chris Thomas Vincent Council Abdul Abdullah Sean Miller Dee Davis Brandin Knight Shaheen Holloway Doron Sheffer Stewart Granger Jerian Grant Jason Hart Billy Culbertson	Pittsburgh Villanova  ERAGE SCHOOL Connecticut Syracuse Providence Syracuse Notre Dame Providence Providence Providence Providence Providence Pittsburgh Xavier Pittsburgh Seton Hall Connecticut Villanova Notre Dame Syracuse Pittsburgh	1995-99 1995-99 1995-99 1995-99 1995-97 1983-86 2001-05 2009-13 1992-94 1987-92 2013-15 1999-03 1996-00 1993-96 1980-83 2011-13 1996-00 1982-84	4 4 4 2 4 4 3 3 2 4 4 2	62 70 <b>GP</b> 34 61 35 48 64 71 35 66 36 64 44 36 70 32	4.6 4.1 276 426 241 317 413 454 213 375 398 306 250 203 389 178	290 290 8.1 7.0 6.9 6.6 6.4 6.4 6.1 6.0 5.9 5.9 5.9 5.7 5.6 5.6 5.6		NAME Mike Moses Allen Iverson John Linehan Eric Murdock Marcus Hatten Michael Adams Kevin Braswell Jerry McCullough Jason Hart Kellii Taylor Brandin Knight Troy Bell Scott Burrell Kerry Kittles Dwayne Washington Eddie Moss Dan Callandrillo	RAGE SCHOOL St. John's Georgetown Providence Providence St. John's Boston College Georgetown Pittsburgh Syracuse Pittsburgh Pittsburgh Boston College Connecticut Villanova Syracuse Syracuse Seton Hall	CAREER 1983-85 1994-96 1997-02 1987-91 2001-03 1981-85 1998-02 1991-96 1996-00 1996-00 1999-03 1999-03 1999-03 1999-81 1979-81	YRS. 2 4 4 4 4 4 4 4 3 2 3
Vonteego Cummings John Celestand  ASSISTS AV NAME Marcus Williams Sherman Douglas God Shammgod Dwayne Washington Chris Thomas Vincent Council Abdul Abdullah Sean Miller Dee Davis Brandin Knight Shaheen Holloway Doron Sheffer Stewart Granger Jerian Grant Jason Hart Billy Culbertson Tory Jackson	Pittsburgh Villanova  ERAGE SCHOOL Connecticut Syracuse Providence Syracuse Notre Dame Providence Providence Providence Providence Pittsburgh Xavier Pittsburgh Seton Hall Connecticut Villanova Notre Dame Syracuse Pittsburgh Notre Dame	1995-99 1995-99 1995-99 1995-97 1983-86 2001-05 2009-13 1992-94 1987-92 2013-15 1999-03 1996-00 1993-96 1980-83 2011-13 1996-00 1982-84 2006-10	4 4 4 2 4 4 3 3 2 4 4 2 4 4 4 4 4 4 4 4	GP 34 61 35 66 36 64 68 54 44 36 70 32 70	4.6 4.1 276 426 241 317 413 454 213 401 213 375 398 306 250 203 389 178 392	290 290 290 8.1 7.0 6.9 6.6 6.4 6.4 6.1 6.0 5.9 5.9 5.9 5.7 5.7 5.6 5.6 5.6		STEALS AVE NAME Mike Moses Allen Iverson John Linehan Eric Murdock Marcus Hatten Michael Adams Kevin Braswell Jerry McCullough Jason Hart Kellii Taylor Brandin Knight Troy Bell Scott Burrell Kerry Kittles Dwayne Washington Eddie Moss Dan Callandrillo Paul Gause	ERAGE SCHOOL St. John's Georgetown Providence Providence St. John's Boston College Georgetown Pittsburgh Syracuse Pittsburgh Boston College Connecticut Villanova Syracuse Syracuse Seton Hall Seton Hall	CAREER 1983-85 1994-96 1997-02 1987-91 2001-03 1981-85 1998-02 1991-96 1996-00 1996-00 1999-03 1999-03 1999-03 1999-981 1979-81 1979-82 2005-09	YRS. 2 4 4 4 4 4 4 4 4 3 2
Vonteego Cummings John Celestand  ASSISTS AV NAME  Marcus Williams Sherman Douglas God Shammgod Dwayne Washington Chris Thomas Vincent Council Abdul Abdullah Sean Miller Dee Davis Brandin Knight Shaheen Holloway Doron Sheffer Stewart Granger Jerian Grant Jason Hart Billy Culbertson Tory Jackson Anthony Collins	Pittsburgh Villanova  ERAGE SCHOOL Connecticut Syracuse Providence Syracuse Notre Dame Providence Providence Providence Pittsburgh Xavier Pittsburgh Seton Hall Connecticut Villanova Notre Dame Syracuse Pittsburgh Notre Dame USF	1995-99 1995-99 1995-99 1995-97 1983-86 2001-05 2009-13 1992-94 1987-92 2013-15 1999-03 1996-00 1993-96 1980-83 2011-13 1996-00 1982-84 2006-10 2011-13	4 4 4 2 4 4 3 3 2 4 4 2 4 4 2	GP 34 61 35 48 64 71 35 66 36 64 44 44 36 70 32 70 36	4.6 4.1 276 426 241 317 413 454 213 401 213 375 398 306 250 203 389 178 392 198	290 290 290 8.1 7.0 6.9 6.6 6.4 6.4 6.1 6.0 5.9 5.9 5.7 5.7 5.6 5.6 5.6 5.6 5.5		NAME Mike Moses Allen Iverson John Linehan Eric Murdock Marcus Hatten Michael Adams Kevin Braswell Jerry McCullough Jason Hart Kellii Taylor Brandin Knight Troy Bell Scott Burrell Kerry Kittles Dwayne Washington Eddie Moss Dan Callandrillo	RAGE SCHOOL St. John's Georgetown Providence Providence St. John's Boston College Georgetown Pittsburgh Syracuse Pittsburgh Pittsburgh Boston College Connecticut Villanova Syracuse Syracuse Seton Hall	CAREER 1983-85 1994-96 1997-02 1987-91 2001-03 1981-85 1998-02 1991-96 1996-00 1996-00 1999-03 1999-03 1999-03 1999-81 1979-81	YRS. 2 2 4 4 4 4 4 4 4 4 4 4 3 2 3 4 4
Vonteego Cummings John Celestand  ASSISTS AV NAME  Marcus Williams Sherman Douglas God Shammgod Dwayne Washington Chris Thomas Vincent Council Abdul Abdullah Sean Miller Dee Davis Brandin Knight Shaheen Holloway Doron Sheffer Stewart Granger Jerian Grant Jason Hart Billy Culbertson Tory Jackson Anthony Collins Kevin Braswell	Pittsburgh Villanova  ERAGE SCHOOL Connecticut Syracuse Providence Syracuse Notre Dame Providence Providence Providence Providence Pittsburgh Xavier Pittsburgh Seton Hall Connecticut Villanova Notre Dame Syracuse Pittsburgh Notre Dame USF Georgetown	1995-99 1995-99 1995-99 1995-97 1983-86 2001-05 2009-13 1992-94 1987-92 2013-15 1996-00 1993-96 1980-83 2011-13 1996-00 1982-84 2006-10 2011-13 1998-02	YRS. 3 4 2 3 4 4 2 4 4 2 4 4 2 4 4 3 3 2 4 4 2 4	GP 34 61 35 66 64 64 36 70 32 70 36 66	4.6 4.1 276 426 241 317 413 454 213 401 213 375 398 306 250 203 389 178 392 198 363	290 290 290 8.1 7.0 6.9 6.6 6.4 6.4 6.1 6.0 5.9 5.9 5.7 5.7 5.6 5.6 5.6 5.5 5.5		STEALS AVE NAME Mike Moses Allen Iverson John Linehan Eric Murdock Marcus Hatten Michael Adams Kevin Braswell Jerry McCullough Jason Hart Kellii Taylor Brandin Knight Troy Bell Scott Burrell Kerry Kittles Dwayne Washington Eddie Moss Dan Callandrillo Paul Gause Fuquan Edwin	RAGE SCHOOL St. John's Georgetown Providence Providence St. John's Boston College Georgetown Pittsburgh Syracuse Pittsburgh Pittsburgh Boston College Connecticut Villanova Syracuse Syracuse Syracuse Seton Hall Seton Hall	CAREER 1983-85 1994-96 1997-02 1987-91 2001-03 1981-85 1998-02 1991-96 1996-00 1999-03 1999-03 1999-03 1999-93 1992-96 1983-86 1979-81 1979-82 2005-09 2010-14	YRS. 2 4 4 4 4 4 4 4 4 4 4 4 4 4 4 4 4 4 4
Vonteego Cummings John Celestand  ASSISTS AV NAME  Marcus Williams Sherman Douglas God Shammgod Dwayne Washington Chris Thomas Vincent Council Abdul Abdullah Sean Miller Dee Davis Brandin Knight Shaheen Holloway Doron Sheffer Stewart Granger Jerian Grant Jason Hart Billy Culbertson Tory Jackson Anthony Collins Kevin Braswell Eddie Moss	Pittsburgh Villanova  ERAGE SCHOOL Connecticut Syracuse Providence Syracuse Notre Dame Providence Providence Providence Providence Protidence Pittsburgh Xavier Pittsburgh Seton Hall Connecticut Villanova Notre Dame Syracuse Pittsburgh Notre Dame USF Georgetown Syracuse	1995-99 1995-99 1995-99 1995-99 1995-97 1983-86 2001-05 2009-13 1992-94 1987-92 2013-15 1999-03 1996-00 1993-96 1980-83 2011-13 1996-00 1982-84 2006-10 2011-13 1998-02 1998-02	YRS. 3 4 2 3 4 4 2 4 4 2 4 4 2 4 2 4 2 4 2 4	GP 344 61 35 48 64 71 35 66 36 64 44 36 70 32 70 666 20	4.6 4.1 276 426 241 317 413 454 213 375 398 306 250 203 389 178 392 198 363 108	290 290 290 8.1 7.0 6.9 6.6 6.4 6.1 6.0 5.9 5.9 5.7 5.7 5.6 5.6 5.6 5.5 5.5 5.5		STEALS AVE NAME Mike Moses Allen Iverson John Linehan Eric Murdock Marcus Hatten Michael Adams Kevin Braswell Jerry McCullough Jason Hart Kellii Taylor Brandin Knight Troy Bell Scott Burrell Kerry Kittles Dwayne Washington Eddie Moss Dan Callandrillo Paul Gause Fuquan Edwin Damian Owens	RAGE SCHOOL St. John's Georgetown Providence Providence St. John's Boston College Georgetown Pittsburgh Syracuse Pittsburgh Boston College Connecticut Villanova Syracuse Syracuse Seton Hall Seton Hall Seton Hall West Virginia	CAREER 1983-85 1994-96 1997-02 1987-91 2001-03 1981-85 1998-02 1991-96 1996-00 1999-03 1999-03 1999-03 1999-98 1997-81 1979-82 2005-09 2010-14	YRS. 2 4 4 4 4 4 4 4 4 3 2 3 4 4 3
Vonteego Cummings John Celestand  ASSISTS AV NAME  Marcus Williams Sherman Douglas God Shammgod Dwayne Washington Chris Thomas Vincent Council Abdul Abdullah Sean Miller Dee Davis Brandin Knight Shaheen Holloway Doron Sheffer Stewart Granger Jerian Grant Jason Hart Billy Culbertson Tory Jackson Anthony Collins Kevin Braswell Eddie Moss Taliek Brown	Pittsburgh Villanova  ERAGE SCHOOL Connecticut Syracuse Providence Syracuse Notre Dame Providence Providence Providence Providence Pittsburgh Xavier Pittsburgh Seton Hall Connecticut Villanova Notre Dame Syracuse Pittsburgh Notre Dame USF Georgetown Syracuse Connecticut	1995-99 1995-99 1995-99 1995-99 1995-97 1983-86 2001-05 2009-13 1992-94 1987-92 2013-15 1999-03 1996-00 1993-96 1980-83 2011-13 1996-00 1982-84 2006-10 2011-13 1998-02 1979-81 2000-04	YRS. 3 4 2 3 4 4 2 4 4 3 3 2 4 2 4 2 4 2 4	GP 344 61 35 48 644 71 35 66 636 64 44 44 44 44 68 66 66 66 66 66 66 66 66 66 66	4.6 4.1 276 426 241 317 413 454 213 375 398 306 250 203 389 178 392 198 363 108 315	290 290 290 8.1 7.0 6.9 6.6 6.4 6.4 6.1 6.0 5.9 5.9 5.7 5.6 5.6 5.6 5.6 5.5 5.5 5.4 5.3		STEALS AVE NAME Mike Moses Allen Iverson John Linehan Eric Murdock Marcus Hatten Michael Adams Kevin Braswell Jerry McCullough Jason Hart Kellii Taylor Brandin Knight Troy Bell Scott Burrell Kerry Kittles Dwayne Washington Eddie Moss Dan Callandrillo Paul Gause Fuquan Edwin Damian Owens Jerel McNeal Billy Owens Marvis 'Bootsy'	ERAGE SCHOOL St. John's Georgetown Providence Providence St. John's Boston College Georgetown Pittsburgh Syracuse Pittsburgh Boston College Connecticut Villanova Syracuse Syracuse Seton Hall Seton Hall Seton Hall West Virginia Marquette Syracuse	CAREER 1983-85 1994-96 1997-02 1987-91 2001-03 1981-85 1998-02 1991-96 1996-00 1996-00 1999-03 1999-03 1989-93 1999-98 1983-86 1979-81 1979-82 2005-09 2010-14 1995-98 2005-09 1988-91	YRS. 2 4 4 4 4 4 4 4 4 3 2 3 4 4 3 4 3
Vonteego Cummings John Celestand  ASSISTS AV NAME  Marcus Williams Sherman Douglas God Shammgod Dwayne Washington Chris Thomas Vincent Council Abdul Abdullah Sean Miller Dee Davis Brandin Knight Shaheen Holloway Doron Sheffer Stewart Granger Jerian Grant Jason Hart Billy Culbertson Tory Jackson Anthony Collins Kevin Braswell Eddie Moss Taliek Brown Joey Brown	Pittsburgh Villanova  ERAGE SCHOOL Connecticut Syracuse Providence Syracuse Notre Dame Providence Providence Providence Providence Providence Pittsburgh Xavier Pittsburgh Seton Hall Connecticut Villanova Notre Dame Syracuse Pittsburgh Notre Dame USF Georgetown Syracuse Connecticut Georgetown	1995-99 1995-99 1995-99 1995-99 1995-97 1983-86 2001-05 2009-13 1992-94 1987-92 2013-15 1999-03 1996-00 1993-96 1980-83 2011-13 1996-00 1982-84 2006-10 2011-13 1998-02 1979-81 2000-04 1990-94	YRS. 3 4 2 3 4 4 2 4 4 2 4 4 2 4 4 2 4 4 2 4 4 2 4 4 4 2 4 4 4 4 4 4 4 4 4 4 4 4 4	GP 34 61 35 48 64 71 35 66 64 68 54 44 44 36 66 66 66 66 66 66 66 66 66 66 66 66	4.6 4.1 276 426 241 317 413 454 213 375 398 306 250 203 389 178 392 198 363 108 315 364	290 290 290 8.1 7.0 6.9 6.6 6.4 6.4 6.1 6.0 5.9 5.9 5.7 5.6 5.6 5.6 5.6 5.5 5.5 5.4 5.3		STEALS AVE NAME Mike Moses Allen Iverson John Linehan Eric Murdock Marcus Hatten Michael Adams Kevin Braswell Jerry McCullough Jason Hart Kellii Taylor Brandin Knight Troy Bell Scott Burrell Kerry Kittles Dwayne Washington Eddie Moss Dan Callandrillo Paul Gause Fuquan Edwin Damian Owens Jerel McNeal Billy Owens Marvis 'Bootsy' Thornton	RAGE SCHOOL St. John's Georgetown Providence Providence St. John's Boston College Georgetown Pittsburgh Syracuse Pittsburgh Boston College Connecticut Villanova Syracuse Syracuse Syracuse Seton Hall Seton Hall Seton Hall West Virginia Marquette Syracuse St. John's	CAREER 1983-85 1994-96 1997-02 1987-91 2001-03 1981-85 1998-02 1991-96 1996-00 1996-00 1999-03 1999-03 1999-03 1999-96 1983-86 1979-81 1979-82 2005-09 2010-14 1995-98 2005-09 1988-91	YRS. 2 4 4 4 4 4 4 4 3 2 3 4 4 3 2 3 4 3
Vonteego Cummings John Celestand  ASSISTS AV NAME  Marcus Williams Sherman Douglas God Shammgod Dwayne Washington Chris Thomas Vincent Council Abdul Abdullah Sean Miller Dee Davis Brandin Knight Shaheen Holloway Doron Sheffer Stewart Granger Jerian Grant Jason Hart Billy Culbertson Tory Jackson Anthony Collins Kevin Braswell Eddie Moss Taliek Brown Joey Brown Mark Jackson	Pittsburgh Villanova  ERAGE SCHOOL Connecticut Syracuse Providence Syracuse Notre Dame Providence Providence Providence Pittsburgh Xavier Pittsburgh Seton Hall Connecticut Villanova Notre Dame Syracuse Pittsburgh Notre Dame USF Georgetown Syracuse Connecticut Georgetown St. John's	1995-99 1995-99 1995-99 1995-99 1995-97 1983-86 2001-05 2009-13 1992-94 1987-92 2013-15 1999-03 1996-00 1993-96 1980-83 2011-13 1996-00 1982-84 2006-10 2011-13 1998-02 1979-81 2000-04 1990-94 1983-87	YRS. 3 4 2 3 4 4 2 4 4 2 4 4 2 4 4 2 4 4 4 4	GP 34 61 35 66 64 68 54 44 36 66 20 66 69 64	4.6 4.1 276 426 241 317 413 454 213 401 213 375 398 306 250 203 389 178 392 198 363 108 315 364 342	290 290 290 8.1 7.0 6.9 6.6 6.4 6.4 6.1 6.0 5.9 5.9 5.7 5.6 5.6 5.6 5.6 5.5 5.5 5.5 5.3		STEALS AVE NAME Mike Moses Allen Iverson John Linehan Eric Murdock Marcus Hatten Michael Adams Kevin Braswell Jerry McCullough Jason Hart Kellii Taylor Brandin Knight Troy Bell Scott Burrell Kerry Kittles Dwayne Washington Eddie Moss Dan Callandrillo Paul Gause Fuquan Edwin Damian Owens Jerel McNeal Billy Owens Marvis 'Bootsy' Thornton God Shammgod	RAGE SCHOOL St. John's Georgetown Providence Providence St. John's Boston College Georgetown Pittsburgh Syracuse Pittsburgh Boston College Connecticut Villanova Syracuse Syracuse Syracuse Seton Hall Seton Hall Seton Hall West Virginia Marquette Syracuse St. John's Providence	CAREER 1983-85 1994-96 1997-02 1987-91 2001-03 1981-85 1998-02 1991-96 1996-00 1999-03 1999-03 1999-03 1999-03 1999-96 1983-86 1979-81 1979-82 2005-09 2010-14 1995-98 2005-09 1988-91	YRS. 2 4 4 4 4 4 4 4 3 2 3 4 4 3 2 2 2 2
Vonteego Cummings John Celestand  ASSISTS AV NAME  Marcus Williams Sherman Douglas God Shammgod Dwayne Washington Chris Thomas Vincent Council Abdul Abdullah Sean Miller Dee Davis Brandin Knight Shaheen Holloway Doron Sheffer Stewart Granger Jerian Grant Jason Hart Billy Culbertson Tory Jackson Anthony Collins Kevin Braswell Eddie Moss Taliek Brown Joey Brown Mark Jackson Jerry McCullough	Pittsburgh Villanova  ERAGE SCHOOL Connecticut Syracuse Providence Syracuse Notre Dame Providence Providence Providence Pittsburgh Xavier Pittsburgh Seton Hall Connecticut Villanova Notre Dame Syracuse Pittsburgh Notre Dame USF Georgetown Syracuse Connecticut Georgetown St. John's Pittsburgh	1995-99 1995-99 1995-99 1995-97 1983-86 2001-05 2009-13 1992-94 1987-92 2013-15 1999-03 1996-00 1993-96 1980-83 2011-13 1996-00 1982-84 2006-10 2011-13 1998-02 1979-81 2000-04 1990-94 1983-87 1991-96	YRS. 3 4 2 3 4 4 2 4 4 2 4 4 2 4 4 4 4 4	GP 34 61 35 66 64 68 54 44 36 70 36 66 62 00 60 69 64 70	4.6 4.1 276 426 241 317 413 454 213 401 213 375 398 306 250 203 389 178 392 198 363 108 315 364 342 360	290 290 290 8.1 7.0 6.9 6.6 6.4 6.4 6.1 6.0 5.9 5.9 5.7 5.7 5.6 5.6 5.6 5.5 5.5 5.5 5.5 5.3 5.3 5.3		STEALS AVE NAME Mike Moses Allen Iverson John Linehan Eric Murdock Marcus Hatten Michael Adams Kevin Braswell Jerry McCullough Jason Hart Kellii Taylor Brandin Knight Troy Bell Scott Burrell Kerry Kittles Dwayne Washington Eddie Moss Dan Callandrillo Paul Gause Fuquan Edwin Damian Owens Jerel McNeal Billy Owens Marvis 'Bootsy' Thornton	RAGE SCHOOL St. John's Georgetown Providence Providence St. John's Boston College Georgetown Pittsburgh Syracuse Pittsburgh Boston College Connecticut Villanova Syracuse Syracuse Syracuse Seton Hall Seton Hall Seton Hall West Virginia Marquette Syracuse St. John's	CAREER 1983-85 1994-96 1997-02 1987-91 2001-03 1981-85 1998-02 1991-96 1996-00 1996-00 1999-03 1999-03 1999-03 1999-96 1983-86 1979-81 1979-82 2005-09 2010-14 1995-98 2005-09 1988-91	YRS. 2 4 4 4 4 4 4 4 3 2 3 4 4 3 2 3 4 3
Vonteego Cummings John Celestand  ASSISTS AV NAME  Marcus Williams Sherman Douglas God Shammgod Dwayne Washington Chris Thomas Vincent Council Abdul Abdullah Sean Miller Dee Davis Brandin Knight Shaheen Holloway Doron Sheffer Stewart Granger Jerian Grant Jason Hart Billy Culbertson Tory Jackson Anthony Collins Kevin Braswell Eddie Moss Taliek Brown Joey Brown Mark Jackson	Pittsburgh Villanova  ERAGE SCHOOL Connecticut Syracuse Providence Syracuse Notre Dame Providence Providence Providence Pittsburgh Xavier Pittsburgh Seton Hall Connecticut Villanova Notre Dame Syracuse Pittsburgh Notre Dame USF Georgetown Syracuse Connecticut Georgetown St. John's	1995-99 1995-99 1995-99 1995-99 1995-97 1983-86 2001-05 2009-13 1992-94 1987-92 2013-15 1999-03 1996-00 1993-96 1980-83 2011-13 1996-00 1982-84 2006-10 2011-13 1998-02 1979-81 2000-04 1990-94 1983-87	YRS. 3 4 2 3 4 4 2 4 4 2 4 4 2 4 4 2 4 4 4 4	GP 34 61 35 66 64 68 54 44 36 66 20 66 69 64	4.6 4.1 276 426 241 317 413 454 213 401 213 375 398 306 250 203 389 178 392 198 363 108 315 364 342	290 290 290 8.1 7.0 6.9 6.6 6.4 6.4 6.1 6.0 5.9 5.9 5.7 5.6 5.6 5.6 5.6 5.5 5.5 5.5 5.3		STEALS AVE NAME Mike Moses Allen Iverson John Linehan Eric Murdock Marcus Hatten Michael Adams Kevin Braswell Jerry McCullough Jason Hart Kellii Taylor Brandin Knight Troy Bell Scott Burrell Kerry Kittles Dwayne Washington Eddie Moss Dan Callandrillo Paul Gause Fuquan Edwin Damian Owens Jerel McNeal Billy Owens Marvis 'Bootsy' Thornton God Shammgod Jae Crowder	RAGE SCHOOL St. John's Georgetown Providence Providence St. John's Boston College Georgetown Pittsburgh Syracuse Pittsburgh Boston College Connecticut Villanova Syracuse Syracuse Seton Hall Seton Hall Seton Hall West Virginia Marquette Syracuse St. John's Providence Marquette	CAREER 1983-85 1994-96 1997-02 1987-91 2001-03 1981-85 1998-02 1991-96 1996-00 1999-03 1999-03 1999-03 1999-03 1999-96 1983-86 1979-81 1979-82 2005-09 2010-14 1995-98 2005-09 1988-91	YRS. 2 4 4 4 4 4 4 4 3 2 3 4 4 3 2 2 2 2
Vonteego Cummings John Celestand  ASSISTS AV NAME  Marcus Williams Sherman Douglas God Shammgod Dwayne Washington Chris Thomas Vincent Council Abdul Abdullah Sean Miller Dee Davis Brandin Knight Shaheen Holloway Doron Sheffer Stewart Granger Jerian Grant Jason Hart Billy Culbertson Tory Jackson Anthony Collins Kevin Braswell Eddie Moss Taliek Brown Joey Brown Mark Jackson Jerry McCullough	Pittsburgh Villanova  ERAGE SCHOOL Connecticut Syracuse Providence Syracuse Notre Dame Providence Providence Providence Providence Providence Protidence Pittsburgh Xavier Pittsburgh Seton Hall Connecticut Villanova Notre Dame Syracuse Pittsburgh Notre Dame USF Georgetown Syracuse Connecticut Georgetown St. John's Pittsburgh St. John's	1995-99 1995-99 1995-99 1995-97 1983-86 2001-05 2009-13 1992-94 1987-92 2013-15 1999-03 1996-00 1993-96 1980-83 2011-13 1996-00 1982-84 2006-10 2011-13 1998-02 1979-81 2000-04 1990-94 1983-87 1991-96	YRS. 3 4 2 3 4 4 2 4 4 2 4 4 2 4 4 4 4 4	GP 34 61 35 66 64 68 54 44 36 70 36 66 62 00 60 69 64 70	4.6 4.1 276 426 241 317 413 454 213 401 213 375 398 306 250 203 389 178 392 198 363 108 315 364 342 360	290 290 290 8.1 7.0 6.9 6.6 6.4 6.4 6.1 6.0 5.9 5.9 5.7 5.7 5.6 5.6 5.6 5.5 5.5 5.5 5.5 5.3 5.3 5.3		STEALS AVE NAME Mike Moses Allen Iverson John Linehan Eric Murdock Marcus Hatten Michael Adams Kevin Braswell Jerry McCullough Jason Hart Kellii Taylor Brandin Knight Troy Bell Scott Burrell Kerry Kittles Dwayne Washington Eddie Moss Dan Callandrillo Paul Gause Fuquan Edwin Damian Owens Jerel McNeal Billy Owens Marvis 'Bootsy' Thornton God Shammgod Jae Crowder	RAGE SCHOOL St. John's Georgetown Providence Providence St. John's Boston College Georgetown Pittsburgh Syracuse Pittsburgh Boston College Connecticut Villanova Syracuse Syracuse Seton Hall Seton Hall Seton Hall West Virginia Marquette Syracuse St. John's Providence Marquette	CAREER 1983-85 1994-96 1997-02 1987-91 2001-03 1981-85 1998-02 1991-96 1996-00 1999-03 1999-03 1999-03 1999-03 1999-03 1999-03 1999-03 1995-96 1983-86 1979-81 1979-82 2005-09 2010-14 1995-98 2005-09 1988-91	YRS. 2 4 4 4 4 4 4 4 4 3 2 3 4 4 3 2 2 2 2
Vonteego Cummings John Celestand  ASSISTS AV NAME  Marcus Williams Sherman Douglas God Shammgod Dwayne Washington Chris Thomas Vincent Council Abdul Abdullah Sean Miller Dee Davis Brandin Knight Shaheen Holloway Doron Sheffer Stewart Granger Jerian Grant Jason Hart Billy Culbertson Tory Jackson Anthony Collins Kevin Braswell Eddie Moss Taliek Brown Joey Brown Mark Jackson Jerry McCullough Jason Buchanan	Pittsburgh Villanova  ERAGE SCHOOL Connecticut Syracuse Providence Syracuse Notre Dame Providence Providence Providence Providence Providence Protidence Pittsburgh Xavier Pittsburgh Seton Hall Connecticut Villanova Notre Dame Syracuse Pittsburgh Notre Dame USF Georgetown Syracuse Connecticut Georgetown St. John's Pittsburgh St. John's	1995-99 1995-99 1995-99 1995-97 1983-86 2001-05 2009-13 1992-94 1987-92 2013-15 1999-03 1996-00 1993-96 1980-83 2011-13 1996-00 1982-84 2006-10 2011-13 1998-02 1979-81 2000-04 1990-94 1983-87 1991-96	YRS. 3 4 2 3 4 4 2 4 4 2 4 4 2 4 4 4 4 4	GP 34 61 35 66 64 68 54 44 36 70 36 66 62 00 60 69 64 70	4.6 4.1 276 426 241 317 413 454 213 401 213 375 398 306 250 203 389 178 392 198 363 108 315 364 342 360	290 290 290 8.1 7.0 6.9 6.6 6.4 6.4 6.1 6.0 5.9 5.9 5.7 5.7 5.6 5.6 5.6 5.5 5.5 5.5 5.5 5.3 5.3 5.3		STEALS AVE NAME Mike Moses Allen Iverson John Linehan Eric Murdock Marcus Hatten Michael Adams Kevin Braswell Jerry McCullough Jason Hart Kellii Taylor Brandin Knight Troy Bell Scott Burrell Kerry Kittles Dwayne Washington Eddie Moss Dan Callandrillo Paul Gause Fuquan Edwin Damian Owens Jerel McNeal Billy Owens Marvis 'Bootsy' Thornton God Shammgod Jae Crowder  One-year Player Nadav Henefeld	RAGE SCHOOL St. John's Georgetown Providence Providence St. John's Boston College Georgetown Pittsburgh Syracuse Pittsburgh Boston College Connecticut Villanova Syracuse Syracuse Seton Hall Seton Hall Seton Hall Seton Hall Seton Hall Seton Hall Syracuse St. John's Providence Marquette SC Connecticut	CAREER 1983-85 1994-96 1997-02 1987-91 2001-03 1981-85 1998-02 1991-96 1996-00 1996-00 1999-03 1999-03 1999-03 1999-93 1999-94 2005-09 2010-14 1995-98 2005-09 1988-91	YRS. 2 4 4 4 4 4 4 4 4 3 2 3 4 4 3 2 2 2 1
Vonteego Cummings John Celestand  ASSISTS AV NAME  Marcus Williams Sherman Douglas God Shammgod Dwayne Washington Chris Thomas Vincent Council Abdul Abdullah Sean Miller Dee Davis Brandin Knight Shaheen Holloway Doron Sheffer Stewart Granger Jerian Grant Jason Hart Billy Culbertson Tory Jackson Anthony Collins Kevin Braswell Eddie Moss Taliek Brown Joey Brown Mark Jackson Jerry McCullough Jason Buchanan  One-year player Omar Cook Kenny Brunner	Pittsburgh Villanova  ERAGE SCHOOL Connecticut Syracuse Providence Syracuse Notre Dame Providence Providence Providence Providence Providence Pittsburgh Savier Pittsburgh Seton Hall Connecticut Villanova Notre Dame Syracuse Pittsburgh Notre Dame USF Georgetown Syracuse Connecticut Georgetown St. John's Pittsburgh St. John's Georgetown	1995-99 1995-99 1995-99 1995-99 1995-97 1983-86 2001-05 2009-13 1992-94 1987-92 2013-15 1999-03 1996-00 1993-96 1980-83 2011-13 1996-00 1982-84 2006-10 2011-13 1998-02 1979-81 2000-04 1990-94 1983-87 1991-96 1988-92	YRS. 3 4 2 3 4 4 2 4 4 2 4 4 4 4 1 1	GP 344 61 35 488 644 71 35 666 664 688 544 444 770 366 666 669 664 70 666 116 11	4.6 4.1 276 426 241 317 413 454 213 401 213 375 398 306 250 203 389 178 392 198 363 108 315 364 342 360 339	290 290 290 8.1 7.0 6.9 6.6 6.4 6.4 6.1 6.0 5.9 5.9 5.7 5.6 5.6 5.6 5.6 5.5 5.3 5.3 5.3 5.3 5.1		STEALS AVE NAME Mike Moses Allen Iverson John Linehan Eric Murdock Marcus Hatten Michael Adams Kevin Braswell Jerry McCullough Jason Hart Kellii Taylor Brandin Knight Troy Bell Scott Burrell Kerry Kittles Dwayne Washington Eddie Moss Dan Callandrillo Paul Gause Fuquan Edwin Damian Owens Jerel McNeal Billy Owens Marvis 'Bootsy' Thornton God Shammgod Jae Crowder  One-year Player Nadav Henefeld Bernard Rencher	RAGE SCHOOL St. John's Georgetown Providence Providence St. John's Boston College Georgetown Pittsburgh Syracuse Pittsburgh Boston College Connecticut Villanova Syracuse Syracuse Syracuse Syracuse Seton Hall Seton Hall Seton Hall West Virginia Marquette Syracuse St. John's Providence Marquette S Connecticut St. John's	CAREER 1983-85 1994-96 1997-02 1987-91 2001-03 1981-85 1998-02 1991-96 1996-00 1996-00 1999-03 1989-93 1992-96 1983-86 1979-81 1979-82 2005-09 2010-14 1995-98 2005-09 1988-91	YRS.  2  4  4  4  4  4  4  3  2  3  4  3  1  1
Vonteego Cummings John Celestand  ASSISTS AV NAME  Marcus Williams Sherman Douglas God Shammgod Dwayne Washington Chris Thomas Vincent Council Abdul Abdullah Sean Miller Dee Davis Brandin Knight Shaheen Holloway Doron Sheffer Stewart Granger Jerian Grant Jason Hart Billy Culbertson Tory Jackson Anthony Collins Kevin Braswell Eddie Moss Taliek Brown Joey Brown Mark Jackson Jerry McCullough Jason Buchanan  One-year player Omar Cook Kenny Brunner John Duren	Pittsburgh Villanova  ERAGE SCHOOL Connecticut Syracuse Providence Syracuse Notre Dame Providence Pittsburgh Xavier Pittsburgh Seton Hall Connecticut Villanova Notre Dame Syracuse Pittsburgh Notre Dame USF Georgetown Syracuse Connecticut Georgetown St. John's Pittsburgh St. John's Georgetown	1995-99 1995-99 1995-99 1995-99 1995-97 1983-86 2001-05 2009-13 1992-94 1987-92 2013-15 1999-03 1996-00 1993-96 1980-83 2011-13 1996-00 1982-84 2006-10 2011-13 1998-02 1979-81 2000-04 1990-94 1983-87 1991-96 1988-92	YRS. 3 4 2 3 4 4 2 4 4 2 4 4 4 4 1 1 1	GP 34 61 35 666 64 44 436 666 20 669 664 70 666	4.6 4.1 276 426 241 317 413 454 213 401 213 375 398 306 250 203 389 178 392 198 363 108 315 364 342 360 339	290 290 290 8.1 7.0 6.9 6.6 6.4 6.4 6.1 6.0 5.9 5.9 5.7 5.6 5.6 5.6 5.5 5.5 5.3 5.3 5.3 5.1 5.1		STEALS AVE NAME Mike Moses Allen Iverson John Linehan Eric Murdock Marcus Hatten Michael Adams Kevin Braswell Jerry McCullough Jason Hart Kellii Taylor Brandin Knight Troy Bell Scott Burrell Kerry Kittles Dwayne Washington Eddie Moss Dan Callandrillo Paul Gause Fuquan Edwin Damian Owens Jerel McNeal Billy Owens Marvis 'Bootsy' Thornton God Shammgod Jae Crowder  One-year Player Nadav Henefeld	RAGE SCHOOL St. John's Georgetown Providence St. John's Boston College Georgetown Pittsburgh Syracuse Pittsburgh Boston College Connecticut Villanova Syracuse Stenn Hall Seton Hall Seton Hall Syracuse St. John's Providence Marquette SCOnnecticut St. John's Miami	CAREER 1983-85 1994-96 1997-02 1987-91 2001-03 1981-85 1998-02 1991-96 1996-00 1996-00 1999-03 1999-03 1999-03 1999-93 1999-94 2005-09 2010-14 1995-98 2005-09 1988-91	YRS. 2 4 4 4 4 4 4 4 3 2 3 4 4 3 2 2 1 1
Vonteego Cummings John Celestand  ASSISTS AV NAME  Marcus Williams Sherman Douglas God Shammgod Dwayne Washington Chris Thomas Vincent Council Abdul Abdullah Sean Miller Dee Davis Brandin Knight Shaheen Holloway Doron Sheffer Stewart Granger Jerian Grant Jason Hart Billy Culbertson Tory Jackson Anthony Collins Kevin Braswell Eddie Moss Taliek Brown Joey Brown Mark Jackson Jerry McCullough Jason Buchanan  One-year player Omar Cook Kenny Brunner	Pittsburgh Villanova  ERAGE SCHOOL Connecticut Syracuse Providence Syracuse Notre Dame Providence Providence Providence Providence Providence Pittsburgh Savier Pittsburgh Seton Hall Connecticut Villanova Notre Dame Syracuse Pittsburgh Notre Dame USF Georgetown Syracuse Connecticut Georgetown St. John's Pittsburgh St. John's Georgetown	1995-99 1995-99 1995-99 1995-99 1995-97 1983-86 2001-05 2009-13 1992-94 1987-92 2013-15 1999-03 1996-00 1993-96 1980-83 2011-13 1996-00 1982-84 2006-10 2011-13 1998-02 1979-81 2000-04 1990-94 1983-87 1991-96 1988-92	YRS. 3 4 2 3 4 4 2 4 4 2 4 4 4 4 1 1	GP 344 61 35 488 644 71 35 666 664 688 544 444 770 366 666 669 664 70 666 116 11	4.6 4.1 276 426 241 317 413 454 213 401 213 375 398 306 250 203 389 178 392 198 363 108 315 364 342 360 339	290 290 290 8.1 7.0 6.9 6.6 6.4 6.4 6.1 6.0 5.9 5.9 5.7 5.6 5.6 5.6 5.6 5.5 5.3 5.3 5.3 5.3 5.1		STEALS AVE NAME Mike Moses Allen Iverson John Linehan Eric Murdock Marcus Hatten Michael Adams Kevin Braswell Jerry McCullough Jason Hart Kellii Taylor Brandin Knight Troy Bell Scott Burrell Kerry Kittles Dwayne Washington Eddie Moss Dan Callandrillo Paul Gause Fuquan Edwin Damian Owens Jerel McNeal Billy Owens Marvis 'Bootsy' Thornton God Shammgod Jae Crowder  One-year Player Nadav Henefeld Bernard Rencher Jerome Scott	RAGE SCHOOL St. John's Georgetown Providence Providence St. John's Boston College Georgetown Pittsburgh Syracuse Pittsburgh Boston College Connecticut Villanova Syracuse Syracuse Syracuse Syracuse Seton Hall Seton Hall Seton Hall West Virginia Marquette Syracuse St. John's Providence Marquette S Connecticut St. John's	CAREER 1983-85 1994-96 1997-02 1987-91 2001-03 1981-85 1998-02 1991-96 1996-00 1996-00 1999-03 1999-03 1999-03 1999-96 1983-86 1979-81 1979-82 2005-09 2010-14 1995-98 2005-09 1988-91 1998-00 1995-97 2010-12	YRS.  2  4  4  4  4  4  4  3  2  3  4  3  1  1

	SHOTS

NAME	SCHOOL	CAREER	YRS.	GP	AVG.	BLKS
Patrick Ewing	Georgetown	1981-85	4	62	3.98	247
Hasheem Thabeet	Connecticut	2006-09	3	52	4.67	243
Etan Thomas	Syracuse	1996-00	4	64	3.63	232
Alonzo Mourning	Georgetown	1988-92	4	62	3.61	224
Jason Lawson	Villanova	1993-97	4	71	3.04	216
Emeka Okafor	Connecticut	2001-04	3	48	4.30	207
Dikembe Mutombo	Georgetown	1988-91	3	48	3.83	184
Constantin Popa	Miami	1991-95	4	72	2.22	160
Charles Smith	Pittsburgh	1984-88	4	64	2.47	158
Hamady Ndiaye	Rutgers	2006-10	4	70	2.24	157
Marcus Douthit	Providence	2000-04	4	63	2.39	151
Rony Seikaly	Syracuse	1984-88	4	64	2.36	151
Derrick Coleman	Syracuse	1986-90	4	64	2.28	146
Tim James	Miami	1995-99	4	72	2.00	144
Chris Obekpa	St. John's	2012-15	3	51	2.82	144
Ruben Boumtje Boumtje	Georgetown	1997-01	4	52	2.75	143
Donyell Marshall	Connecticut	1991-94	3	54	2.61	141
Rick Jackson	Syracuse	2007-11	4	71	1.93	139
Gorgui Dieng	Louisville	2010-13	3	49	2.71	133
Conrad McRae	Syracuse	1989-93	4	60	2.22	133
Ed Pinckney	Villanova	1981-85	4	61	2.11	129
Herve Lamizana	Rutgers	2000-04	4	48	2.56	123
Jeremy McNeil	Syracuse	2000-04	4	60	2.01	121
John Wallace	Syracuse	1992-96	4	72	1.67	120
Eric Mobley	Pittsburgh	1991-94	3	53	2.25	119
Othella Harrington	Georgetown	1992-96	4	72	1.64	118

#### **BLOCKED SHOTS AVERAGE**

BLUCKLD SHUIS AV LRAUL										
NAME SC	HOOL	CAREER	YRS.	GP	BLK	AVG.				
Hasheem Thabeet	Connecticut	2006-09	3	52	243	4.67				
Emeka Okafor	Connecticut	2001-04	3	48	207	4.30				
Patrick Ewing	Georgetown	1981-85	4	62	247	3.98				
Dikembe Mutombo	Georgetown	1988-91	3	48	184	3.83				
Etan Thomas	Syracuse	1996-00	4	64	232	3.63				
Alonzo Mourning	Georgetown	1988-92	4	62	224	3.61				
Jason Lawson	Villanova	1993-97	4	71	216	3.04				
Darryl Watkins	Syracuse	2003-07	4	47	117	2.89				
Chris Obekpa	St. John's	2012-15	3	51	144	2.82				
Ruben Boumtje Boumtje	Georgetown	1997-01	4	52	143	2.75				
D'or Fischer	West Virginia	2003-05	2	31	84	2.71				
Samuel Dalembert	Seton Hall	1999-01	2	32	86	2.69				
Donyell Marshall	Connecticut	1991-94	3	54	141	2.61				
Herve Lamizana	Rutgers	2000-04	4	48	123	2.56				
Ryan Humphrey	Notre Dame	2000-02	2	31	77	2.48				
Charles Smith	Pittsburgh	1984-88	4	64	158	2.47				
Marcus Douthit	Providence	2000-04	4	63	151	2.39				
Rony Seikaly	Syracuse	1984-88	4	64	151	2.36				
Carson Desrosiers	Providence	2013-15	2	33	76	2.30				
Derrick Coleman	Syracuse	1986-90	4	64	146	2.28				
Eric Mobley	Pittsburgh	1991-94	3	53	119	2.25				
Hamady Ndiaye	Rutgers	2006-10	4	70	157	2.24				
Constantin Popa	Miami	1991-95	4	72	160	2.22				
Conrad McRae	Syracuse	1989-93	4	60	133	2.22				
Ed Pinckney	Villanova	1981-85	4	61	129	2.11				
Josh Boone	Connecticut	2003-06	3	47	98	2.09				
One-year Players										
Eddie Griffin	Seton Hall	2000-01	1	15	61	4.07				
Eric Hicks	Cincinnati	2005-06	1	16	53	3.31				
Solomon Jones	USF	2005-06	1	16	41	2.56				
Andre Drummond	Connecticut	2011-12	1	18	46	2.56				
Gregory Echenique	Rutgers	2008-09	1	18	44	2.44				

#### **GAMES PLAYED**


NAME	SCHOOL	CAREER	YRS.	GP
LaDontae Henton	Providence	2011-15	4	72
JayVaughn Pinkston	Villanova	2011-15	4	72
Nate Lubick	Georgetown	2010-14	4	72
Brandon Young	DePaul	2010-14	4	72
Kadeem Batts	Providence	2010-14	4	72
Peyton Siva	Louisville	2010-13	4	72
Toarlyn Fitzpatrick	USF	2010-13	4	72
Brandon Triche	Syracuse	2010-13	4	72
Dane Miller	Rutgers	2010-13	4	72
Darryl Bryant	West Virginia	2008-12	4	72
Jason Clark	Georgetown	2008-12	4	72
Jordan Theodore	Seton Hall	2008-12	4	72
John Flowers	West Virginia	2007-11	4	72
Paris Horne	St. John's	2007-11	4	72
Justin Burrell	St. John's	2007-11	4	72
Corey Fisher	Villanova	2007-11	4	72
D.J. Kennedy	St. John's	2007-11	4	72
Rashad Bishop	Cincinnati	2007-11	4	72
Mike Coburn	Rutgers	2007-11	4	72
Gilbert Brown	Pittsburgh	2007-11	4	72
Rick Jackson	Syracuse	2007-11	4	72
Antonio Pena	Villanova	2007-11	4	72
Kevin Jones	West Virginia	2007-11	4	72

#### **GAMES STARTED**

NAME	SCHOOL	CAREER	YRS.	GP
Brandon Triche	Syracuse	2010-13	4	72
LaDontae Henton	Providence	2011-15	4	71
Brandon Young	DePaul	2010-14	4	71
D.J. Kennedy	St. John's	2007-11	4	70
Deonta Vaughn	Cincinnati	2006-10	4	69
Tory Jackson	Notre Dame	2006-10	4	69
Darryl Bryant	West Virginia	2008-12	4	69

#### MINUTES PLAYED

NAME	SCHOOL	CAREER	YRS.	GP	MP
LaDontae Henton	Providence	2011-15	4	72	2660
Tory Jackson	Notre Dame	2006-10	4	69	2510
Vincent Council	Providence	2010-13	4	71	2498
Chris Thomas	Notre Dame	2001-05	4	64	2487
Deonta Vaughn	Cincinnati	2006-10	4	69	2401
Bryce Cotton	Providence	2010-14	4	71	2385
Gerry McNamara	Syracuse	2002-06	4	64	2336
Chris Howard	USF	2006-10	4	68	2335
Jeremy Hazell	Seton Hal	2007-11	4	68	2330
Brandon Young	DePaul	2010-14	4	72	2317





TEAM 9	SCORING							
		GP	FG	3FG	FT	PTS.	AVG.	
2014-15	Villanova	18	441	180	318	1380	76.7	
2013-14	Creighton	18	490	173	249	1402	77.9	
2012-13	Louisville	18	444	88	287	1263	70.2	
2011-12	Marquette	18	464	1018	304	1339	74.4	
2010-11	Marquette	18	445	103	324	1317	73.2	
2009-10	Villanova	18	498	127	346	1469	81.6	
2008-09	Villanova	18	489	120	333	1431	79.5	
2007-08	Notre Dame	18	503	147	295	1448	80.4	
2006-07	Notre Dame	16	406	132	259	1203	75.2	
2005-06	Notre Dame	16	426	172	235	1259	78.7	
2004-05	Connecticut	16	427	79	300	1233	77.1	
2003-04	Connecticut	16	455	98	186	1194	74.6	
2002-03	Boston College	16	456	112	272	1296	81.0	
2001-02	Georgetown	16	420	92	330	1268	79.2	
2000-01	Boston College	16	421	115	290	1247	77.9	
1999-00 1998-99	Syracuse	16	419	92 114	276 258	1206 1412	75.4	
1998-99	St. John's	18 18	520 534	99	268	1385	78.4 76.9	
1997-98	West Virginia West Virginia	18	522	99 86	268	1398	76.9 77.7	
1995-97	Connecticut	18	515	131	274	1435	77.7 79.7	
1994-95	Connecticut	18	542	129	274	1433	82.7	
1993-94	Connecticut	18	510	108	325	1453	80.7	
1992-93	Seton Hall	18	440	95	408	1383	76.8	
1991-92	Connecticut	18	465	119	346	1395	77.5	
1990-91	Pittsburgh	16	409	101	388	1307	81.7	
1989-90	Providence	16	452	95	338	1337	83.6	
1988-89	Syracuse	16	499	53	253	1304	81.5	
1987-88	Syracuse	16	480	60	242	1262	78.9	
1986-87	Providence	16	450	129	298	1327	82.9	
1985-86	Georgetown	16	476	_	304	1256	78.5	
1984-85	St. John's	16	448	_	326	1222	76.4	
1983-84	Syracuse	16	504	_	248	1255	78.4	
1982-83	Syracuse	16	518	_	289	1325	82.8	
1981-82	Syracuse	14	401	_	265	1067	76.2	
1980-81	Syracuse	14	383	_	231	997	71.2	
1979-80	Svracuse	6	195	_	104	494	82.3	

#### **TEAM SCORING MARGIN**

					011.	011.	
		GP	PTS.	AVG.	PTS.	AVG.	MARGIN
2014-15	Villanova	18	1380	76.7	1150	63.9	12.8
2013-14	Villanova	18	1390	77.2	1211	67.3	9.9
2012-13	Louisville	18	1263	70.2	1055	58.6	11.6
2011-12	Syracuse	18	1286	71.4	1100	61.1	10.3
2010-11	Pittsburgh	18	1247	69.3	1081	60.1	9.2
2009-10	Syracuse	18	1389	77.2	1243	69.1	8.1
2008-09	Pittsburgh	18	1408	78.2	1218	67.7	10.6
2007-08	Louisville	18	1282	71.2	1105	61.4	9.8
2006-07	Georgetown	16	1080	67.5	924	57.8	9.7
2005-06	Connecticut	16	1235	77.2	1079	67.4	9.8
2004-05	Connecticut	16	1233	77.1	1090	68.1	8.9
2003-04	Connecticut	16	1194	74.6	1036	64.8	9.9
2002-03	Pittsburgh	16	1156	72.2	985	61.6	10.7
2001-02	Pittsburgh	16	1169	73.1	1039	64.9	8.1
2000-01	Boston College	16	1247	77.9	1090	68.1	9.8
1999-00	Syracuse	16	1206	75.4	1037	64.8	10.6
1998-99	Connecticut	18	1329	74.9	1137	63.2	11.8
1997-98	Connecticut	18	1374	76.3	1175	65.3	11.1
1996-97	Villanova	18	1335	74.2	1236	68.7	5.5
1995-96	Connecticut	18	1435	79.7	1204	66.9	12.8
1994-95	Connecticut	18	1489	82.7	1303	72.4	10.3
1993-94	Connecticut	18	1453	80.7	1280	71.1	9.6
1992-93	Seton Hall	18	1383	76.8	1251	69.5	7.3
1991-92	St. John's	18	1269	70.5	1175	65.3	5.2
1990-91	Syracuse	16	1279	79.9	1200	75.0	4.9
1989-90	Georgetown	16	1257	78.6	1113	69.6	9.0
1988-89	Syracuse	16	1304	81.5	1175	73.4	8.1
1987-88	Syracuse	16	1262	78.9	1130	70.6	8.3
1986-87	Georgetown	16	1183	73.9	1069	66.8	7.1
1985-86	Georgetown	16	1256	78.5	1107	69.2	9.3
1984-85	Georgetown	16	1189	74.3	966	60.4	13.9
1983-84	Georgetown	16	1212	75.8	1004	62.8	13.0
1982-83	St. John's	16	1234	77.1	1093	68.3	8.8
1981-82	Georgetown	14	990	70.7	831	59.4	11.3
1980-81	Boston College	14	972	69.4	906	64.7	4.7
1979-80	Syracuse	6	494	82.3	434	72.3	10.0

OPP.

OPP.

TEA	TVT	DF	BUI	ITMT	JING

		GP	REB	AVG.
2014-15	Butler	18	655	36.4
2013-14	Providence	18	651	36.2
2012-13	Providence	18	671	37.3
2011-12	Villanova	18	704	39.1
2010-11	Pittsburgh	18	673	37.4
2009-10	West Virginia	18	697	38.7
2008-09	Connecticut	18	748	41.6
2007-08	Notre Dame	18	747	41.5
2006-07	Connecticut	16	650	40.6
2005-06	Connecticut	16	713	44.6
2004-05	Connecticut	16	685	42.6
2003-04	Connecticut	16	697	43.6
2002-03	Connecticut	16	667	41.7
2001-02	Notre Dame	16	662	41.4
2000-01	Georgetown	16	671	41.9
1999-00	Georgetown	16	672	42.0
1998-99	Georgetown	18	772	42.9
1997-98	Connecticut	18	740	41.1
1996-97	Georgetown	18	810	45.0
1995-96	Georgetown	18	740	41.1
1994-95	Connecticut	18	717	39.8
1993-94	Syracuse	18	706	39.2
1992-93	Providence	18	716	39.8
1991-92	Providence	18	729	40.5
1990-91	Providence	16	643	40.2
1989-90	Georgetown	16	665	41.6
1988-89	Seton Hall	16	614	38.4
1987-88	Syracuse	16	625	39.1
1986-87	Georgetown	16	638	39.9
1985-86	Georgetown	16	620	38.8
1984-85 1983-84	Georgetown	16 16	599 591	37.4
	Georgetown	16	629	36.9 39.7
1982-83	Syracuse			
1981-82 1980-81	Georgetown	14 14	498 456	35.6 32.6
1979-80	St. John's Syracuse	14 6	436 241	32.6 40.2
13/3-00	Syracuse	U	241	40.2

#### **TEAM REBOUNDING MARGIN**

					OPP.	OPP.	
		GP	REB.	AVG.	REB.	AVG.	MARGIN
2014-15	Butler	18	655	36.4	524	29.1	7.3
2013-14	Xavier	18	618	34.3	554	30.8	3.6
2012-13	Marquette	18	620	34.3	547	30.4	4.1
2011-12	West Virginia	18	673	37.4	569	31.6	5.8
2010-11	Pittsburgh	18	673	37.4	544	30.2	7.2
2009-10	West Virginia	18	697	38.7	607	33.7	5.0
2008-09	Pittsburgh	18	713	39.6	525	29.2	10.4
2007-08	Syracuse	18	702	39.0	617	34.3	4.7
2006-07	Pittsburgh	16	553	34.6	471	29.4	5.1
2005-06 2004-05	Connecticut	16 16	713 685	44.6 42.8	556 558	34.8 34.9	9.8 7.9
2004-05	Connecticut Connecticut	16	697	42.6 43.6	582	36.4	7.9 7.2
2003-04	Connecticut	16	667	41.7	580	36.2	7.2 5.4
2002-03	Connecticut	16	660	41.2	578	36.1	5.1
2000-02	Georgetown	16	671	41.9	571	35.7	6.2
1999-00	Georgetown	16	672	42.0	614	38.4	3.6
1998-99	Connecticut	18	721	40.1	624	34.7	5.4
1997-98	Connecticut	18	740	41.1	639	35.5	5.6
1996-97	St. John's	18	766	42.6	617	34.3	8.3
1995-96	Connecticut	18	724	40.2	606	33.7	6.5
1994-95	Connecticut	18	717	39.8	624	34.7	5.1
1993-94	Providence	18	705	39.2	605	33.6	5.6
1992-93	Providence	18	716	39.8	594	33.0	6.8
1991-92	Providence	18	729	40.5	612	34.0	6.5
1990-91	Georgetown	16	611	38.2	533	33.3	4.9
1989-90	Georgetown	16	665	41.6	558	34.9	6.7
1988-89 1987-88	Seton Hall	16 16	614 625	38.4 39.1	541 525	33.8 32.8	4.6 6.3
1986-87	Syracuse Pittsburgh	16	635	39.1	517	32.3	7.4
1985-86	Georgetown	16	620	38.8	533	33.3	5.5
1984-85	Georgetown	16	599	37.4	522	32.6	4.8
1983-84	Georgetown	16	591	36.9	509	31.8	5.1
1982-83	Syracuse	16	629	39.7	572	35.8	3.9
1981-82	Georgetown	14	498	35.6	438	31.3	4.3
	0						

TEAM 1	FIELD GOAL	PER	CENT	AGE	
		GP	FGM	FGA	PCT.
2014-15	Villanova	18	441	952	.463
2013-14	Creighton	18	490	982	.499
2012-13	Marquette	18	424	923	.459
2011-12	Marquette	18	464	1018	.456
2010-11	Syracuse	18	468	994	.471
2009-10	Georgetown	18	466	946	.493
2008-09	Syracuse	18	532	1088	.489
2007-08	Louisville	18 16	460	993	.463
2006-07 2005-06	Georgetown Connecticut	16	383 445	758 959	.505 .464
2003-06	Syracuse	16	435	913	.476
2004-03	Pittsburgh	16	402	857	.469
2003-04	Pittsburgh	16	406	816	.498
2001-02	Connecticut	16	438	917	.478
2000-01	Villanova	16	401	849	.472
1999-00	Syracuse	16	419	891	.470
1998-99	Miami	18	475	966	.492
1997-98	Connecticut	18	493	1082	.456
1996-97	West Virginia	18	522	1131	.462
1995-96	Connecticut	18	515	1075	.479
1994-95	Syracuse	18	540	1085	.498
1993-94	Connecticut	18	510	1070	.477
1992-93	St, John's	18	479	1014	.472
1991-92	Pittsburgh	18	455	1004	.453
1990-91	Seton Hall	16	395	839	.471
1989-90	Providence	16	452	962	.470
1988-89	Syracuse	16	499	972	.513
1987-88	St. John's	16	418	829	.504
1986-87 1985-86	Syracuse St. John's	16 16	472 477	935 913	.505 .522
1984-85		16	477 448	913 855	.524
1983-84	St. John's Syracuse	16	504	934	.540
1982-83	Syracuse	16	518	1002	.517
1981-82	Villanova	14	357	679	.526
1980-81	Connecticut	14	360	689	.522
1979-80	Connecticut	6	181	331	.547
13,3 00	Samodioat	J	101	001	.0 .7

#### TEAM THREE-POINT FIELD GOAL PCT.

		GP	3FGM	3FGA	PCT.
2014-15	Villanova	18	180	450	.400
2013-14	Creighton	18	173	424	.408
2012-13	Georgetown	18	113	299	.378
2011-12	Seton Hall	18	133	363	.366
2010-11	Notre Dame	18	143	354	.404
2009-10	Georgetown	18	118	295	.400
2008-09	Notre Dame	18	152	391	.389
2007-08	Notre Dame	18	147	361	.407
2006-07	Notre Dame	16	132	348	.379
2005-06	Marquette	16	144	347	.415
2004-05	Notre Dame	16	155	385	.403
2003-04	Connecticut	16	98	251	.390
2002-03	Connecticut	16	90	233	.386
2001-02	Georgetown	16	98	272	.360
2000-01	Rutgers	16	98	245	.400
	Providence	16	132	330	.400
1999-00	Connecticut	16	89	224	.397
1998-99	Villanova	18	152	392	.388
1997-98	Rutgers	18	124	338	.367
1996-97	Boston College	18	112	298	.376
1995-96	Connecticut	18	131	333	.393
1994-95	Villanova	18	142	345	.412
1993-94	Boston College	18	126	307	.410
1992-93	Boston College	18	101	239	.423
1991-92	Boston College	18	120	290	.414
1990-91	Pittsburgh	16	101	235	.430
1989-90	Georgetown	16	76	190	.400
1988-89	Pittsburgh	16	92	217	.424
1987-88	Boston College	16	87	185	.470
1986-87	Providence	16	129	315	.410

TEAM	FREE	THROW	PERCENTAGE

	TIME TITLE	v		11101	
		GP	FTM	FTA	PCT.
2014-15	Xavier	18	292	390	.749
2013-14	Providence	18	337	441	.764
2012-13	Connecticut	18	271	364	.745
2011-12	Villanova	18	315	419	.752
2010-11	USF	18	248	334	.743
2009-10	Marquette	18	256	337	.760
2008-09	West Virginia	18	231	311	.743
2007-08	Connecticut	18	344	457	.753
2006-07	Villanova	16	263	342	.769
2005-06	Villanova	16	262	343	.764
2004-05	West Virginia	16	215	274	.785
2003-04	Villanova	16	231	301	.767
2002-03	Providence	16	274	347	.790
2001-02	Miami	16	275	336	.818
2000-01	Providence	16	281	379	.741
1999-00	Miami	16	236	314	.752
1998-99	Villanova	18	275	370	.743
1997-98	Syracuse	18	326	458	.712
1996-97	Boston College	18	294	414	.710
1995-96	Connecticut	18	274	365	.751
1994-95	Connecticut	18	276	361	.765
1993-94	Connecticut	18	325	445	.730
1992-93	Seton Hall	18	408	535	.763
1991-92 1990-91	Villanova	18 16	408	532 405	.767 .758
1990-91	Seton Hall Seton Hall	16	307 268	360	.744
1988-89	Seton Hall	16	365	477	.776
1987-88	Boston College	16	229	303	.756
1986-87	Providence	16	298	376	.793
1985-86	St. John's	16	276	366	.754
1984-85	Connecticut	16	220	288	.764
1983-84	Boston College	16	313	413	.758
1982-83	St. John's	16	368	465	.791
1981-82	St. John's	14	293	379	.773
1980-81	Connecticut	14	234	294	.796
1979-80	Boston College	6	116	159	.730

#### TEAM ASSISTS

		GP	AST.	AVG.
2014-15	Xavier	18	290	16.1
2013-14	Creighton	18	312	17.3
2012-13	Notre Dame	18	288	16.0
2011-12	Marquette	18	302	16.8
2010-11	Louisville	18	301	16.70
2009-10	Syracuse	18	310	17.22
2008-09	Pittsburgh	18	325	18.06
2007-08	Notre Dame	18	330	18.33
2006-07	Pittsburgh	16	263	16.44
2005-06	West Virginia	16	282	17.63
2004-05	Connecticut	16	282	17.62
2003-04	Boston College	16	278	17.38
2002-03	Boston College	16	278	17.38
2001-02	Notre Dame	16	300	18.75
2000-01	Georgetown	16	265	16.56
1999-00	Syracuse	16	274	17.12 16.78
1998-99 1997-98	St. John's	18	302	
1997-98 1996-97	Villanova Providence	18 18	296 305	16.4 16.9
1995-97	Syracuse	18	340	18.9
1994-95	Connecticut	18	338	18.8
1993-94	Connecticut	18	311	17.3
1992-93	St. John's	18	289	16.1
1991-92	St. John's	18	265	14.7
1990-91	Pittsburgh	16	254	15.9
1989-90	Providence	16	277	17.3
1988-89	Syracuse	16	285	17.8
1987-88	Syracuse	16	309	19.3
1986-87	Syracuse	16	278	17.4
1985-86	Syracuse	16	325	20.3
1984-85	St. John's	16	282	17.6
1983-84	Syracuse	16	312	19.5
1982-83	Syracuse	16	304	19.0
1981-82	Villanova	14	199	14.2
1980-81	Connecticut	14	212	15.1
1979-80	Syracuse	6	110	18.3



#### **TEAM STEALS**

		GP	STLS.	AVG.
2014-15	Georgetown	18	130	7.2
2013-14	St. John's	18	126	7.0
2012-13	Louisville	18	181	10.1
2011-12	Louisville	18	162	9.0
2010-11	Louisville	18	157	8.7
2009-10	Providence	18	144	8.00
2008-09	Louisville	18	155	8.61
2007-08	Marquette	18	164	9.11
2006-07	Seton Hall	16	142	8.88
2005-06	Syracuse	16	131	8.19
2004-05	Villanova	16	141	8.81
2003-04	Virginia Tech	16	161	10.06
2002-03	St. John's	16	150	9.38
2001-02	Syracuse	16	179	11.19
2000-01	Boston College	16	168	10.50
1999-00	St. John's	16	182	11.38
1998-99	Providence	18	192	10.67
1997-98	West Virginia	18	194	10.8
1996-97	West Virginia	18	184	10.2
1995-96	Georgetown	18	201	11.2
1994-95	Georgetown	18	188	10.4
1993-94	St. John's	18	159	8.8
1992-93	St. John's	18	161	8.9
1991-92	St. John's	18	160	8.9
1990-91	Syracuse	16	160	10.0
1989-90	Connecticut	16	198	12.4
1988-89	Providence	16	152	9.5
1987-88	Providence	16	155	9.7
1986-87	Providence	16	134	8.4
1985-86	Providence	16	167	10.4
1984-85	Georgetown	16	128	8.0
1983-84	Georgetown	16	161	10.1
1982-83	Georgetown	16	151	9.4
1981-82	Georgetown	14 14	135	9.6
1980-81	Georgetown		121	8.6
1979-80	St. John's	6	65	10.8

#### TEAM BLOCKED SHOTS

TEAM	RLOCKED	SHUTS		
		GP	BLKS	AVG.
2014-15	St. John's	18	117	6.50
2013-14	St. John's	18	112	6.22
2012-13	St. John's	18	114	6.33
2011-12	Syracuse	18	134	7.44
2010-11	Syracuse	18	123	6.83
2009-10	Connecticut	18	120	6.67
2008-09	Connecticut	18	147	8.17
2007-08	Connecticut	18	165	9.17
2006-07	Connecticut	16 16	123 159	7.69 9.94
2005-06 2004-05	Connecticut	16	128	9.94 8.00
2004-05	Connecticut Connecticut	16	135	8.44
2003-04	Connecticut	16	125	7.81
2002-03	Rutgers	16	119	7.44
2000-01	Seton Hall	16	104	6.50
1999-00	Georgetown	16	111	6.94
1998-99	Syracuse	18	122	6.78
1997-98	Pittsburgh	18	98	5.4
1996-97	Villanova	18	123	6.8
1995-96	Connecticut	18	106	5.9
1994-95	Villanova	18	96	5.3
1993-94	Villanova	18	101	5.6
1992-93	Syracuse	18	113	6.3
1991-92	Georgetown	18	112	6.2
1990-91	Georgetown	16	115	7.2
1989-90	Georgetown	16	123	7.7
1988-89	Georgetown	16	137	8.6
1987-88	Syracuse	16	77	4.8
1986-87 1985-86	Syracuse	16 16	84 91	5.3 5.7
1984-85	Syracuse Georgetown	16	101	6.3
1984-85	Georgetown	16	86	5.4
1982-83	Georgetown	16	78	4.9
1981-82	Georgetown	14	69	4.9
1980-81	Syracuse	14	58	4.1
1979-80	Syracuse	6	31	5.2
1979-80	Syracuse	6	31	5.2
13.3 00	0,	J		٥.٢

#### **TEAM FIELD GOAL PERCENTAGE DEFENSE**

ILANI	THUD GOAL	FLAC	THING
		GP	OPP FG%
2014-15	Georgetown	18	.401
2013-14	St. John's	18	.419
2012-13	Georgetown	18	.378
2011-12	USF	18	.382
2010-11	Pittsburgh	18	.387
2009-10	Connecticut	18	.404
2008-09	Connecticut	18	.376
2007-08	Georgetown	18	.372
2006-07	Georgetown	16	.391
2005-06	Connecticut	16	.372
2004-05	Connecticut	16	.380
2003-04	Connecticut	16	.372
2002-03	Connecticut	16	.378
2001-02	Connecticut	16	.367
2000-01	Notre Dame	16	.397
1999-00	Miami	16	.377
1998-99	Miami	18	.390
1997-98	Connecticut	18	.387
1996-97	Connecticut	18	.382
1995-96	Connecticut	18	.405
1994-95	Syracuse	18	.415
1993-94	Connecticut	18	.403
1992-93	Georgetown	18	.421
1991-92	Villanova	18	.396
1990-91	Georgetown	16	.360
1989-90	Georgetown	16	.393
1988-89	Georgetown	16	.394
1987-88	Connecticut	16	.453
1986-87	Syracuse	16	.410
1985-86	Syracuse	16 16	.432
1984-85	Georgetown	16	.418
1983-84 1982-83	Georgetown Villanova	16	.414 .433
1982-83 1981-82		16	.433 .434
1981-82	Georgetown	14	.434 .470
1979-80	Syracuse	14 6	.470 .447
19/9-00	Syracuse	Ö	.44/

#### **TEAM SCORING DEFENSE**

001415		GP	OPP PPG
2014-15	Villanova	18	63.9
2013-14	Villanova	18	67.3
2012-13	Georgetown	18	56.9
2011-12	USF	18 18	56.9 60.1
2010-11	Pittsburgh		
2009-10 2008-09	Marquette	18 18	65.6 62.1
2008-09	Connecticut	18	58.7
2007-08	Georgetown	16	57.8
2005-07	Georgetown	16	60.3
2003-06	Georgetown Boston College	16	63.2
2004-03	Pittsburgh	16	59.1
2003-04	Pittsburgh	16	61.6
2002-03	Pittsburgh	16	64.9
2000-02	Connecticut	16	67.4
1999-00	Miami	16	58.2
1998-99	Connecticut	18	63.2
1997-98	Connecticut	18	65.3
1996-97	Connecticut	18	62.3
1995-96	Connecticut	18	66.9
1994-95	Villanova	18	69.5
1993-94	Georgetown	18	63.4
1992-93	Georgetown	18	64.4
1991-92	Georgetown	18	64.6
1990-91	Georgetown	16	63.3
1989-90	Georgetown	16	69.6
1988-89	Georgetown	16	66.3
1987-88	Georgetown	16	65.3
1986-87	St. John's	16	65.5
1985-86	Syracuse	16	66.3
1984-85	Georgetown	16	60.4
1983-84	Georgetown	16	62.8
1982-83	Georgetown	16	67.7
1981-82	Georgetown	14	59.4
1980-81	Georgetown	14	60.4
1979-80	Georgetown	6	65.7

#### **INDIVIDUAL SCORING**

		GP	FG	3FG	FT	PTS.	AVG.
2014-15	LaDontae Henton, PC	18	116	36	94	362	20.1
2013-14	Doug McDermott, CU	18	180	50	88	498	27.7
2012-13	Bryce Cotton, PC	18	101	56	72	330	18.3
2011-12	Kevin Jones, WVU	18	129	20	64	342	19.0
2010-11	Marshon Brooks, PC	18	162	37	107	468	26.0
2009-10	Dominique Jones, USF	18	125	27	140	417	23.2
2008-09	Luke Harangody, ND	18	176	8	94	454	25.2
2007-08	Luke Harangody, ND	18	155	3	106	419	23.3
2006-07	Herbert Hill, PC	16	135	0	49	319	19.9
2005-06	Quincy Douby, RU	16	148	60	76	432	27.0
2004-05	Ryan Gomes, PC	16	136	28	71	371	23.2
2003-04	Bryant Matthews, VT	16	120	23	81	344	21.5
2002-03	Troy Bell, BC	16	124	62	134	444	27.8
2001-02	Marcus Hatten, STJ	16	115	27	100	357	22.3
2000-01	Troy Murphy, ND	16	124	14	102	364	22.8
1999-00	Troy Murphy, ND	16	114	11	108	347	21.7
1998-99	Richard Hamilton, UConn	17	123	38	92	376	22.1
1997-98	Pat Garrity, ND	18	144	25	120	433	24.1
1996-97	Victor Page, GU	18	142	49	85	418	23.2
1995-96	Allen Iverson, GU	18	147	46	117	457	25.4
1994-95	Kerry Kittles, VU	18	154	50	59	417	23.2
1993-94	Donyell Marshall, UConn	18	159	26	118	462	25.7
1992-93	Terry Dehere, SHU	18	118	49	114	399	22.2
1991-92	Chris Smith, UConn	18	129	49	91	398	22.1
1990-91	Eric Murdock, PC	16	135	36	129	435	27.2
1989-90	Mark Tillmon, GU	16	116	35	78	345	21.6
1988-89	Dana Barros, BC	16	116	54	85	371	23.2
1987-88	Dana Barros, BC	16	115	48	72	350	21.9
1986-87	Reggie Williams, GU	16	130	40	68	368	23.0
1985-86	Walter Berry, STJ	16	141	_	77	359	22.4
1984-85	Andre McCloud, SHU	16	124	_	80	328	20.5
1983-84	Chris Mullin, STJ	16	145	_	108	398	24.9
1982-83	Clyde Vaughan, PITT	16	135	_	82	352	22.0
1981-82	Dan Callandrillo, SHU	14	142	_	100	384	27.4
1980-81	John Bagley, BC	14	103	_	99	305	21.8
1979-80	Louie Orr, SYR	6	46	_	31	123	20.5

#### REBOUNDING

		GP	REB.	AVG.
2014-15	Angol Dolgodo CUII	18	192	10.7
2014-15	Angel Delgado, SHU Kameron Woods, BU	18	141	8.3
2013-14	Gorgui Dieng, UL	18	195	10.8
2012-13	Kevin Jones, WVU	18	121	10.8
2011-12	Rick Jackson, SYR	18	178	9.9
2010-11	Herb Pope, SHU	18	199	11.1
2009-10	Luke Harangody, ND	18	159	12.8
2003-03	Luke Harangody, ND	18	203	11.3
2007-08	Kentrell Gransberry, USF	16	181	11.3
2005-07	Aaron Gray, PITT	16	169	10.6
2003-00	Charlie Villanueva, UConn	16	144	9.0
2004-03	Emeka Okafor, UConn	16	185	11.6
2003-04	Mike Sweetney, GU	16	182	11.4
2001-02	Ryan Humphrey, ND	16	181	11.3
2000-01	Michael Bradley, VU	16	173	10.8
1999-00	Troy Murphy, ND	16	165	10.3
1998-99	Troy Murphy, ND	15	154	10.3
1997-98	Issac Hawkins, PITT	18	174	9.7
1996-97	Ya Ya Dia, GU	18	198	11.0
1995-96	Danya Abrams, BC	18	182	10.1
1994-95	Jerome Williams, GU	18	179	9.9
1993-94	Michael Smith, PC	18	220	12.2
1992-93	Michael Smith, PC	18	211	11.7
1991-92	Michael Smith, PC	18	199	11.1
1990-91	Dikembe Mutombo, GU	16	196	12.3
1989-90	Derrick Coleman, SYR	16	191	11.9
1988-89	Derrick Coleman, SYR	16	184	11.5
1987-88	Jerome Lane, PITT	16	185	11.6
1986-87	Jerome Lane, PITT	16	224	14.0
1985-86	Harold Pressley, VU	16	174	10.9
1984-85	Patrick Ewing, GU	16	161	10.1
1983-84	Otis Thorpe, PC	16	172	10.9
1982-83	Patrick Ewing, GU	16	166	10.4
1981-82	Corny Thompson, UConn	14	128	9.1
1980-81	Dan Schayes, SYR	14	137	9.8
1979-80	Roosevelt Bouie, SYR	6	59	9.8

#### **FIELD GOAL PERCENTAGE**

(		GP	FGM	FGA	PCT.
2014-15	Daniel Ochefu, VU	18	60	90	.667
2013-14	Doug McDermott, CU	18	180	333	.541
2012-13	Nate Lubick, GU	18	56	95	.589
2011-12	Jack Cooley, ND	18	101	163	.620
2010-11	Gary McGhee, Pitt	18	59	95	.621
2009-10	Arinze Onuaku, SYR	18	92	136	
2008-09	DeJuan Blair, Pitt	18	118	207	
2007-08	Arinze Onuaku, SYR	18	94	152	.618
2006-07	Roy Hibbert, GU	16	79	111	
2005-06	Aaron Gray, PITT	16	95		.572
2004-05	Josh Pace, SYR	16	80		.606
2003-04	Emeka Okafor, UConn	16	123		.603
2002-03	Emeka Okafor, UConn	16	106	181	.586
2001-02	Ryan Gomes, PC	16	83	157	.529
2000-01	Michael Bradley, VU	16	140	207	.676
1999-00	Etan Thomas, SYR	16	80	141	.567
1998-99	Troy Murphy, ND	15	100		.503
1997-98	Mario Bland, UM	18	90	145	.621
1996-97	Otis Hill, SYR	18	111	201	.552
1995-96	Otis Hill, SYR	18	93		.571
1994-95	John Wallace, SYR	18	116		.595
1993-94	Othella Harrington, GU	18	99	171	.579
1992-93	Shawnelle Scott, STJ	17	100	173	.578
1991-92	Alonzo Mourning, GU	18	108		.551
1990-91	Marques Bragg, PC	16	82		.603
1989-90	Michael Cooper, SHU	16	86		.551
1988-89	Stephen Thompson, SYR	16	112		.609
1987-88 1986-87	Derrick Coleman, SYR	16 16	85 80		.582
	Derrick Coleman, SYR	16	107		.606
1985-86 1984-85	Dwayne Washington, SYR	16	98		.598
1983-84	Patrick Ewing, GU Patrick Ewing, GU	16	107		.648
1982-83	Otis Thorpe, PC	16	117	182	.643
1981-82	David Russell, STJ	14	81	147	.551
1980-81	Chuck Aleksinas, UConn	14	73	123	.593
1979-80	Roosevelt Bouie, SYR	6	73 38	56	.678
13/3-00	Noosevell boule, STR	O	30	50	.070

#### THREE-POINT FIELD GOAL PERCENTAGE

I HERE.	LOIM I LIEFD GOVE	I MALL-POINT FIELD GOAL PLACENTAGE						
(minimum 1.	5 made per game)	GP	FGM	FGA PCT.				
2014-15	Phil Greene IV, STJ	18	44	96 .458				
2013-14	Doug McDermott, CU	18	50	108 .463				
2012-13	Eric Atkins, ND	18	31	69 .449				
2011-12	Hollis, Thompson, GU	18	32	72 .444				
2010-11	Ashton Gibbs, Pitt	15	49	101 .485				
2009-10	Austin Freeman, GU	17	41	79 .519				
2008-09	Sharaud Curry, PC	18	37	82 .451				
2007-08	Kyle McAlarney, ND	18	62	134 .463				
2006-07	Scottie Reynolds, VU	16	43	100 .430				
2005-06	Ronald Ramon, PITT	16	32	63 .508				
2004-05	Chris Quinn, ND	16	43	83 .518				
2003-04	Allan Ray, VU	16	50	117 .427				
2002-03	Brian Chase, VT	14	28	60 .467				
2001-02	Brian Chase, VT	16	38	94 .404				
2000-01	Lionel Armstead, WVU	14	32	69 .464				
1999-00	Albert Mouring, UConn	16	43	85 .506				
1998-99	Chuck Moore, SHU	18	35	73 .479				
1997-98	Donnell Williams, SHU	16	36	79 .456				
1996-97	Vonteego Cummings, PITT	18	28	63 .444				
1995-96	Garrick Thomas, PITT	17	33	63 .524				
1994-95	Kerry Kittles, VU	18	50	111 .450				
1993-94	Howard Eisley, BC	18	53	103 .515				
1992-93	Jake Morton, UM	18	34	80 .425				
1991-92	Arturas Karnishovas, SHU	17	26	50 .520				
1990-91	Greg Woodard, VU	16	38	80 .475				
1989-90	Mark Tillmon, GU	16	35	77 .455				
1988-89	Jason Matthews, PITT	16	36	69 .522				
1987-88	Jamie Benton, BC	16	25	50 .500				
1986-87	Mark Jackson, STJ	16	38	77 .494				
	Ernie Lewis, PC	16	55	114 .482				



14

3.9 2.4 1.7

FREE THROW PERCENTAGE		STEALS			
(minimum 2.5 made per game)           2014-15         Myles Davis, XU           2013-14         D'Angelo Harrison, STJ           2012-13         LaDontae Henton, PC           2011-12         Maalik Wayns, VU           2010-11         Ashton Gibbs, Pitt           2009-10         Sharaud Curry, PC           2008-09         Sharaud Curry, PC           2007-08         Craig Austrie, UConn           2006-07         Jonathan Wallace, GU           2005-06         Steve Novak, MU           2004-05         Gerry McNamara, SYR           2003-04         Gerry McNamara, SYR           2001-02         Gary Buchanan, VU           2000-01         Gary Buchanan, VU           2000-01         Gary Buchanan, VU           1999-90         Khalid El-Amin, UConn           1998-99         Richard Hamilton, UConn           1996-97         Austin Croshere, PC           1995-96         Geoff Billet, RU           1994-95         Donny Marshall, UConn           1993-94         Donny Marshall, UConn           1993-95         Bill Curley, BC           1991-92         Sean Miller, PITT           1980-93         Bill Curley, BC           1991-94         Sean Mille	GP         FTM         FTA           18         68         77           18         92         102           18         52         59           15         66         72           15         43         46           18         78         89           18         55         63           18         49         54           16         50         52           16         53         59           16         53         57           16         53         55           16         57         62           16         56         60           16         57         62           16         56         60           18         55         64           18         82         93           18         84         90           18         82         75           18         62         75           18         90         105           18         76         82           16         48         52           16         80         88 </td <td>2014-15 Kris Dunn, PC 2013-14 Fuquan Edwin, SHU 2012-13 Michael Carter-Wiliams, SU 2011-12 Jae Crowder, MU 2010-11 Jeremy Hazell, SHU 2009-10 Mac Koshwal, DPU 2008-09 Paul Gause, SHU 2007-08 Jeff Xavier, PC 2006-07 Paul Gause, SHU 2005-06 Kyle Lowry, VU 2004-05 Gerry McNamara, SYR 2003-04 Bryant Matthews, VT 2002-03 Marcus Hatten, STJ 2001-02 John Linehan, PC 2000-01 John Linehan, PC 1999-00 Erick Barkley, STJ 1998-99 John Linehan, PC 1997-98 Kellii Taylor, PITT 1996-97 Kellii Taylor, PITT 1996-97 Kellii Taylor, PITT 1995-96 Allen Iverson, GU 1994-95 Allen Iverson, GU 1993-94 Kerry Kittles, VU 1992-93 Joey Brown, GU 1991-92 Jerome Scott, UM 1990-91 Scott Burrell, UConn 1988-89 Eric Murdock, PC 1987-88 Eric Murdock, PC 1987-88 Eric Murdock, PC 1987-88 Eric Murdock, PC 1988-86 Harold Starks, PC 1988-86 Michael Adams, BC 1983-84 Michael Adams, BC 1981-82 Dan Callandrillo, SHU</td> <td>GP 18 18 18 18 14 14 18 16 16 16 16 16 16 18 18 18 18 18 18 11 17 18 16 16 16 16 16 16 16 16 16 16 16 16 16</td> <td>38 2. 48 2. 53 2. 34 2. 30 2. 49 2. 43 2. 43 2. 43 2. 45 2. 77 4. 53 3. 47 3. 60 3. 54 3. 55 3. 51 3. 52 3. 53 3. 54 3. 55 3. 56 3. 57 3. 58 3. 59 3. 50 3. 50</td> <td>.8.4.7.9.4.1.6.7.2.6.4.5.7.4.4.9.9.1.6.7.2.1.</td>	2014-15 Kris Dunn, PC 2013-14 Fuquan Edwin, SHU 2012-13 Michael Carter-Wiliams, SU 2011-12 Jae Crowder, MU 2010-11 Jeremy Hazell, SHU 2009-10 Mac Koshwal, DPU 2008-09 Paul Gause, SHU 2007-08 Jeff Xavier, PC 2006-07 Paul Gause, SHU 2005-06 Kyle Lowry, VU 2004-05 Gerry McNamara, SYR 2003-04 Bryant Matthews, VT 2002-03 Marcus Hatten, STJ 2001-02 John Linehan, PC 2000-01 John Linehan, PC 1999-00 Erick Barkley, STJ 1998-99 John Linehan, PC 1997-98 Kellii Taylor, PITT 1996-97 Kellii Taylor, PITT 1996-97 Kellii Taylor, PITT 1995-96 Allen Iverson, GU 1994-95 Allen Iverson, GU 1993-94 Kerry Kittles, VU 1992-93 Joey Brown, GU 1991-92 Jerome Scott, UM 1990-91 Scott Burrell, UConn 1988-89 Eric Murdock, PC 1987-88 Eric Murdock, PC 1987-88 Eric Murdock, PC 1987-88 Eric Murdock, PC 1988-86 Harold Starks, PC 1988-86 Michael Adams, BC 1983-84 Michael Adams, BC 1981-82 Dan Callandrillo, SHU	GP 18 18 18 18 14 14 18 16 16 16 16 16 16 18 18 18 18 18 18 11 17 18 16 16 16 16 16 16 16 16 16 16 16 16 16	38 2. 48 2. 53 2. 34 2. 30 2. 49 2. 43 2. 43 2. 43 2. 45 2. 77 4. 53 3. 47 3. 60 3. 54 3. 55 3. 51 3. 52 3. 53 3. 54 3. 55 3. 56 3. 57 3. 58 3. 59 3. 50	.8.4.7.9.4.1.6.7.2.6.4.5.7.4.4.9.9.1.6.7.2.1.
1979-80 Vin Carahér, BC  ASSISTS	6 16 17	1980-81 Eddie Moss, SYR 1979-80 Bob Dulin, UConn	14 6	34 2. 20 3.	.4 .3
	GP AST. AVG.	BLOCKED SHOTS		B. 1/2 A.	
2014-15         Kris Dunn, PC           2013-14         Bryce Cotton, PC           2012-13         Vincent Council, PC           2010-11         Scoop Jardine, SYR           2009-10         Tory Jackson, ND           2008-09         Levance Fields, Pitt           2007-08         Tory Jackson, ND           2006-07         Tory Jackson, ND           2005-06         Marcus Williams, UConn           2004-05         Marcus Williams, UConn           2003-04         Taliek Brown, UConn           2001-02         Chris Thomas, ND           2001-02         Chris Thomas, ND           2000-01         Omar Cook, STJ           1998-99         Vernon Jennings, UM           1998-99         Vernon Jennings, UM           1997-98         Shaheen Holloway, SHU           1996-97         God Shammgod, PC           1995-96         Lazarus Sims, SYR           1994-95         Kevin Ollie, UConn           1993-94         Abdul Abdullah, PC           1992-93         David Cain, STJ           1999-90         Darelle Porter, PITT           1988-89         Sherman Douglas, SYR           1987-88         Sherman Douglas, SYR           1986-87         Sh	18       139       7.7         18       109       6.1         18       130       7.2         17       136       8.0         18       109       6.1         18       101       5.6         18       147       8.2         18       107       5.9         16       96       6.0         16       137       8.6         16       138       8.4         16       108       6.8         16       130       8.1         16       135       8.44         16       111       6.9         18       119       6.6         18       123       6.8         18       141       7.8         18       123       6.8         18       147       7.8         18       123       6.8         18       147       7.8         18       131       7.3         18       133       7.4         18       126       7.0         16       121       7.6         16       137       8.6	2014-15 Chris Obekpa, STJ 2013-14 Carson Desrosiers, PC 2012-13 Chris Obekpa, St. John's 2011-12 Fab Melo, SYR 2010-11 Rick Jackson, SYR 2009-10 Hamady Ndiaye, RU 2008-09 Hasheem Thabeet, UConn 2007-08 Hasheem Thabeet, UConn 2006-07 Hasheem Thabeet, UConn 2004-05 Jason Fraser, VU 2003-04 Emeka Okafor, UConn 2002-03 Emeka Okafor, UConn 2001-02 Emeka Okafor, UConn 2001-02 Eddie Griffin, SHU 1999-00 Samuel Dalembert, SHU 1998-99 Etan Thomas, SYR 1997-98 Etan Thomas, SYR 1996-97 Jason Lawson, VU 1995-96 Jason Lawson, VU 1994-95 Jason Lawson, VU 1993-94 Donyell Marshall, UConn 1992-93 Conrad McRae, SYR 1991-92 Alonzo Mourning, GU 1980-91 Dikembe Mutombo, GU 1988-89 Alonzo Mourning, GU 1987-88 Tom Greis, VU 1986-87 Charles Smith, PITT 1985-86 Harold Pressley, VU 1984-85 Patrick Ewing, GU 1981-82 Patrick Ewing, GU	GP 16 17 18 15 18 18 18 16 16 16 16 16 18 18 18 18 18 18 16 16 16 16 16 16 16 16 16 16 16 16 16	51 2. 69 3. 89 4. 94 5. 60 3. 68 4. 36 2. 66 4. 70 4. 61 4. 77 4. 61 3. 53 3. 52 2. 56 3. 59 3. 59 3. 59 4. 40 4. 41 43 49 4. 42 49 3. 52 74 4. 65 4. 65 3. 53 3.	.0 .2 .3 .7 .8 .8 .9 .2 .8 .3 .8 .1 .4 .4 .1 .9 .1 .3 .4 .1 .9 .1 .9 .1 .9 .1 .9 .1 .9 .1 .9 .1 .9 .1 .9 .1 .9 .1 .9 .1 .9 .9 .9 .9 .9 .9 .9 .9 .9 .9 .9 .9 .9

5.8 6.5

1980-81

1979-80

Patrick Ewing, GU Dan Schayes, SYR

Burnett Adams, BC

14

81 39

Stewart Granger, VU Stewart Granger, VU Eddie Moss, SYR

1980-81 1979-80

## **BIG EAST Coaching Records**

#### **BIG EAST ALL-TIME WINNINGEST COACHES BY VICTORIES**

BIG EAST ALL-TIME W	INNI	NGEST	COAC	HES BY	VICTO	RIES	5
COACH, TEAM	WON	LOST	PCT.	YEARS		MPIONS	
Jim Boeheim, Syracuse	416	221	.653	34	50	29	.633
Jim Calhoun, Connecticut *	309	181	.631	26	35	19	.648
John Thompson, Georgetown	231	123	.653	20	33	13	.717
Jay Wright, Villanova	159	107	.598	14	13	13	.500
Mike Brey, Notre Dame	146	100	.593	13	10	13	.435
Lou Carnesecca, St. John's	139	80	.635	13	12	11	.522
John Thompson III, Georgetown	133	83	.616	11	14	10	.583
Jamie Dixon, Pittsburgh	127	66	.658	10	12	9	.571
Rick Pitino, PC/Louisville	126	67	.653	10	15	7	.682
Rollie Massimino, Villanova	123	92	.572	12	13	12	.520
Steve Lappas, Villanova	97	79	.551	9	10	8	.556
P.J. Carlesimo, Seton Hall	90	130	.409	12	13	10	.565
Leonard Hamilton, Miami	77	95	.448	10	5	9	.357
Paul Evans, Pittsburgh	76	70	.521	8	4	8	.333
Buzz Williams, Marquette	74	45	.622	6	5	6	.455
Jim O'Brien, Boston College	74	133	.357	11	9	10	.474
Al Skinner, Boston College	74	72	.507	8	8	7	.533
Tim Welsh, Providence	72	101	.416	10	1	9	.100
Mick Cronin, Cincinnati	63	73	.463	7	6	6	.500
Mike Jarvis, St. John's	57	36	.613	5	7	4	.636
Bob Huggins, West Virginia	52	30	.634	4	7	3	.700
Rick Barnes, Providence	52	60	.464	6	5	5	.500
Gale Catlett, West Virginia	49	78	.386	7	1	6	.143
Craig Esherick, Georgetown	46	59	.438	6	5	6	.455
Ben Howland, Pittsburgh	43	29	.597	4	8	3	.727
John Beilein, West Virginia	41	45	.477	5	4	5	.444
Louis Orr, Seton Hall	39	46	.459	5	1	5	.167
Ed Cooley, Providence	38	41	.481	4	4	3	.571
Pete Gillen, Providence	38	43	.469	4	5	4	.556
Dom Perno, Connecticut	38	68	.358	7	1	7	.125
Stan Heath, USF	37	79	.319	6	3	5	.375
Tommy Amaker, Seton Hall	35	39	.473	4	4	4	.500
Kevin Willard, Seton Hall	34	65	.343	5	4	5	.444
Tom Crean, Marquette	34	22	.607	3	3	3	.500
Norm Roberts, St. John's	34	73	.318	5	2	3	.400
Ralph Willard, Pittsburgh	33	64	.340	5	2	5	.286
Gary Williams, Boston College	33	37	.471	4	3	5	.375
Steve Lavin, St. John's *	41	37	.532	4	1	4	.200
Brian Mahoney, St. John's	31	47	.397	4	2	4	.333
Bobby Gonzalez, Seton Hall	29	46	.387	4	2	3	.400
Gary Waters, Rutgers	29	55	.345	5	2	4	.333
Kevin Bannon, Rutgers	27	46	.370	4	3	3	.500
Perry Clark, Miami	27	41	.397	4	1	3	.250
John MacLeod, Notre Dame	27	49	.355	4	0	4	.000
Roy Chipman, Pittsburgh	26	42	.382	4	0	4	.000
Chris Mack, Xavier	22	19	.537	2	3	2	.600
Fran Fraschilla, St. John's	22	17	.564	2	1	2	.333
George Blaney, Seton Hall/UConn*	22	39	.361	3	0	3	.000
Tom Davis, Boston College	21	17	.553	3	1	3	.250
Jerry Wainwright, DePaul	21	53	.284	5	1	2	.333
Keno Davis, Providence	19	39	.328	3	1	3	.250
Mike Rice, Rutgers	18	41	.305	3	2	3	.400
Greg McDermott, Creighton	21	20	.512	2	3	2	.333
Oliver Purnell, DePaul	16	80	.167	5	1	5	.167
Joe Mullaney, Providence	16	52	.235	4	2	4	.333
Fred Hill, Rutgers	13	59	.181	4	0	2	.000
Chris Holtmann, Butler	12	7	.632	1	0	1	.000
Bob Wenzel, Rutgers	11	27	.289	2	0	2	.000
Ricky Stokes, Virginia Tech	10	38	.208	3	0	0	-
Matt Doherty, Notre Dame	9	9	.500	1	1	1	.500
Andy Kennedy, Cincinnati	8	9	.471	1	0	1	.000
Seth Greenberg, Virginia Tech	8	10	.444	1	1	1	.500
Mike Dunlap, St. John's *	6	13	.316	1	Ō	1	.000
Steve Wojciechowski, Marquette	5	15	.250	î	ĭ	î	.500
Gordon Chiesa, Providence	5	12	.294	1	Ō	1	.000
Bill Raftery, Seton Hall	5	17	.227	2	Ö	2	.000
Brandon Miller, Butler	4	15	.211	1	Ö	1	.000
Gary Walters, Providence	4	19	.174	2	1	2	.333
Robert McCullum, USF	4	28	.125	2	Ō	0	-
Hoddy Mahon, Seton Hall	2	13	.133	1	Ö	1	.000
Kevin Clark, St. John's	1	15	.063	1	Ö	Ō	-
Tracy Webster DePaul	1	16	050	Ô	0	1	000

1 16 .059

0

0 1

.000

Tracy Webster, DePaul



John Thompson, Georgetown



Active coaches In **bold**. Overall records include championship games\*

<sup>\*</sup> George Blaney coached three BIG EAST games in 2011-12 for Connecticut in place of Jim Calhoun. Mike Dunlap coached St. John's during the BIG EAST portion of the 2011-12 season in place of Steve Lavin.

### Championship Results



2015 (MADISON SQUARE GARDEN)

First round: No. 10 Creighton 78, No. 7 DePaul 63; No. 9 Marquette 78, No. 8 Seton Hall 56. Quarterfinals: No. 1 Villanova 84, No. 9 Marquette 49; No. 4 Providence 74, No. 5 St. John's 57; No. 2

Georgetown 60, No. 10 Creighton 55; No. 6 Xavier 67, No. 3 Butler 61 (ot).

**Semifinals:** No. 1 Villanova 63, No. 4 Providence 61; No. 6 Xavier 65, No. 2 Georgetown 63.

Final: No. 1 Villanova 69, No. 6 Xavier 52.

**All-Tournament Team:** Vauntes Smith-Rivera (Georgetown), Kris Dunn (Providence), Dylan Ennis (Villanova), Darrun Hilliard (Villanova), Jalen Reynolds, (Xavier).

Dave Gavitt Trophy: Josh Hart (Villanova)

2014 (MADISON SQUARE GARDEN)

First round: No. 10 DePaul 60, No. 7 Georgetown 56; No. 8 Seton Hall 51, No. 9 Butler 50 Quarterfinals: No. 8 Seton Hall 64, No. 1 Villanova

63; No. 4 Providence 79, No. 5 St. John's 74; No. 2 Creighton 84, No. 10 DePaul 62.

No. 2 Creighton 84, No. 10 DePaul 62. No. 3 Xavier 68, No. 6 Marquette 65

**Semifinals:** No. 4. Providence 80, No. 8 Seton Hall 74; No. 2 Creighton 86, No. 3 Xavier 78

Final: No. 4 Providence 65, No. 2 Creighton 58
All-Tournament Team: Doug McDermott (Creighton),
Austin Chatman (Creighton), LaDontae Henton
(Providence), Eugene Teague (Seton Hall), Semaj
Christon (Xavier)

Dave Gavitt Trophy: Bryce Cotton (Providence)

**2013** (MADISON SQUARE GARDEN)

Pat Connaughton (Notre Dame).

Dave Gavitt Trophy: Peyton Siva (Louisville)

First round: No. 12 Seton Hall 46, No. 13 USF 42 (ot); No. 11 Rutgers 76, No. 14 DePaul 57 Second round: No. 9 Cincinnati 61, No. 8 Providence 44; No. 5 Syracuse 75, No. 12 Seton Hall 63; No. 7 Villanova 66, No. 10 St. John's 53; No. 6 Notre Dame 69, No. 11 Rutgers 61 Quarterfinals: No. 1 Georgetown 62, No. 9 Cincinnati 43; No. 5 Syracuse 62, No. 4 Pittsburgh 59; No. 2 Louisville 74, No. 7 Villanova 55; No. 6 Notre Dame 73, No. 3 Marguette 65 Semifinals: No. 5 Syracuse 58. No. 1 Georgetown 55: No. 2 Louisville 69. No. 6 Notre Dame 57 Final: No. 2 Louisville 78. No. 5 Syracuse 61 All-Tournament Team: Russ Smith (Louisville). James Southerland (Syracuse), Brandon Triche (Syracuse), Markel Starks (Georgetown),

**2012** (MADISON SQUARE GARDEN)

First round: No. 9 Connecticut 81, No. 16 DePaul 67; No. 13 Pittsburgh 73, No. 12 St. John's 59; No. 10 Seton Hall 79, No. 15 Providence 47; No. 14 Villanova 70, No. 11 Rutgers 49.

Second round: No. 9 Connecticut 71, No. 8 West Virginia 67 (ot); No. 5 Georgetown 64, No. 13 Pittsburgh 52; No. 7 Louisville 61, No. 10 Seton Hall 55; No. 6 USF 56, No. 14 Villanova 47.

Quarterfinals: No. 1 Syracuse 58, No. 9 Connecticut 55; No. 4 Cincinnati 72, No. 5 Georgetown 70 (2ot); No. 7 Louisville 84, No. 2 Marquette 71; No. 3 Notre Dame 57, No. 6 USF 53.

Semifinals: No. 4 Cincinnati 71, No. 1 Syracuse 68; No. 7 Louisville 64, No. 3 Notre Dame 50. Final: No. 7 Louisville 50, No. 4 Cincinnati 44. All-Tournament Team: Yancy Gates (Cincinnati), Cashmere Wright (Cincinnati), Gorgui Deng (Louisville),

Kyle Kuric (Louisville), Dion Waiters (Syracuse). **Dave Gavitt Trophy:** Peyton Siva (Louisville)

**2011** (MADISON SQUARE GARDEN)

First round: No. 9 Connecticut 97, No. 16 DePaul 71; No. 13 Rutgers 76, No. 12 Seton Hall 70 (ot); No. 15 USF 70, No. 10 Villanova 69; No. 11 Marquette 87, No. 14 Providence 66

Second round: No. 9 Connecticut 79, No. 8 Georgetown 62; No. 5 St. John's 65, No. 13 Rutgers 63; No. 7 Cincinnati 87, No. 15 USF 61; No. 11 Marquette 67, No. 6 West Virginia 61.

Quarterfinals: No. 9 Connecticut 76, No. 1

Pittsburgh 74; No. 4 Syracuse 79, No. 5 St. John's 73; No. 2 Notre Dame 89, No. 7 Cincinnati 51; No. 3 Louisville 54, No. 11 Marquette 56.

Semifinals: No. 9 Connecticut 76, No. 4 Syracuse 71 (ot); No. 3 Louisville 83, No. 2 Notre Dame 77 (ot).

Final: No. 9 Connecticut 69, No. 3 Louisville 66.

All-Tournament Team: Jeremy Lamb (Connecticut), Preston Knowles (Louisville), Peyton Siva (Louisville),

Scott Martin (Notre Dame), Rick Jackson (Syracuse). **Dave Gavitt Trophy:** Kemba Walker (Connecticut).

**2010** (MADISON SQUARE GARDEN)

First round: No. 9 USF 58, No. 16 DePaul 49; No. 13 St. John's 73, No. 12 Connecticut 51; No. 10 Seton Hall 109, No. 15 Providence 106;

No. 11 Cincinnati 69, No. 14 Rutgers 68.

**Second round:** No. 8 Georgetown 69, No. 9 USF 49; No. 5 Marquette 57, No. 13 St. John's 55;

No. 7 Notre Dame 68, No. 10 Seton Hall 56;

No. / Notre Dame 68, No. 10 Seton Hall 56 No. 11 Cincinnati 69, No. 6 Louisville 66.

**Quarterfinals:** No. 8 Georgetown 91, No. 1 Syracuse 84; No. 5 Marquette 80, No. 4 Villanova 76;

No. 7 Notre Dame 50, No. 2 Pittsburgh 45; No. 3 West Virginia 54, No. 11 Cincinnati 51.

Semifinals: No. 8 Georgetown 80, No. 5 Marquette 57; No. 3 West Virginia 53, No. 7 Notre Dame 51. Final: No. 3 West Virginia 60, No. 8 Georgetown 58.

All-Tournament Team: Greg Monroe (Georgetown), Chris Wright (Georgetown), Lazar Hayward (Marquette), Tory Jackson (Notre Dame), Kevin Jones (West Virginia).

Dave Gavitt Trophy: Da'Sean Butler (West Virginia).

2009 (MADISON SQUARE GARDEN)

First round: No. 16 DePaul 67, No. 9 Cincinnati 57; No. 13 St. John's 64, No. 12 Georgetown 59; No. 10 Notre Dame 61, No. 15 Rutgers 50; No. 11 Seton Hall 68, No. 14 USF 54.

Second round: No. 8 Providence 83, No. 16 DePaul 74; No. 5 Marquette 74, No. 13 St. John's 45; No. 7 West Virginia 74, No. 10 Notre Dame 62; No. 6 Syracuse 89, No. 11 Seton Hall 74.

Quarterfinals: No. 1 Louisville 73, No. 8 Providence 55; No. 4 Villanova 76, No. 5 Marquette 75; No. 7 West Virginia 74, No. 2 Pittsburgh 60; No. 6 Syracus 127, No. 3 Connecticut 117 (6ot).

Semifinals: No. 1 Louisville 69, No. 4 Villanova 55; No. 6 Syracuse 74, No. 7 West Virginia 69 (ot). Final: No. 1 Louisville 76, No. 6 Syracuse 66.

All-Tournament Team: A.J. Price (Connecticut), Earl Clark (Louisville), Terrence Williams (Louisville), Eric Devendorf (Syracuse), Devin Ebanks (West Virginia).

Dave Gavitt Trophy: Jonny Flynn (Syracuse).

2008 (MADISON SQUARE GARDEN)

First round: No. 8 Villanova 82, No. 9 Syracuse 63; No. 5 West Virginia 58, No. 12 Providence 53; No. 7 Pittsburgh 70, No. 10 Cincinnati 64; No. 6 Marquette 67, No. 11 Seton Hall 54.

Quarterfinals: No. 1 Georgetown 82, No. 8 Villanova 63; No. 5 West Virginia 78, No. 4 Connecticut 72; No. 7 Pittsburgh 76, No. 2 Louisville 69 (ot); No. 6 Marquette 89, No. 3 Notre Dame 79.

Semifinals: No. 1 Georgetown 72, No. 5 West Virginia 55; No. 7 Pittsburgh 68, No. 6 Marquette 61.

Final: No. 7 Pittsburgh 74, No. 1 Georgetown 65.

All-Tournament Team: Roy Hibbert (Georgetown), Jessie Sapp (Georgetown), Jerel McNeal (Marquette), Levance Fields (Pittsburgh), Joe Alexander (West Virginia).

Dave Gavitt Trophy: Sam Young (Pittsburgh).

2007 (MADISON SQUARE GARDEN)

First round: No. 9 Villanova 75, No. 8 DePaul 67; No. 5 Syracuse 78, No. 12 Connecticut 65; No. 7 West Virginia 92, No. 10 Providence 79; No. 6 Marquette 76, No. 11 St. John's 67.

Quarterfinals: No. 1 Georgetown 62, No. 9 Villanova 57; No. 4 Notre Dame 89, No. 5 Syracuse 83; No. 2 Louisville 82, No. 7 West Virginia 71 (20t); No. 3 Pittsburgh 89, No. 6 Marquette 79.

Semifinals: No. 1 Georgetown 84, No. 4 Notre Dame 82; No. 3 Pittsburgh 65, No. 2 Louisville 59.

Final: No. 1 Georgetown 65, No. 3 Pittsburgh 42.

All-Tournament Team: Roy Hibbert (Georgetown), DaJuan Summers (Georgetown), Terrence Williams (Louisville), Russell Carter (Notre Dame), Antonio

Dave Gavitt Trophy: Jeff Green (Georgetown).

Graves (Pittsburgh).

## Championship Results

2006 (MADISON SQUARE GARDEN)

First round: No. 9 Syracuse 74, No. 8 Cincinnati 73; No. 5 Georgetown 67, No. 12 Notre Dame 63; No. 10 Rutgers 61, No. 7 Seton Hall 48; No. 6 Pittsburgh 61, No. 11 Louisville 56.

Quarterfinals: No. 9 Syracuse 86, No. 1 Connecticut 84 (ot); No. 5 Georgetown 62, No. 4 Marquette 59; No. 2 Villanova 87, No. 10 Rutgers 55; No. 6 Pittsburgh 68, No. 3 West Virginia 57.

Semifinals: No. 9 Syracuse 58, No. 5 Georgetown 57; No. 6 Pittsburgh 68, No. 2 Villanova 54.

Final: No. 9 Syracuse 65, No. 6 Pittsburgh 61.

All-Tournament Team: Aaron Gray (Pittsburgh), Carl Krauser (Pittsburgh), Demetris Nichols (Syracuse), Darryl Watkins (Syracuse), Randy Foye (Villanova).

Dave Gavitt Trophy: Gerry McNamara (Syracuse).

2005 (MADISON SQUARE GARDEN)

First round: No. 8 West Virginia 82, No. 9 Providence 59; No. 7 Georgetown 56, No. 10 Seton Hall 51; No. 11 Rutgers 72, No. 6 Notre Dame 65.

Quarterfinals: No. 8 West Virginia 78, No. 1 Boston College 72; No. 4 Villanova 67, No. 5 Pittsburgh 58; No. 2 Connecticut 66, No. 7 Georgetown 62; No. 3 Syracuse 81, No. 11 Rutgers 57.

Semifinals: No. 8 West Virginia 78, No. 4 Villanova 76; No. 3 Syracuse 67, No. 2 Connecticut 63.

Final: No. 3 Syracuse 68, No. 8 West Virginia 59.

All-Tournament Team: Gerry McNamara (Syracuse), Josh Pace (Syracuse), Mike Gansey (West Virginia), Kevin Pittsnogle (West Virginia), Randy Foye (Villanova).

Dave Gavitt Trophy: Hakim Warrick (Syracuse).

**2004** (MADISON SQUARE GARDEN)

First round: No. 8 Virginia Tech 61, No. 9 Rutgers 58; No. 5 Boston College 68, No. 12 Georgetown 57; No. 7 Notre Dame 65, No. 10 West Virginia 65; No. 11 Villanova 61, No. 5 Seton Hall 60.

Quarterfinals: No. 1 Pittsburgh 74, No. 8 Virginia Tech 61; No. 5 Boston College 57, No. 4 Syracuse 54; No. 2 Connecticut 66, No. 7 Notre Dame 58; No. 11 Villanova 69, No. 3 Providence 66.

Semifinals: Pittsburgh 62, Boston College 53; Connecticut 84, Villanova 67.

Final: Connecticut 61, Pittsburgh 58.

All-Tournament Team: Craig Smith (Boston College), Chris Taft (Pittsburgh), Carl Krauser (Pittsburgh), Jaron Brown (Pittsburgh), Taliek Brown (Connecticut).

2003 (MADISON SQUARE GARDEN)

First round: East No. 5 St. John's 83, West No. 4 Notre Dame 80; East No. 3 Providence 73, West No. 6 West Virginia 50; West No. 5 Georgetown 46, East No. 4 Villanova 41; West No. 3 Seton Hall 67, East No. 6 Miami 52.

Quarterfinals: East No. 1 Boston College 82, East No. 5 St. John's 75 (ot); West No. 2 Pittsburgh 67, East No. 3 Providence 57; West No. 1 Syracuse 74, West No. 5 Georgetown 69; East No. 2 Connecticut 83, West No. 3 Seton Hall 70.

**Semifinals:** Pittsburgh 61, Boston College 48; Connecticut 80, Syracuse 67.

Final: Pittsburgh 74, Connecticut 56.

**All-Tournament Team:** Brandin Knight (Pittsburgh), Ben Gordon (Connecticut), Emeka Okafor (Connecticut), Craig Smith (Boston College), Carmelo Anthony (Syracuse).

Dave Gavitt Trophy: Julius Page (Pittsburgh).

**2002** (MADISON SQUARE GARDEN)

First round: East No. 4 Boston College 60, West No. 5 Rutgers 55; West No. 3 Georgetown 68, East No. 6 Providence 67; East No. 5 Villanova 78, East No. 4 Syracuse 64; East No. 3 St. John's 64, West No. 6 Seton Hall 58.

Quarterfinals: West No. 1 Pittsburgh 76, East No. 4 Boston College 62; East No. 2 Miami 84, West No. 3 Georgetown 76 (ot); East No. 1 Connecticut 72, East No. 5 Villanova 70; West No. 2 Notre Dame 83, East No. 3 St. John's 63. Semifinals: Pittsburgh 76, Miami 71; Connecticut 82, Notre Dame 77.

Final: Connecticut 74, Pittsburgh 65 (20t).

All-Tournament Team: Ben Gordon (Connecticut),
Brandin Knight (Pittsburgh), Ontario Lett (Pittsburgh),
Chris Thomas (Notre Dame), Marcus Barnes (Miami).

Dave Gavitt Trophy: Caron Butler (Connecticut)

**2001** (MADISON SQUARE GARDEN)

First round: East No. 3 Villanova 82, West No. 4 West Virginia 71; West No. 6 Seton Hall 78, East No. 3 St. John's 66; West No. 5 Pittsburgh 78, East No. 4 Miami 69; West No. 3 Syracuse 86, East No. 6 Connecticut 75.

Quarterfinals: East No. 1 Boston College 93, East No. 3 Villanova 79; West No. 6 Seton Hall 58, West No. 2 Georgetown 40; West No. 5 Pittsburgh 66, West No. 1 Notre Dame 54; West No. 3 Syracuse 55, East No. 2 Providence 54.

**Semifinals:** Boston College 75, Seton Hall 48; Pittsburgh 55, Syracuse 54 (ot).

Final: Boston College 79, Pittsburgh 57.

All-Tournament Team: Eddie Griffin (Seton Hall),
Preston Shumpert (Syracuse), Ricardo Greer
(Pittsburgh), Xavier Singletary (Boston College),
Jonathan Beerbohm (Boston College).

Dave Gavitt Trophy: Troy Bell (Boston College).

2000 (MADISON SQUARE GARDEN)

First round: No. 9 Georgetown 70, No. 8 West Virginia 67; No. 4 Connecticut 70, No. 13 Boston College 55; No. 5 Seton Hall 85, No. 12 Providence 65; No. 7 Notre Dame 74, No. 10 Rutgers 62; No. 6 Villanova 65, No. 11 Pittsburgh 55. Quarterfinals: Georgetown 76, No. 1 Syracuse 72; Connecticut 79, Seton Hall 64; No. 2 Miami 61, Notre Dame 58; No. 3 St. John's 75, Villanova 70. Semifinals: Connecticut 70, Georgetown 55; St. John's 58, Miami 57.

Final: St. John's 80, Connecticut 70.

All-Tournament Team: Erick Barkley (St. John's),
Khalid El-Amin (Connecticut), Lavor Postell
(St. John's), Albert Mouring (Connecticut),
Lee Scruggs (Georgetown).

Dave Gavitt Trophy: Bootsy Thornton (St. John's).

1999 (MADISON SQUARE GARDEN)

First round: No. 9 Seton Hall 79, No. 8 Notre Dame 69; No. 4 Syracuse 96, No. 13 Boston College 55; No. 5 Villanova 73, No. 12 West Virginia 61; No. 10 Georgetown 68, No. 7 Providence 66; No. 6 Rutgers 64, No. 11 Pittsburgh 51.

Quarterfinals: No. 1 Connecticut 57, Seton Hall 56; Syracuse 70, Villanova 62; No. 2 Miami 65, Georgetown 54; No. 3 St. John's 77, Rutgers 62.

Semifinals: Connecticut 71, Syracuse 50; St. John's 62, Miami 59.

Final: Connecticut 82, St. John's 63.

All-Tournament Team: Richard Hamilton (Connecticut), Khalid El-Amin (Connecticut), Erick Barkley (St. John's), Tim James (Miami), Etan Thomas (Syracuse).

Dave Gavitt Trophy: Kevin Freeman (Connecticut)

1998 (MADISON SQUARE GARDEN)

First round: No. 8 Providence 72, No. 9 Notre Dame 55; No. 13 Georgetown 62, No. 4 Miami 56; No. 12 Rutgers 72, No. 5 West Virginia 65; No. 7 Villanova 96, No. 10 Pittsburgh 93 (2ot); No. 11 Boston College 97, No. 6 Seton Hall 87 (ot). Quarterfinals: No. 1 Connecticut 64, Providence 55; Rutgers 61, Georgetown 60; No. 2 Syracuse 69, Villanova 66; No. 3 St. John's 91, Boston College 80. Semifinals: Connecticut 64, Rutgers 50; Syracuse 69, St. John's 67 (ot). Final: Connecticut 69, Syracuse 64. All-Tournament Team: Richard Hamilton (Connecticut), Rashamel Jones (Connecticut), Ron Artest (St. John's), Ryan Blackwell (Syracuse), Todd Burgan (Syracuse). Dave Gavitt Trophy: Khalid El-Amin, (Connecticut)

### **Championship Results**



1997 (MADISON SQUARE GARDEN)
First round: No. 8 Syracuse 84, No. 9

First round: No. 8 Syracuse 84, No. 9 Notre Dame 66; No. 4 Providence 77, No. 13 Rutgers 56; No. 5 West Virginia 77, No. 12 Seton Hall 57: No. 7 Miami 76, No. 10 St. John's 68 (ot); No. 6 Pittsburgh 63, No. 11 Connecticut 62.

**Quarterfinals:** No. 1 Villanova 80, Syracuse 70; Providence 76, West Virginia 69; No. 2 Georgetown 63, Miami 59: No. 3 Boston College 76, Pittsburgh 68.

**Semifinals:** Villanova 73, Providence 63; Boston College 70, Georgetown 58.

Final: Boston College 70, Villanova 58

All-Tournament Team: James "Scoonie" Penn (Boston College), Danya Abrams (Boston College), Duane Woodward (Boston College), Tim Thomas (Villanova), Alvin Williams (Villanova), Victor Page (Georgetown).

**Dave Gavitt Trophy:** James "Scoonie" Penn (Boston College)

1996 (MADISON SQUARE GARDEN)

**First round:** No. 9 Seton Hall 80, No. 8 West Virginia 78; No. 4 Syracuse 76, No. 13 Notre Dame 55; No. 5 Boston College 70, No. 12 Pittsburgh 66; No. 7 Miami 77, No. 10 Rutgers 67; No. 6 Providence 80, No. 11 St. John's 72.

**Quarterfinals:** No. 1 Connecticut 79, Seton Hall 58; Syracuse 69, Boston College 61; No. 2 Georgetown 92, Miami 62; No. 3 Villanova 78, Providence 68. **Semifinals:** Connecticut 85, Syracuse 67; Georgetown 84, Villanova 76.

Georgetown 84, Villanova 76.

Final: Connecticut 75, Georgetown 74

All-Tournament Team: Ray Allen (Connecticut),

Allen Iverson (Georgetown), Kerry Kittles (Villanova),

Travis Knight (Connecticut), Victor Page (Georgetown),

John Wallace (Syracuse).

Dave Gavitt Trophy: Victor Page (Georgetown)

1995 (MADISON SQUARE GARDEN)

First round: No. 9 Pittsburgh 74, No. 8 St. John's 71; No. 10 Boston College 89. No. 7 Seton Hall 87 (ot). Quarterfinals: No. 4 Georgetown 69, No. 5 Miami 58; No. 1 Connecticut 81, Pittsburgh 78; No. 2 Villanova 68, Boston College 64; No. 6 Providence 71, No. 3 Syracuse 69 (ot).

**Semifinals:** Villanova 90, Providence 75; Connecticut 88, Georgetown 81.

Final: Villanova 94, Connecticut 78

All-Tournament Team: Kerry Kittles (Villanova),
Jason Lawson (Villanova), Ray Allen (Connecticut),
Austin Croshere (Providence), Allen Iverson
(Georgetown), Danya Abrams (Boston College).

Dave Gavitt Trophy: Kerry Kittles (Villanova)

1994 (MADISON SQUARE GARDEN)

First round: No. 9 St. John's 80, No. 8 Pittsburgh 72; No. 7 Seton Hall 69, No. 10 Miami 51.

**Quarterfinals:** No. 4 Providence 77, No. 5 Villanova 66; No. 1 Connecticut 97, St. John's 77; Seton Hall 81, No. 2 Syracuse 80 (ot); No. 6 Georgetown 81, No. 3 Boston College 58.

**Semifinals:** Providence 69, Connecticut 67; Georgetown 76, Seton Hall 71 (ot).

Final: Providence 74, Georgetown 64.

All-Tournament Team: Michael Smith (Providence), Rob Phelps (Providence), Dickey Simpkins (Providence), George Butler (Georgetown), Othella Harrington (Georgetown), Donyell Marshall (Connecticut).

Dave Gavitt Trophy: Michael Smith (Providence)

1993 (MADISON SQUARE GARDEN)

First round: No. 8 Georgetown 67, No. 9 Miami 40; No. 7 Boston College 74, No. 10 Villanova 70 (ot). Quarterfinals: No. 5 Providence 73, No. 4 Connecticut 55; No. 1 Seton Hall 83, Georgetown 69; No. 2 St. John's 76, Boston College 56; No. 3 Syracuse 55, No. 6 Pittsburgh 50.

**Semifinals:** Seton Hall 69, Providence 60; Syracuse 84, St. John's 72.

Final: Seton Hall 103, Syracuse 70.

All-Tournament Team: Terry Dehere (Seton Hall), Jerry Walker (Seton Hall), Adrian Autry (Syracuse), Lawrence Moten (Syracuse), David Cain (St. John's), Dickey Simpkins (Providence), Arturas Karnishovas (Seton Hall).

Dave Gavitt Trophy: Terry Dehere (Seton Hall)

1992 (MADISON SQUARE GARDEN)

First round: No. 10 Miami 83, No. 7 Pittsburgh 71; No. 8 Boston College 78, No. 9 Providence 68. Quarterfinals: No. 3 St. John's 64, No. 6 Connecticut 59 (ot); No. 2 Georgetown 77, Miami 64; No. 1 Seton Hall 62, Boston College 60; No. 5 Syracuse 55, No. 4 Villanova 52.

**Semifinals:** Syracuse 70, Seton Hall 66; Georgetown 68, St. John's 64.

Final: Syracuse 56, Georgetown 54.

All-Tournament Team: Lawrence Moten (Syracuse), Alonzo Mourning (Georgetown), Dave Johnson (Syracuse), Malik Sealy (St. John's), TerryDehere (Seton Hall), Jerome Scott (Miami).

Dave Gavitt Trophy: Alonzo Mourning (Georgetown)

**1991** (MADISON SQUARE GARDEN)

**First round:** No. 8 Villanova 74, No. 9 Boston College 73.

**Quarterfinals:** No. 4 Seton Hall 70, No. 5 Pittsburgh 69; No. 8 Villanova 70, No. 1

Syracuse 68; No. 7 Providence 72, No. 2 St. John's 64; No. 6 Georgetown 68, No. 3 Connecticut 49.

Semifinals: Seton Hall 74, Villanova 72; Georgetown

71, Providence 55.

Final: Seton Hall 74, Georgetown 62.

All-Tournament Team: Oliver Taylor (Seton Hall), Anthony Avent (Seton Hall), Dikembe Mutombo (Georgetown), Alonzo Mourning (Georgetown), Eric Murdock (Providence), Marc Dowdell (Villanova). Dave Gavitt Trophy: Oliver Taylor (Seton Hall). 1990 (MADISON SQUARE GARDEN)

**First round:** No. 8 Pittsburgh 88, No. 9 Boston College 70.

**Quarterfinals:** No. 2 Connecticut 76, No. 7 Seton Hall 58; No. 3 Georgetown 78, No. 6 Providence 77; No. 1 Syracuse 58, Pittsburgh 55; No. 5 Villanova 70, No. 4 St. John's 60.

**Semifinals:** Connecticut 65, Georgetown 60, Syracuse 73, Villanova 61.

Final: Connecticut 78, Syracuse 75.

All-Tournament Team: John Gwynn (Connecticut), Tate George (Connecticut), Chris Smith (Connecticut), Tom Greis (Villanova), Derrick Coleman (Syracuse), Stephen Thompson (Syracuse).

Dave Gavitt Trophy: Chris Smith (Connecticut).

**1989** (MADISON SQUARE GARDEN)

First round: No. 9 Boston College 81, No. 8 St. John's 74.

Quarterfinals: No. 2 Seton Hall 74, No. 7 Connecticut 66; No. 3 Syracuse 79, No. 6 Providence 76; No. 1 Georgetown 82, Boston College 52; No. 4 Pittsburgh 71, No. 5 Villanova 66.

Semifinals: No. 3 Syracuse 81, No. 2 Seton Hall 78;

No. 1 Georgetown 85, No. 4 Pittsburgh 62. **Final:** No. 1 Georgetown 88, No. 3 Syracuse 79.

All-Tournament Team: Dana Barros (Boston College), Ramon Ramos (Seton Hall), John Morton (Seton Hall), Sherman Douglas (Syracuse), Alonzo Mourning (Georgetown), Charles Smith (Georgetown).

Dave Gavitt Trophy: Charles Smith (Georgetown).

1988 (MADISON SQUARE GARDEN)

First round: No. 9 Connecticut 75, No. 8 Providence 62

Quarterfinals: No. 2 Syracuse 67, No. 7 Boston College 53; No. 6 Seton Hall 61, No. 3 Georgetown 58; No. 4 Villanova 71, No. 5 St. John's 68; No. 1 Pittsburgh 75, No. 9 Connecticut 58.

**Semifinals:** Syracuse 68, Seton Hall 63; Villanova 72, Pittsburgh 69.

Final: Syracuse 85, Villanova 68.

All-Tournament Team: Mark Plansky (Villanova), Sherman Douglas (Syracuse), Doug West (Villanova), Ramon Ramos (Seton Hall), Jerome Lane (Pittsburgh), Stephen Thompson (Syracuse).

Most Valuable Player: Sherman Douglas (Syracuse).

1987 (MADISON SQUARE GARDEN)

First round: No. 8 Boston College 61,

No. 9 Connecticut 59.

**Quarterfinals:** No. 2 Pittsburgh 96, No. 7 Seton Hall 88; No. 3 Syracuse 72, No. 6 Villanova 66; No. 1 Georgetown 56, Boston College 51;

No. 4 Providence 80, No. 5 St. John's 51.

**Semifinals:** Syracuse 99, Pittsburgh 85; Georgetown 84, Providence 66.

Final: Georgetown 69, Syracuse 59.

**All-Tournament Team:** Reggie Williams (Georgetown), Rony Seikaly (Syracuse), Billy Donovan (Providence), Sherman Douglas (Syracuse), Jerome

Lane (Pittsburgh). Most Valuable Player: Reggie Williams

(Georgetown).

1986 (MADISON SQUARE GARDEN)

First round: No. 9 Seton Hall 76, No. 8 Connecticut 66 Quarterfinals: No. 2 Syracuse 102, No. 7 Boston College 79; No. 3 Georgetown 57, No. 6 Pittsburgh 56; No. 1 St. John's 87, Seton Hall 68; No. 4 Villanova 75, No. 5 Providence 63.

Semifinals: St. John's 75, Villanova 64; Syracuse 75, Georgetown 73 (ot).

Final: St. John's 70, Syracuse 69.
All-Tournament Team: Reggie Williams
(Georgetown), Walter Berry (St. John's), Mark Jackson
(St. John's), Rony Seikaly (Syracuse), Dwayne
Washington (Syracuse), Harold Pressley (Villanova).
Most Valuable Player: Dwayne Washington
(Syracuse)

1985 (MADISON SQUARE GARDEN)

**First round:** No. 8 Providence 77, No. 9 Seton Hall 75 (ot).

**Quarterfinals:** No. 2 Georgetown 93, No. 7 Connecticut 62; No. 3 Syracuse 70, No. 6 Boston College 69; No. 4 Villanova 69, No. 5 Pittsburgh 61; No. 1 St. John's 90, Providence 62.

Semifinals: Georgetown 74, Syracuse 65;

St. John's 89, Villanova 74.

Final: Georgetown 92, St. John's 80.

**All-Tournament Team:** Patrick Ewing (Georgetown), Michael Jackson (Georgetown),

Bill Martin (Georgetown), Chris Mullin (St. John's), RafaelAddison (Syracuse), Ed Pinckney (Villanova). **Most Valuable Player**: Patrick Ewing (Georgetown).

#### 1984 (MADISON SQUARE GARDEN)

First round: No. 8 Providence 59, No. 9 Seton Hall 55. Quarterfinals: No. 2 Syracuse 73, No. 7 Connecticut 58; No. 3 Villanova 75, No. 6 Pittsburgh 65; No. 5 St. John's 57, No. 4 Boston College 56; No. 1 Georgetown 70, Providence 50. Semifinals: Syracuse 66, Villanova 65; Georgetown 79, St. John's 68.

Final: Georgetown 82, Syracuse 71 (overtime).

All-Tournament Team: Patrick Ewing (Georgetown),

Michael Jackson (Georgetown), Andre Hawkins
(Syracuse), Dwayne Washington (Syracuse),

Ed Pinckney (Villanova).

Most Valuable Player: Patrick Ewing (Georgetown)

1983 (MADISON SQUARE GARDEN)

First Round: No. 9 Seton Hall 73, No. 8 Providence 64. Quarterfinals: No. 3 St. John's 64, No. 6 Pittsburgh 53; No. 2 Villanova 69, No. 7 Connecticut 68; No. 5 Syracuse 79, No. 4 Georgetown 72; No. 1 Boston College 79, Seton Hall 56.

**Semifinals:** Boston College 80, Syracuse 74; St. John's 91, Villanova 80.

Final: St. John's 85, Boston College 77.

All-Tournament Team: John Garris (Boston College), Jay Murphy (Boston College), Chris Mullin (St. John's), Billy Goodwin (St. John's), Leo Rautins (Syracuse), Stewart Granger (Villanova).

Most Valuable Player: Chris Mullin (St. John's).

1982 (HARTFORD CIVIC CENTER)

Quarterfinals: No. 1 Villanova 88, No. 8 Seton Hall 73; No. 4 Boston College 94, No. 5 Syracuse 92; No. 2 Georgetown 62, No. 7 Providence 48; No. 3 St. John's 54, No. 6 Connecticut 52.

Semifinals: Villanova 74, Boston College 71; Georgetown 57, St. John's 42.

Final: Georgetown 72, Villanova 54.

All-Tournament Team: John Bagley (Boston College), Patrick Ewing (Georgetown), Eric Floyd (Georgetown), Eric Smith (Georgetown), Leo Rautins (Syracuse), Ed Pinckney (Villanova).

Most Valuable Player: Eric Floyd (Georgetown).

1981 (SYRACUSE CARRIER DOME)

Quarterfinals: No. 8 Providence 67, No. 1 Boston College 65; No. 4 Villanova 65, No. 5 Connecticut 54: No. 2 Georgetown 58, No. 7 Seton Hall 52; No. 6 Syracuse 71, No. 3 St. John's 66. Semifinals: Villanova 58, Providence 49 (overtime); Syracuse 67, Georgetown 53.

Final: Syracuse 83, Villanova 80 (3 overtimes).

All-Tournament Team: Eric Floyd (Georgetown).

Tony Bruin (Syracuse), Leo Rautins (Syracuse),

Erich Santifer (Syracuse), Alex Bradley (Villanova),

John Pinone (Villanova).

Most Valuable Player: Leo Rautins (Syracuse).

1980 (PROVIDENCE CIVIC CENTER)

Quarterfinals: No. 3 Georgetown 60, No. 6 Seton Hall 47; No. 4 Connecticut 79, No. 5 Boston College 68; No. 2 St. John's 48, No. 7 Providence 44.

Semifinals: Georgetown 76, St. John's 66; No. 1 Syracuse 92, Connecticut 61.

Final: Georgetown 87, Syracuse 81.

All-Tournament Team: John Duren (Georgetown), Eric Floyd (Georgetown), Craig Shelton (Georgetown), David Russell (St. John's), Louis Orr (Syracuse), Marty Headd (Syracuse).

Most Valuable Player: Craig Shelton (Georgetown).

#### 2014-15

First Team: Kellen Dunham (Butler), D'Vauntes Smith-Rivera (Georgetown), \*LaDontae Henton (Providence), D'Angelo Harrison (St. John's), \*Darrun Hilliard (Villanova).

Second Team: Roosevelt Jones (Butler), Matt Carlino (Marquette), Sir'Dominic Pointer (St. John's), Sterling Gibbs (Seton Hall), Matt Stainbrook (Xavier)

Honorable Mention: Billy Garrett, Jr. (DePaul); Daniel Ochefu (Villanova), Jay Vaughn Pinkston (Villanova) All-Rookie Team: Isaac Copeland (Georgetown), L.J. Peak (Georgetown), Duane Wilson (Marquette), \*Angel Delgado (Seton Hall), Isaiah Whitehead (Seton Hall), \*Trevon Bluiett (Xavier).

Coach of the Year: Jay Wright (Villanova)
Player of the Year: Kris Dunn (Providence), Ryan
Arcidiacono (Villanova)

Defensive Player of the Year: Kris Dunn (Providence), Sir'Dominic Pointer (St. John's) Most Improved Player: Sir'Dominic Pointer (St. John's)

Rookie of the Year: Angel Delgado (Seton Hall)
Sixth Man Award: Josh Hart (Villanova)
Sportmanship Award: Alex Barlow (Butler)
\*unanimous selection

#### 2013-14

First Team: \*Doug McDermott (Creighton), Markel Starks (Georgetown), \*Bryce Cotton (Providence), D'Angelo Harrison (St. John's), James Bell (Villanova), \*Semaj Christon (Xavier)

Second Team: Kellen Dunham (Butler), D'Vauntes Smith-Rivera (Georgetown), Davante Gardner (Marquette), Kadeem Batts (Providence), Fuquan Edwin (Seton Hall), JayVaughn Pinkston (Villanova) Honorable Mention: Ethan Wragge (Creighton), Ryan Arcidiacono (Villanova), Darrun Hilliard (Villanova), Matt Stainbrook (Xavier)

All-Rookie Team: Andrew Chrabascz (Butler), Billy Garrett, Jr. (DePaul), Tommy Hamilton IV (DePaul), Deonte Burton (Marquette), Rysheed Jordan (St. John's), Jaren Sina (Seton Hall), Josh Hart (Villanova) Coach of the Year: Jay Wright (Villanova) Player of the Year: Doug McDermott (Creighton)

Defensive Player of the Year: Fuquan Edwin (Seton Hall) Most Improved Players: Darrun Hilliard & Daniel

Ochefu (Villanova)

Rookie of the Year: Billy Garrett, Jr. (DePaul)

Sixth Man Award: Davante Gardner (Marquette)
Sportmanship Award: Chris Otule (Marquette)



#### 2012-13

First Team: Shabazz Napier (Connecticut), \*Otto Porter (Georgetown), Gorgui Dieng (Louisville), Russ Smith (Louisville), Jack Cooley (Notre Dame),

Bryce Cotton (Providence) Second Team: Sean Kilpatrick (Cincinnati), Vander Blue (Marquette), Jerian Grant (Notre Dame), Michael Carter-Williams (Syracuse), C.J. Fair (Syracuse) Third Team: Markel Starks (Georgetown), Peyton Siva (Louisville), Tray Woodall (Pittsburgh), Brandon Triche (Syracuse), JayVaughn Pinkston (Villanova) Honorable Mention: Davante Gardner (Marquette), Kadeem Batts (Providence), JaKarr Sampson (St. John's), Fugan Edwin (Seton Hall) All-Rookie Team: Omar Calhoun (Connecticut), D'Vauntes Smith-Rivera (Georgetown), Steven Adams (Pittsburgh), Chris Obekpa (St. John's), JaKarr Sampson (St. John's), Ryan Arcidiacono (Villanova) Coach of the Year: John Thompson III (Georgetown) Player of the Year: Otto Porter (Georgetown)

Most Improved Players: Kadeem Batts (Providence), Michael Carter-Williams (Syracuse) Rookie of the Year: JaKarr Sampson (St. John's) Sixth Man Award: Davante Gardner (Marquette) Sportmanship Award: Junior Cadougan (Marquette)

Defensive Player of the Year: Gorgui Dieng

#### 2011-12

(Louisville)

First Team: Jeremy Lamb (Connecticut), Jason Clark (Georgetown), Jae Crowder (Marquette), Darius Johnson-Odom (Marquette), Kris Joseph (Syracuse), Kevin Jones (West Virginia)

Second Team: Sean Kilpatrick (Cincinnati), Jack Cooley (Notre Dame), Jordan Theodore (Seton Hall), Scoop Jardine (Syracuse), Maalik Wayns (Villanova) Third Team: Henry Sims (Georgetown), Vincent Council (Providence), Herb Pope (Seton Hall), Dion Waiters (Syracuse), Darryl Bryant (West Virginia) Honorable Mention: Cleveland Melvin (DePaul), Hollis Thompson (Georgetown), Kyle Kuric (Louisville), Ashton Gibbs (Pittsburgh), Moe Harkless (St. John's) All-Rookie Team: Andre Drummond (Connecticut), Chane Behanan (Louisville), Jerian Grant (Notre Dame), LaDontae Henton (Providence), Moe Harkless (St. John's), D'Angelo Harrison (St. John's), Anthony Collins (USF)

Coach of the Year: Stan Heath (USF) Player of the Year: Jae Crowder (Marquette) Defensive Player of the Year: Fab Melo (Syracuse) Most Improved Player: Jack Cooley (Notre Dame) Rookie of the Year: Moe Harkless (St. John's) Sixth Man Award: Dion Waiters (Syracuse) Sportmanship Award: Jason Clark (Georgetown)

#### 2010-11

First Team: Kemba Walker (Connecticut), Austin Freeman (Georgetown), Ben Hansbrough (Notre Dame), Ashton Gibbs (Pittsburgh), Marshon Brooks (Providence), Dwight Hardy (St. John's) Second Team: Preston Knowles (Louisville), Darius Johnson-Odom (Marguette), Brad Wanamaker (Pittsburgh), Rick Jackson (Syracuse), Corey Fisher (Villanova)

Third Team: Chris Wright (Georgetown), Tim Abromaitis (Notre Dame), Jeremy Hazell (Seton Hall), Kris Joseph (Syracuse), Corey Stokes (Villanova) Honorable Mention: Peyton Siva (Louisville), Jimmy Butler (Marquette), Scoop Jardine (Syracuse), Kevin Jones (West Virginia)

All-Rookie Team: Sean Kilpatrick (Cincinnati), Jeremy Lamb (Connecticut), Shabazz Napier (Connecticut), Cleveland Melvin (DePaul), Brandon Young (DePaul), Gilvydas Biruta (Rutgers) Coach of the Year: Mike Brey (Notre Dame) Player of the Year: Ben Hansbrough (Notre Dame) **Defensive Player of the Year:** Rick Jackson (Syracuse) Most Improved Player: Dwight Hardy (St. John's) Rookie of the Year: Cleveland Melvin (DePaul) Sixth Man Award: Justin Burrell (St. John's) **Sportmanship Award:** Brad Wanamaker (Pittsburgh)

#### 2009-10

First Team: Greg Monroe (Georgetown), Luke Harangody (Notre Dame), Dominique Jones (USF), Wes Johnson (Syracuse), Scottie Reynolds (Villanova), Da'Sean Butler (West Virginia)

Second Team: Austin Freeman (Georgetown), Lazar Hayward (Marquette), Ashton Gibbs (Pittsburgh), Jeremy Hazell (Seton Hall), Andy Rautins (Syracuse) Third Team: Jerome Dyson (Connecticut), Kemba Walker (Connecticut), Samardo Samuels (Louisville), Corey Fisher (Villanova), Devin Ebanks (West Virginia) Honorable Mention: Jimmy Butler (Marquette), Tim Abromaitis (Notre Dame), Jamine Peterson (Providence)

All-Rookie Team: Lance Stephenson (Cincinnati), Alex Oriakhi (Connecticut), Vincent Council (Providence), Dane Miller (Rutgers), Brandon Triche (Syracuse), Maalik Wayns (Villanova)

Coach of the Year: Jim Boeheim (Syracuse) Player of the Year: Wes Johnson (Syracuse) Defensive Player of the Year: Hamady Ndiaye

Most Improved Player: Ashton Gibbs (Pittsburgh) Rookie of the Year: Lance Stephenson (Cincinnati) **Sixth Man Award:** Kris Joseph (Syracuse) **Sportmanship Award:** Tory Jackson (Notre Dame)

#### 2008-09

First Team: Hasheem Thabeet (Connecticut), Terrence Williams (Louisville), Jerel McNeal (Marquette), Luke Harangody (Notre Dame), DeJuan Blair (Pittsburgh), Sam Young (Pittsburgh). Second Team: A.J. Price (Connecticut), Wesley Matthews (Marguette), Jonny Flynn (Syracuse), Dante Cunningham (Villanova), Da'Sean Butler (West Virginia).

Third Team: Deonta Vaughn (Cincinnati), Jeff Adrien (Connecticut), Earl Clark (Louisville), Levance Fields (Pittsburgh), Jeremy Hazell (Seton Hall).

Honorable Mention: Weyinmi Efejuku (Providence), Dominique Jones (USF), Scottie Reynolds (Villanova), Alex Ruoff (West Virginia).

All-Rookie Team: Yancy Gates (Cincinnati), Kemba Walker (Connecticut), Greg Monroe (Georgetown), Samardo Samuels (Louisville), Mike Rosario (Rutgers), Devin Ebanks (West Virginia).

Coach of the Year: Jay Wright (Villanova) Players of the Year: Hasheem Thabeet (Connecticut)

and DeJuan Blair (Pittsburgh)

Defensive Player of the Year: Hasheem Thabeet (Connecticut)

Most Improved Player: Dante Cunningham (Villanova)

Rookie of the Year: Greg Monroe (Georgetown) Sixth Man Award: Corey Fisher (Villanova) Sportmanship Award: Alex Ruoff (West Virginia)

#### 2007-08

First Team: Deonta Vaughn (Cincinnati), Jeff Adrien (Connecticut), \*A.J. Price (Connecticut), \*Roy Hibbert (Georgetown), \*David Padgett (Louisville), \*Luke Harangody (Notre Dame), Kyle McAlarney (Notre Dame), Sam Young (Pittsburgh), Brian Laing (Seton Hall), Kentrell Gransberry (USF), Joe Alexander (West Virginia).

Second Team: Hasheem Thabeet (Connecticut), Jonathan Wallace (Georgetown), Draelon Burns (DePaul), Terrence Williams (Louisville), Lazar Hayward (Marquette), Dominic James (Marquette), Jerel McNeal (Marquette), Donte' Greene (Syracuse), Paul Harris (Syracuse), Scottie Reynolds (Villanova). Honorable Mention: DeJuan Blair (Pittsburgh), Geoff McDermott (Providence), Anthony Mason, Jr. (St. John's), Dominique Jones (USF), Jonny Flynn (Syracuse).

All-Rookie Team: Mac Koshwal (DePaul), Dar Tucker (DePaul), Austin Freeman (Georgetown), \*DeJuan Blair (Pittsburgh), Corey Chandler (Rutgers), Justin Burrell (St. John's), Jeremy Hazell (Seton Hall), \*Dominique Jones (USF), \*Jonny Flynn (Syracuse), \*Donte' Greene (Syracuse), Corey Fisher (Villanova). Coach of the Year: Mike Brey (Notre Dame) Player of the Year: Luke Harangody (Notre Dame) Defensive Player of the Year: Hasheem Thabeet (Connecticut)

Most Improved Player: Sam Young (Providence) Rookies of the Year: DeJuan Blair (Pittsburgh)

and Jonny Flynn (Syracuse)

Sixth Man Award: Patrick Ewing, Jr. (Georgetown) Sportmanship Award: Ronald Ramon (Pittsburgh) and Darris Nichols (West Virginia)

#### 2006-07

First Team: \*Jeff Green (Georgetown), \*Roy Hibbert (Georgetown), Dominic James (Marquette), Russell Carter (Notre Dame), Colin Falls (Notre Dame), \*Aaron Gray (Pittsburgh), \*Herbert Hill (Providence), Lamont Hamilton (St. John's), \*Demetris Nichols (Syracuse), Curtis Sumpter (Villanova), Frank Young (West Virginia)

Second Team: Jeff Adrien (Connecticut), Wilson Chandler (DePaul), Sammy Meija (DePaul), David Padgett (Louisville), Terrence Williams (Louisville), Jerel McNeal (Marquette), Levance Fields (Pittsburgh), Brian Laing (Seton Hall), Kentrell Gransberry (USF), Scottie Reynolds (Villanova). Honorable Mention: Draelon Burns (DePaul), Jonathan Wallace (Georgetown), Sharaud Curry (Providence), Geoff McDermott (Providence), McHugh Mattis (USF), Eric Devendorf (Syracuse), Mike Nardi (Villanova)

All-Rookie Team: Deonta Vaughn (Cincinnati),
\*Jerome Dyson (Connecticut), Hasheem Thabeet
(Connecticut), DaJuan Summers (Georgetown),
Edgar Sosa (Louisville), Luke Harangody (Notre
Dame), Tory Jackson (Notre Dame), \*Eugene Harvey
(Seton Hall), Paul Harris (Syracuse), \*Scottie
Reynolds (Villanova), Da'Sean Butler (West Virginia).
Coach of the Year: Mike Brey (Notre Dame)
Player of the Year: Jeff Green (Georgetown)

Most Improved Player: Herbert Hill (Providence)
Rookie of the Year: Scottie Reynolds (Villanova)
Sportmanship Award: Brandon Jenkins (Louisville)

Defensive Player of the Year: Jerel McNeal

#### 2005-06

(Marguette)

First Team: Eric Hicks (Cincinnati), \*Rudy Gay (Connecticut), \*Steve Novak (Marquette), Chris Quinn (Notre Dame), Aaron Gray (Pittsburgh), Quincy Douby (Rutgers), Gerry McNamara (Syracuse), \*Randy Foye (Villanova), \*Allan Ray (Villanova), Mike Gansey (West Virginia), Kevin Pittsnogle (West Virginia). Second Team: Hilton Armstrong (Connecticut), Marcus Williams (Connecticut), Jeff Green (Georgetown), Roy Hibbert (Georgetown), Taquan Dean (Louisville), Carl Krauser (Pittsburgh), Donnie McGrath (Providence), Donald Copeland (Seton Hall), Kelly Whitney (Seton Hall), Kyle Lowry (Villanova). Honorable Mention: James White (Cincinnati), Rashad Anderson (Connecticut), Josh Boone (Connecticut), Dominic James (Marquette), Lamont Hamilton (St. John's), Solomon Jones (USF). All-Rookie Team: \*Devan Downey (Cincinnati), Jeff Adrien (Connecticut), \*Wilson Chandler (DePaul), Sam Young (Pittsburgh), \*Dominic James (Marguette), Jerel McNeal (Marguette), Sharaud Curry (Providence), Geoff McDermott (Providence), JR Inman (Rutgers), Anthony Farmer (Rutgers), Eric Devendorf (Syracuse).

Coach of the Year: Jay Wright (Villanova)
Player of the Year: Randy Foye (Villanova)
Defensive Player of the Year: Hilton Armstrong
(Connecticut)

Most Improved Player: Aaron Gray (Pittsburgh) Rookie of the Year: Dominic James (Marquette) Sportmanship Award: Chris Quinn (Notre Dame)

#### 2004-05

First Team: Jared Dudley (Boston College), Craig Smith (Boston College), Chevon Troutman (Pittsburgh), Ryan Gomes (Providence), Gerry McNamara (Syracuse), Hakim Warrick (Syracuse). Second Team: Josh Boone (Connecticut), Charlie Villanueva (Connecticut), Karl Krauser (Pittsburgh), Allan Ray (Villanova), Curtis Sumpter (Villanova). Third Team: Marcus Williams (Connecticut), Brando

Third Team: Marcus Williams (Connecticut), Brandon Bowman (Georgetown), Chris Thomas (Notre Dame), Daryll Hill (St. John's), Randy Foye (Villanova).

**Honorable Mention:** Jeff Green (Georgetown), Chris Taft (Pittsburgh), Josh Pace (Syracuse), Tyrone Sally (West Virginia).

All-Rookie Team: Sean Williams (Boston College), Rudy Gay (Connecticut), Jeff Green (Georgetown), Ronald Ramon (Pittsburgh), Ollie Bailey (Rutgers), Kyle Lowry (Villanova).

Coach of the Year: Al Skinner (Boston College)
Player of the Year: Hakim Warrick (Syracuse)
Defensive Player of the Year: Josh Boone
(Connecticut)

Most Improved Players: Jared Dudley (Boston College) and Marcus Williams (Connecticut)
Rookies of the Year: Rudy Gay (Connecticut)
and Jeff Green (Georgetown)

Sportmanship Award: Josh Pace (Syracuse)

#### 2003-04

First Team: Craig Smith (Boston College), Ben Gordon (Connecticut), Emeka Okafor (Connecticut), Ryan Gomes (Providence), Andre Barrett (Seton Hall), Hakim Warrick (Syracuse), Bryant Matthews (Virginia Tech) Second Team: Darius Rice (Miami), Chris Thomas (Notre Dame), Jaron Brown (Pittsburgh), Carl Krauser (Pittsburgh), Gerry McNamara (Syracuse)
Third Team: Gerald Riley (Georgetown), Chris Taft

(Pittsburgh), Herve Lamizana (Rutgers), Allan Ray (Villanova), Curtis Sumpter (Villanova)

Hangrahla Mantion, Taliak Prove (Connecticut)

Honorable Mention: Taliek Brown (Connecticut), Torin Francis (Notre Dame), Julius Page (Pittsburgh), Kelly Whitney (Seton Hall)

All-Rookie Team: Jared Dudley (Boston College), Josh Boone (Connecticut), Charlie Villanueva (Connecticut), Guillermo Diaz (Miami), Chris Taft (Pittsburgh), Quincy Douby (Rutgers), Mike Nardi (Villanova)

Coach of the Year: Jamie Dixon (Pittsburgh)
Player of the Year: Emeka Okafor (Connecticut)
Defensive Player of the Year: Emeka Okafor
(Connecticut)

Most Improved Player: Carl Krauser (Pittsburgh)
Rookie of the Year: Chris Taft (Pittsburgh)
Sportmanship Award: Jaron Brown (Pittsburgh)

#### 2002-03

First Team: Troy Bell (Boston College), Emeka Okafor (Connecticut), Mike Sweetney (Georgetown), Matt Carroll (Notre Dame), Marcus Hatten (St. John's), Carmelo Anthony (Syracuse) **Second Team:** Craig Smith (Boston College), Ben Gordon (Connecticut), Chris Thomas (Notre Dame), Brandin Knight (Pittsburgh), Ryan Gomes (Providence), Andre Barrett (Seton Hall) Third Team: Darius Rice (Miami), Julius Page (Pittsburgh), Chevon Troutman (Pittsburgh), Hakim Warrick (Syracuse), Drew Schifino (West Virginia) Honorable Mention: James Jones (Miami), Ontario Lett (Pittsburgh), Gary Buchanan (Villanova), Ricky Wright (Villanova), Bryant Matthews (Virginia Tech), Terry Taylor (Virginia Tech) All-Rookie Team: Craig Smith (Boston College),

Torin Francis (Notre Dame), Donnie McGrath (Providence), Kelly Whitney (Seton Hall), Carmelo Anthony (Syracuse), Gerry McNamara (Syracuse), Kevin Pittsnogle (West Virginia)

Coach of the Year: Louis Orr (Seton Hall)
Player of the Year: Troy Bell (Boston College)
Defensive Player of the Year: Emeka Okafor
(Connecticut)

Most Improved Player: Hakim Warrick (Syracuse) Rookie of the Year: Carmelo Anthony (Syracuse) Sportmanship Award: Kueth Duany (Syracuse)

#### 2001-02

First Team: Troy Bell (Boston College), Caron Butler (Connecticut), Michael Sweetney (Georgetown), Ryan Humphrey (Notre Dame), Brandin Knight (Pittsburgh), Marcus Hatten (St. John's), Preston Shumpert (Syracuse)

Second Team: Darius Rice (Miami), John Salmons (Miami), John Linehan (Providence), Rashod Kent (Rutgers), Ricky Wright (Villanova)

Third Team: Emeka Okafor (Connecticut), Kevin Braswell (Georgetown), James Jones (Miami), Chris Thomas (Notre Dame), DeShaun Williams (Syracuse), Chris Moss (West Virginia).

Honorable Mention: David Graves (Notre Dame), Jaron Brown (Pittsburgh), Julius Page (Pittsburgh), Jerome Coleman (Rutgers), Gary Buchanan (Villanova)

All-Rookie Team: Ben Gordon (Connecticut), Emeka Okafor (Connecticut), Chris Thomas (Notre Dame), Ryan Gomes (Providence), John Allen (Seton Hall) Coach of the Year: Ben Howland (Pittsburgh) Players of the Year: Caron Butler (Connecticut) and Brandin Knight (Pittsburgh)

**Defensive Player of the Year:** John Linehan (Providence)

Most Improved Player: Brandin Knight (Pittsburgh) Rookie of the Year: Chris Thomas (Notre Dame)



#### 2000-01

First Team: Troy Bell (Boston College), Troy Murphy (Notre Dame), Preston Shumpert (Syracuse), Michael Bradley (Villanova), Calvin Bowman (West Virginia) Second Team: Kevin Braswell (Georgetown), Ricardo Greer (Pittsburgh), John Linehan (Providence), Eddie Griffin (Seton Hall), Damone Brown (Syracuse). Third Team: Caron Butler (Connecticut), John Salmons (Miami), Ryan Humphrey (Notre Dame), Todd Billet (Rutgers), Omar Cook (St. John's) Honorable Mention: Albert Mouring (Connecticut), Michael Sweetney (Georgetown), Darius Lane (Seton Hall).

All-Rookie Team: Caron Butler (Connecticut), Michael Sweetney (Georgetown), Darius Rice (Miami), Omar Cook (St. John's), Eddie Griffin (Seton Hall) Coach of the Year: Al Skinner (Boston College) Players of the Year: Troy Murphy (Notre Dame) and Troy Bell (Boston College)

Defensive Player of the Year: John Linehan (Providence)

Most Improved Players: Preston Shumpert (Syracuse) and Calvin Bowman (West Virginia) Rookie of the Year: Eddie Griffin (Seton Hall)

#### 1999-2000

First Team: Khalid El-Amin (Connecticut), Troy Murphy (Notre Dame), Erick Barkley (St. John's), Jason Hart (Syracuse), Etan Thomas (Syracuse) Second Team: Johnny Hemsley (Miami), Ricardo Greer (Pittsburgh), Lavor Postell (St. John's), Shaheen Holloway (Seton Hall), Malik Allen (Villanova) Third Team: Ruben Boumtje Boumtje (Georgetown), Mario Bland (Miami), Bootsy Thornton (St. John's), Ryan Blackwell (Syracuse), Marcus Goree (West Virginia)

All-Rookie Team: Troy Bell (Boston College), Darius Lane (Seton Hall), Anthony Glover (St. John's), Samuel Dalembert (Seton Hall), Gary Buchanan (Villanova) Coach of the Year: Jim Boeheim (Syracuse) Player of the Year: Troy Murphy (Notre Dame) Defensive Player of the Year: Etan Thomas (Syracuse) Most Improved Players: Ricardo Greer (Pittsburgh) and Shaheen Holloway (Seton Hall)

Rookie of the Year: Troy Bell (Boston College)

#### 1998-99

First Team: Richard Hamilton (Connecticut), Tim James (Miami), Johnny Hemsley (Miami), Jamel Thomas (Providence), Ron Artest (St. John's). Second Team: Khalid El-Amin (Connecticut), Troy Murphy (Notre Dame), Bootsy Thornton (St. John's), Etan Thomas (Syracuse), Marcus Goree (West Virginia). Third Team: Vonteego Cummings (Pittsburgh), Isaac Hawkins (Pittsburgh), Rob Hodgson (Rutgers), Jason Hart (Syracuse), John Celestand (Villanova) All-Rookie Team: Kevin Braswell (Georgetown), Anthony Perry (Georgetown), Troy Murphy (Notre Dame), Dahntay Jones (Rutgers), Erick Barkley (St. John's) Coach of the Year: Leonard Hamilton (Miami) Players of the Year: Richard Hamilton (Connecticut) and Tim James (Miami)

Defensive Player of the Year: Etan Thomas (Syracuse) Most Improved Player: Johnny Hemsley (Miami) Rookie of the Year: Troy Murphy (Notre Dame)

#### 1997-98

First Team: Richard Hamilton (Connecticut), Tim James (Miami), Pat Garrity (Notre Dame), Felipe Lopez (St. John's), Damian Owens (West Virginia). Second Team: Vonteego Cummings (Pittsburgh), Jamel Thomas (Providence), Zendon Hamilton (St. John's), Levell Sanders (Seton Hall), Todd Burgan (Syracuse) Third Team: Antonio Granger (Boston College), Duane Woodward (Boston College), Khalid El-Amin (Connecticut), Shaheen Holloway (Seton Hall), Etan Thomas (Syracuse).

All-Rookie Team: Khalid El-Amin (Connecticut), Martin Inglesby (Notre Dame), Ricardo Greer (Pittsburgh), Jeff Greer (Rutgers), Ron Artest (St. John's)

Coach of the Year: Jim Calhoun (Connecticut) Player of the Year: Richard Hamilton (Connecticut) Defensive Player of the Year: Damian Owens (West Virginia)

Most Improved Player: Etan Thomas (Syracuse) Rookie of the Year: Khalid El-Amin (Connecticut)

#### 1996-97

First Team: Danya Abrams (Boston College). Victor Page (Georgetown), Pat Garrity (Notre Dame), Austin Croshere (Providence), Alvin Williams

Second Team: Tim James (Miami), Vonteego Cummings (Pittsburgh), Zendon Hamilton (St. John's), Shaheen Holloway (Seton Hall), Otis Hill (Syracuse), Jason Lawson (Villanova)

Third Team: Derrick Brown (Providence), Felipe Lopez (St. John's), Jason Cipolla (Syracuse), Tim Thomas (Villanova), Damian Owens (West Virginia), All-Rookie Team: Richard Hamilton (Connecticut), Earl Johnson (Rutgers), Shaheen Holloway (Seton Hall), Jason Hart (Syracuse), Tim Thomas (Villanova) Coach of the Year: John MacLeod (Notre Dame) Player of the Year: Pat Garrity (Notre Dame) Defensive Player of the Year: Jason Lawson (Villanova)

Most Improved Player: Ya Ya Dia (Georgetown) Rookie of the Year: Tim Thomas (Villanova)

#### 1995-96

First Team: Danya Abrams (Boston College), Kerry Kittles (Villanova), John Wallace (Syracuse), Ray Allen (Connecticut), Allen Iverson (Georgetown). Second Team: Zendon Hamilton (St. John's), Jason Lawson (Villanova), Adrian Griffin (Seton Hall), Damon Santiago (Rutgers), Doron Sheffer (Connecticut) Third Team: Austin Croshere (Providence), Pat Garrity (Notre Dame), Damian Owens (West Virginia), Othella Harrington (Georgetown), Jerome Williams (Georgetown) All-Rookie Team: Tim James (Miami), Gordon Malone (West Virginia), Geoff Billet (Rutgers), Victor Page (Georgetown), James "Scoonie" Penn (Boston College), God Shammgod (Providence). Coachs of the Year: Jim Calhoun (Connecticut) and Jim O'Brien (Boston College)

Player of the Year: Ray Allen (Connecticut) Defensive Player of the Year: Allen Iverson (Georgetown)

Rookie of the Year: James "Scoonie" Penn (Boston College)

#### 1994-95

First Team: Danya Abrams (Boston College), Eric Williams (Providence), John Wallace (Syracuse), Ray Allen (Connecticut), Lawrence Moten (Syracuse), Kerry Kitties (Villanova)

Second Team: Jaime Peterson (Pittsburgh), Eric Eberz (Villanova), Jason Lawson (Villanova), Doron Sheffer (Connecticut), Allen Iverson (Georgetown)

Third Team: Adrian Griffin (Seton Hall), Donny Marshall (Connecticut), Jerome Williams (Georgetown), Constantin Popa (Miami), Felipe Lopez (St. John's), Kevin Ollie (Connecticut).

All-Rookie Team: Donnell Williams (Seton Hall), Zendon Hamilton (St. John's), Allen Iverson (Georgetown), Kevin Norris (Miami), Felipe Lopez (St. John's)

Coach of the Year: Leonard Hamilton (Miami) Player of the Year: Kerry Kittles (Villanova) Defensive Player of the Year: Allen Iverson (Georgetown)

Rookie of the Year: Allen Iverson (Georgetown)

#### 1993-94

First Team: Donyell Marshall (Connecticut), Bill Curley (Boston College), Kerry Kittles (Villanova), Lawrence Moten (Syracuse), Adrian Autry (Syracuse). Second Team: Michael Smith (Providence), Othella Harrington (Georgetown), Arturas Karnishovas (Seton Hall), John Wallace (Syracuse), Howard Eisley (Boston College).

Third Team: Eric Mobley (Pittsburgh), Shawnelle Scott (St. John's), Donny Marshall (Connecticut), Jerry McCullough (Pittsburgh), Doron Sheffer (Connecticut).

All-Rookie Team: Danya Abrams (Boston College), Otis Hill (Syracuse), Jason Lawson (Villanova), Ray Allen (Connecticut), Doron Sheffer (Connecticut). Coach of the Year: Jim Calhoun (Connecticut) Player of the Year: Donyell Marshall (Connecticut) Defensive Player of the Year: Donyell Marshall (Connecticut)

Rookie of the Year: Doron Sheffer (Connecticut)

#### 1992-93

First Team: Bill Curley (Boston College), Donyell Marshall (Connecticut), Lawrence Moten (Syracuse), David Cain (St. John's), Terry Dehere (Seton Hall). Second Team: Arturas Karnishovas (Seton Hall), Shawnelle Scott (St. John's), Michael Smith (Providence), Howard Eisley (Boston College), Jerry McCullough (Pittsburgh).

Third Team: Constantin Popa (Miami), Lamont Middleton (St. John's), Jerry Walker (Seton Hall), Adrian Autry (Syracuse), Scott Burrell (Connecticut). All-Rookie Team: Othella Harrington (Georgetown), Kerry Kittles (Villanova), John Wallace (Syracuse), Michael Brown (Providence), Steve Edwards (Miami). Coach of the Year: Brian Mahoney (St. John's) Player of the Year: Terry Dehere (Seton Hall) Defensive Player of the Year: Jerry Walker (Seton Hall) Rookie of the Year: Othella Harrington (Georgetown)

# All-BIG EAST Honors

#### 1991-92

First Team: Alonzo Mourning (Georgetown),
Malik Sealy (St. John's), Dave Johnson (Syracuse),
Chris Smith (Connecticut), Terry Dehere (Seton Hall).
Second Team: Bill Curley (Boston College),
Scott Burrell (Connecticut), Jerry Walker (Seton Hall),
Sean Miller (Pittsburgh), Lance Miller (Villanova).
Third Team: Rod Sellers (Connecticut),
Darren Morningstar (Pittsburgh), Michael Smith
(Providence), Marques Bragg (Providence), Joey
Brown (Georgetown), Lawrence Moten (Syracuse)
All-Rookie Team: Donyell Marshall (Connecticut),
Orlando Antigua (Pittsburgh), Michael Smith
(Providence), Irvin Church (Georgetown), Lawrence
Moten (Syracuse)

Coach of the Year: John Thompson (Georgetown)
Player of the Year: Alonzo Mourning (Georgetown)
Defensive Player of the Year: Alonzo Mourning
(Georgetown)

Rookie of the Year: Lawrence Moten (Syracuse)

#### 1990-91

First Team: Billy Owens (Syracuse), Malik Sealy (St. John's), Dikembe Mutombo (Georgetown), Terry Dehere (Seton Hall), Eric Murdock (Providence) Second Team: Dave Johnson (Syracuse), Brian Shorter (Pittsburgh), Anthony Avent (Seton Hall), Chris Smith (Connecticut), Jason Buchanan (St. John's) Third Team: Scott Burrell (Connecticut), Alonzo Mourning (Georgetown), Robert Werdann (St. John's), Jason Matthews (Pittsburgh), Lance Miller (Villanova) All-Rookie Team: Billy Curley (Boston College), Robert Churchwell (Georgetown), Jerry Walker (Seton Hall), Adrian Autry (Syracuse), Charles Harrison (Georgetown)

Coach of the Year: Jim Boeheim (Syracuse)
Player of the Year: Billy Owens (Syracuse)
Defensive Player of the Year: Dikembe Mutombo
(Georgetown)

Rookie of the Year: Billy Curley (Boston College)

#### 1989-90

First Team: Mark Tilimon (Georgetown),
Alonzo Mourning (Georgetown), Brian Shorter
(Pittsburgh), Greg "Boo" Harvey (St. John's),
Derrick Coleman (Syracuse), Billy Owens (Syracuse)
Second Team: Chris Smith (Connecticut), Dikembe
Mutombo (Georgetown), Carlton Screen (Providence),
Malik Sealy (St. John's), Stephen Thompson (Syracuse)
Third Team: Tate George (Connecticut),
Nadav Henefeld (Connecticut), Dwayne Bryant
(Georgetown), Jason Matthews (Pittsburgh),
Marty Conlon (Providence)

All-Rookie Team: Nadav Henefeld (Connecticut), Scott Burrell (Connecticut), Terry Dehere (Seton Hall), Michael Edwards (Syracuse), Lance Miller (Villanova). Coach of the Year: Jim Calhoun (Connecticut) Player of the Year: Derrick Coleman (Syracuse) Defensive Players of the Year: Dikembe Mutombo and Alonzo Mourning (Georgetown)

Rookie of the Year: Nadav Henefeld (Connecticut)

#### 1988-89

First Team: Sherman Douglas (Syracuse), Charles Smith (Georgetown), Ramon Ramos (Seton Hall), Brian Shorter (Pittsburgh), Derrick Coleman (Syracuse) Second Team: Dana Barros (Boston College), Stephen Thompson (Syracuse), Jayson Williams (St. John's), Alonzo Mourning (Georgetown), Cliff Robinson (Connecticut)

Third Team: Eric Murdock (Providence), Jason Matthews (Pittsburgh), John Morton (Seton Hall), Andrew Gaze (Seton Hall), Doug West (Villanova) All-Rookie Team: Malik Sealy (St. John's), Brian Shorter (Pittsburgh), Alonzo Mourning (Georgetown), Billy Owens (Syracuse), Marc Dowdell (Villanova) Coach of the Year: P.J. Carlesimo (Seton Hall) Player of the Year: Charles Smith (Georgetown) Defensive Player of the Year: Alonzo Mourning (Georgetown)

Rookie of the Year: Brian Shorter (Pittsburgh)

#### 1987-88

First Team: Mark Bryant (Seton Hall), Charles Smith (Pittsburgh), Dana Barros (Boston College), Sherman Douglas (Syracuse), Derrick Coleman (Syracuse)
Second Team: Jerome Lane (Pittsburgh),
Shelton Jones (St. John's), Rony Seikaly (Syracuse),
Charles Smith (Georgetown), Doug West (Villanova)
Third Team: Cliff Robinson (Connecticut),
Mark Plansky (Villanova), Tom Greis (Villanova),
Steve Wright (Providence), Michael Porter (St. John's)
All-Freshman Team: Corey Beasley (Boston College),
Bobby Martin (Pittsburgh), Sean Miller (Pittsburgh),
Jason Matthews (Pittsburgh), Eric Murdock
(Providence)

Coach of the Year: P.J. Carlesimo (Seton Hall)
Player of the Year: Charles Smith (Pittsburgh)
Defensive Player of the Year: Gary Massey

(Villanova)

Freshman of the Year: Sean Miller (Pittsburgh)

#### 1986-87

First Team: Reggie Williams (Georgetown), Charles Smith (Pittsburgh), Jerome Lane (Pittsburgh), Billy Donovan (Providence), Mark Jackson (St. John's), Sherman Douglas (Syracuse)

Second Team: Dana Barros (Boston College), Perry McDonald (Georgetown), Mark Bryant (Seton Hall), Rony Seikaly (Syracuse), Harold Jensen (Villanova) Third Team: Derrick Coleman (Syracuse), Greg Monroe (Syracuse), David Kipfer (Providence), James Major (Seton Hall), Willie Glass (St. John's) All-Freshman Team: Dwayne Bryant (Georgetown), Mark Tilimon (Georgetown), Derrick Coleman (Syracuse), Tate George (Connecticut), Rod Brookin (Pittsburgh)

Coach of the Year: John Thompson (Georgetown)
Player of the Year: Reggie Williams (Georgetown)
Defensive Player of the Year: Mark Jackson
(St. John's)

Freshman of the Year: Derrick Coleman (Syracuse)

#### 1985-86

First Team: Reggie Williams (Georgetown), Mark Jackson (St. John's), Walter Berry (St. John's), Dwayne Washington (Syracuse), Harold Pressley (Villanova)

Second Team: Earl Kelley (Connecticut), David Wingate (Georgetown), Rafael Addison (Syracuse), Rony Seikaly (Syracuse), Wendell Alexis (Syracuse) Third Team: Roger McCready (Boston College), Michael Jackson (Georgetown), Demetreus Gore (Pittsburgh), Charles Smith (Pittsburgh), Billy Donovan (Providence)

All-Freshman Team: Dana Barros (Boston College), Kenny Wilson (Villanova), Doug West (Villanova), Johnathan Edwards (Georgetown), Phil Gamble (Connecticut)

Coach of the Year: Lou Carnesecca (St. John's)
Player of the Year: Walter Berry (St. John's)
Defensive Player of the Year: Harold Pressley
(Villanova)

Freshman of the Year: Dana Barros (Boston College)

#### 1984-85

First Team: Patrick Ewing (Georgetown), Chris Mullin (St. John's), Rafael Addison (Syracuse), Dwayne Washington (Syracuse), Ed Pinckney (Villanova) Second Team: Earl Kelley (Connecticut), Michael Adams (Boston College), Bill Wennington (St. John's), Walter Berry (St. John's), Bill Martin (Georgetown) Third Team: Michael Jackson (Georgetown), Mike Moses (St. John's), Dwayne McClain (Villanova), Andre McCloud (Seton Hall), David Wingate (Georgetown), Charles Smith (Pittsburgh) All-Freshman Team: Skip Barry (Boston College), Charles Smith (Pittsburgh), Mark Bryant (Seton Hall), Michael Brown (Syracuse), Rony Seikaly (Syracuse) Coach of the Year: Lou Carnesecca (St. John's) Players of the Year: Patrick Ewing (Georgetown) and Chris Mullin (St. John's)

**Defensive Player of the Year:** Patrick Ewing (Georgetown)

Freshman of the Year: Charles Smith (Pittsburgh)

#### 1983-84

First Team: Jay Murphy (Boston College), Patrick Ewing (Georgetown), Otis Thorpe (ProvIdence), Chris Mullin (St. John's), Dwayne Washington (Syracuse) Second Team: Michael Adams (Boston College), David Wingate (Georgetown), Ed Pinckney (Villanova), Rafael Addison (Syracuse), Clyde Vaughan (Pittsburgh) Third Team: Michael Jackson (Georgetown), Karl Hobbs (Connecticut), Bill Wennington (St. John's), Dwayne McClain (Villanova), Harold Pressley (Villanova), Andre McCloud (Seton Hall)

All-Freshman Team: Michael Graham (Georgetown), Reggie Williams (Georgetown), Willie Glass (St. John's), Mark Jackson (St. John's), Dwayne Washington (Syracuse)

Coach of the Year: Jim Boeheim (Syracuse)
Players of the Year: Patrick Ewing (Georgetown)
and Chris Mullin (St. John's)

**Defensive Player of the Year:** Patrick Ewing (Georgetown)

**Freshman of the Year:** Dwayne Washington (Syracuse)

## All-BIG EAST Honors



#### 1982-83

First Team: Patrick Ewing (Georgetown), Erich Santifer (Syracuse), Chris Mullin (St. John's), Ed Pinckney (Villanova), John Pinone (Villanova) Second Team: Michael Adams (Boston College). Stewart Granger (Villanova), John Garris (Boston College), Jay Murphy (Boston College), David Russell (St. John's)

Third Team: Ron Jackson (ProvIdence), Leo Rautins (Syracuse), Otis Thorpe (Providence), Billy Goodwin (St. John's), Clyde Vaughan (Pittsburgh)

All-Freshman Team: Earl Kelley (Connecticut), Michael Jackson (Georgetown), David Wingate (Georgetown), Andre McCloud (Seton Hall), Rafael Addison (Syracuse)

Coach of the Year: Lou Carnesecca (St. John's) Player of the Year: Chris Mullin (St. John's) Defensive Player of the Year: Patrick Ewing (Georgetown)

Freshman of the Year: Earl Kelley (Connecticut)

#### 1981-82

First Team: John Bagley (Boston College), Corny Thompson (Connecticut), Eric Floyd (Georgetown), Davld Russell (St. John's), Dan Callandrillo (Seton Hall), John Pinone (Villanova) Second Team: Erich Santifer (Syracuse), Chris Mullin (St. John's), Stewart Granger (Villanova), Patrick Ewing (Georgetown), Mike McKay (Connecticut), Third Team: Ron Jackson (Providence), Eric Smith (Georgetown), Otis Thorpe (Providence), Tony Bruin (Syracuse), Billy Goodwin (St. John's) All-Freshman Team: Patrick Ewing (Georgetown), Anthony Jones (Georgetown), Chris Mullin (St. John's), Dwayne McClain (Villanova), Ed Pinckney (Villanova) Coach of the Year: Rollie Massimino (Villanova) Player of the Year: Dan Callandrillo (Seton Hall) Defensive Player of the Year: Patrick Ewing (Georgetown) Freshman of the Year: Patrick Ewing (Georgetown)

#### 1980-81

First Team: John Bagley (Boston College), Corny Thompson (Connecticut), Eric Floyd (Georgetown), Dan Schayes (Syracuse), John Pinone (Villanova) Second Team: Marty Headd (Syracuse). Dan Callandrillo (Seton Hall), Chuck Aleksinas (Connecticut), Eric Smith (Georgetown), David Russell (St. John's) Third Team: Stewart Granger (Villanova), Dwan Chandler (Boston College), Wayne McKoy (St. John's), Howard McNeil (Seton Hall), Mike McKay (Connecticut), Frank Gilroy (St. John's) All-Freshman Team: Martin Clark (Boston College). Jay Murphy (Boston College), Vern Giscombe (Connecticut), Fred Brown (Georgetown), Otis Thorpe (Providence), Sir John Collins (Seton Hall) **Coach of the Year:** Tom Davis (Boston College) Player of the Year: John Bagley (Boston College) Freshman of the Year: Fred Brown (Georgetown)

#### 1979-80

First Team: John Duren (Georgetown), Craig Shelton (Georgetown), Reggie Carter (St. John's), Roosevelt Bouie (Syracuse), Louis Orr (Syracuse) Second Team: Dan Callandrillo (Seton Hall), Eric Floyd (Georgetown), Wayne McKoy (St. John's), Corny Thompson (Connecticut), Davld Russell

Third Team: Eddie Moss (Syracuse), Marty Headd (Syracuse), Joe Beaulieu (Boston College), Mike McKay (Connecticut), Rudy Williams (Providence) All-Freshman Team: John Bagley (Boston College), Bruce Kuczenski (Connecticut), Ricky Tucker (ProvIdence), DavId Russell (St. John's), Erich Santifer (Syracuse)

Coach of the Year: John Thompson (Georgetown) Player of the Year: John Duren (Georgetown) Freshman of the Year: David Russell (St. John's)

Freshman	of the Year: David Russell (St. John
PLAYE	R OF THE YEAR
2014-15	Kris Dunn (Providence)
	Ryan Arcidiacono (Villanova)
2013-14	Doug McDermott (Creighton)
2012-13	Otto Porter (Georgetown)
2011-12	Jae Crowder (Marquette)
2010-11	Ben Hansbrough (Notre Dame)
2009-10	Wes Johnson (Syracuse)
2008-09	DeJuan Blair (Pittsburgh)
	Hasheem Thabeet (Connecticut)
2007-08	Luke Harangody (Notre Dame)
2006-07	Jeff Green (Georgetown)
2005-06	Randy Foye (Villanova)
2004-05	Hakim Warrick (Syracuse)
2003-04	Emeka Okafor (Connecticut)
2002-03	Troy Bell (Boston College)
2001-02	Caron Butler (Connecticut)
	Brandin Knight (Pittsburgh)
2000-01	Troy Bell (Boston College)
	Troy Murphy (Notre Dame)
1999-00	Troy Murphy (Notre Dame)
1998-99	Richard Hamilton (Connecticut)
	Tim James (Miami)
1997-98	Richard Hamilton (Connecticut)
1996-97	Pat Garrity (Notre Dame)
1995-96	Ray Allen (Connecticut)
1994-95	Kerry Kittles (Villanova)
1993-94	Donyell Marshall (Connecticut)
1992-93	Terry Dehere (Seton Hall)
1991-92	Alonzo Mourning (Georgetown)
1990-91	Billy Owens (Syracuse)
1989-90	Derrick Coleman (Syracuse)
1988-89	Charles Smith (Georgetown)
1987-88	Charles Smith (Pittsburgh) Reggie Williams (Georgetown)
1986-87	Walter Berry (St. John's)
1985-86 1984-85	
1904-00	Patrick Ewing (Georgetown) Chris Mullin (St. John's)
1983-84	Patrick Ewing (Georgetown)
1300-04	Chris Mullin (St. John's)
1982-83	Chris Mullin (St. John's)
1981-82	Dan Calandrillo (Seton Hall)
1980-81	John Bagley (Boston College)
	July (Double)

John Duren (Georgetown)

1979-80

#### ROOKIE OF THE YEAR

	~
2014-15	Angel Delgado (Seton Hall)
2013-14	Billy Garrett, Jr. (DePaul)
2012-13	JaKarr Sampson (St. John's)
2011-12	Moe Harkless (St. John's)
2010-11	Cleveland Melvin (DePaul)
2009-10	Lance Stephenson (Cincinnati)
2008-09	Greg Monroe (Georgetown)
2007-08	DeJuan Blair (Pittsburgh)
	Jonny Flynn (Syracuse)
2006-07	Scottie Reynolds (Villanova)
2005-06	Dominic James (Marquette)
2004-05	Rudy Gay (Connecticut)
	Jeff Green (Georgetown)
2003-04	Chris Taft (Pittsburgh)
2002-03	Carmelo Anthony (Syracuse)
2001-02	Chris Thomas (Notre Dame)
2000-01	Eddie Griffin (Seton Hall)
1999-00	Troy Bell (Boston College)
1998-99	Troy Murphy (Notre Dame)
1997-98	Khalid El-Amin (Connecticut)
1996-97	Tim Thomas (Villanova)
1995-96	James "Scoonie" Penn (Boston Col.)
1994-95	Allen Iverson (Georgetown)
1993-94	Doron Sheffer (Connecticut)
1992-93	Othella Harrington (Georgetown)
1991-92	Lawrence Moten (Syracuse)
1990-91	Billy Curley (Boston College)
1989-90	Nadav Henefeld (Connecticut)
1988-89	Brian Shorter (Pittsburgh)
1987-88	Sean Miller (Pittsburgh)
1986-87	Derrick Coleman (Syracuse)
1985-86	Dana Barros (Boston College)
1984-85	Charles Smith (Pittsburgh)
1983-84	Dwayne Washington (Syracuse)
1982-83	Earl Kelley (Connecticut)
1981-82	Patrick Ewing (Georgetown)
1980-81	Fred Brown (Georgetown)
1979-80	David Russell (St. John's)

#### THREE-TIME ALL-BIG EAST FIRST TEAM SELECTIONS

Luke Harangody, Notre Dame (2008-10) Troy Bell, Boston College (2001-03) Danya Abrams, Boston College (1995-97) Kerry Kittles, Villanova (1994-96) Lawrence Moten, Syracuse (1993-95) Derrick Coleman, Syracuse (1988-90) Sherman Douglas, Syracuse (1987-89) Dwayne Washington, Syracuse (1984-86) Chris Mullin, St. John's (1983-85) Patrick Ewing, Georgetown (1983-85) John Pinone, Villanova (1981-83)

DEFENS	SIVE PLAYER OF THE YEAR	SPORT	SMANSHIP AWARD
2014-15	Kris Dunn (Providence)	2014-15	Alex Barlow (Butler)
201.10	Sir'Dominic Pointer (St. John's)	2013-14	Chris Otule (Marquette)
2013-14	Fuguan Edwin (Seton Hall)	2012-13	Junior Cadougan (Marquette)
2012-13	Gorgui Dieng (Louisville)	2011-12	Jason Clark (Georgetown)
2012-13	Fab Melo (Syracuse)	2011-12	Brad Wanamaker (Pittsburgh)
2011-12	Rick Jackson (Syracuse)	2010-11	Tory Jackson (Notre Dame)
2009-10	Hamady Ndiaye (Rutgers)	2008-09	Alex Ruoff (West Virginia)
2008-09	Hasheem Thabeet (Connecticut)	2007-08	Ronald Ramon (Pittsburgh)
2007-08	Hasheem Thabeet (Connecticut)		Darris Nichols (West Virginia)
2006-07	Jerel McNeal (Marquette)	2006-07	Brandon Jenkins (Louisville)
2005-06	Hilton Armstrong (Connecticut)	2005-06	Chris Quinn (Notre Dame)
2004-05	Josh Boone (Connecticut)	2004-05	Josh Pace (Syracuse)
2003-04	Emeka Okafor (Connecticut)	2003-04	Jaron Brown (Pittsburgh)
2002-03	Emeka Okafor (Connecticut)	2002-03	Kueth Duany (Syracuse)
2001-02	John Linehan (Providence)	2001-02	John Salmons (Miami)
2000-01	John Linehan (Providence)		
1999-00	Etan Thomas (Syracuse)	SIXTH	MAN AWARD
1998-99	Etan Thomas (Syracuse)	2014-15	Josh Hart (Villanova)
1997-98	Damian Owens (West Virginia)	2013-14	Davante Gardner (Marquette)
1996-97	Jason Lawson (Villanova)	2012-13	Davante Gardner (Marquette)
1995-96	Allen Iverson (Georgetown)	2011-12	Dion Waiters (Syracuse)
1994-95	Allen Iverson (Georgetown)	2011-12	Justin Burrell (St. John's)
1993-94	Donyell Marshall (Connecticut)	2010-11	Kris Joseph (Syracuse)
1992-93	Jerry Walker (Seton Hall)		
1991-92	Alonzo Mourning (Georgetown)	2008-09	Corey Fisher (Villanova)
1990-91	Dikembe Mutombo (Georgetown)	2007-06	Patrick Ewing, Jr. (Georgetown)
1989-90	Dikembe Mutombo (Georgetown)		
	Alonzo Mourning (Georgetown)	•	OF THE YEAR
1988-89	Alonzo Mourning (Georgetown)	2014-15	Jay Wright (Villanova)
1987-88	Gary Massey (Villanova)	2013-14	Jay Wright (Villanova)
1986-87	Mark Jackson (St. John's)	2012-13	John Thompson III (Georgetown)
1985-86	Harold Pressley (Villanova)	2011-12	Stan Heath (USF)
1984-85	Patrick Ewing (Georgetown)	2010-11	Mike Brey (Notre Dame)
1983-84	Patrick Ewing (Georgetown)	2009-10	Jim Boeheim (Syracuse)
1982-83	Patrick Ewing (Georgetown)	2008-09	Jay Wright (Villanova)
1981-82	Patrick Ewing (Georgetown)	2007-08	Mike Brey (Notre Dame)
1001 02	r danen zining (daes geterin)	2006-07	Mike Brey (Notre Dame)
MOST I	MPROVED PLAYER	2005-06	Jay Wright (Villanova)
		2004-05	Al Skinner (Boston College)
2014-15 2013-14	Sir'Dominic Pointer (St. John's) Darrun Hilliard (Villanova)	2003-04	Jamie Dixon (Pittsburgh)
2015-14	* * * * * * * * * * * * * * * * * * * *	2002-03	Louis Orr (Seton Hall)
2012 12	Daniel Ochefu (Villanova)	2001-02	Ben Howland (Pittsburgh)
2012-13	Kadeem Batts (Providence)	2000-01	Al Skinner (Boston College)
0011 10	Michael Carter-Williams (Syracuse)	1999-00	Jim Boeeim (Syracuse)
2011-12	Jack Cooley (Notre Dame)	1998-99	Leonard Hamilton (Miami)
2010-11	Dwight Hardy (St. John's)	1997-98	Jim Calhoun (Connecticut)
2009-10	Ashton Gibbs (Pittsburgh)	1996-97	John MacLeod (Notre Dame)
2008-09	Dante Cunningham (Villanova)	1995-96	Jim Calhoun (Connecticut)
2007-08	Sam Young (Pittsburgh)		Jim O'Brien (Boston College)
2006-07	Herbert Hill (Providence)	1994-95	Leonard Hamilton (Miami)
2005-06	Aaron Gray (Pittsburgh)	1993-94	Jim Calhoun (Connecticut
2004-05	Jared Dudley (Boston College)	1992-93	Brian Mahoney (St. John's)
	Marcus Williams (Connecticut)	1991-92	John Thompson (Georgetown)
2003-04	Carl Krauser (Pittsburgh)	1990-91	Jim Boeheim (Syracuse)
2002-03	Hakim Warrick (Syracuse)	1989-90	Jim Calhoun (Connecticut)
2001-02	Brandin Knight (Pittsburgh)	1988-89	P.J. Carlesimo (Seton Hall)
2000-01	Preston Shumpert (Syracuse)	1987-88	P.J. Carlesimo (Seton Hall)
1000 00	Calvin Bowman (West Virginia)	1986-87	John Thompson (Georgetown)
1999-00	Ricardo Greer (Pittsburgh)	1985-86	Lou Carnesecca (St. John's)
1005.55	Shaheen Holloway (Seton Hall)	1984-85	Lou Carnesecca (St. John's)
1998-99	Johnny Hemsley (Miami)	1983-84	Jim Boeheim (Syracuse)
1997-98	Etan Thomas (Syracuse)	1982-83	Lou Carnesecca (St. John's)
1996-97	Ya Ya Dia (Georgetown)	1981-82	Rollie Massimino (Villanova)
		1980-81	Tom Davis (Boston College)

1980-81 Tom Davis (Boston College) 1979-80 John Thompson (Georgetown)

2014-15		
	BIG EAST	OVERALL
Villanova	16-2	33-3
Georgetown	12-6	22-11
Butler	12-6	23-11
Providence	11-7	22-12
St. John's	10-8	21-12
Xavier	9-9	23-14
DePaul	6-12	12-20
Seton Hall	6-12	16-15
Marquette	4-14	13-19
Creighton	4-14	14-19

NCAA: Villanova (Round of 32), Georgetown (Round of 32), Butler (Round of 32), Providence, St. John's, Xavier (Final 16)

9	O	1	7	-1	Л
~				_	4

	BIG EAST	OVERALL
Villanova	16-2	29-5
Creighton	14-4	27-8
Xavier	10-8	21-13
Providence	18-8	23-12
St. John's	10-8	20-13
Marquette	9-9	17-15
Georgetown	8-10	18-15
Seton Hall	6-12	17-17
Butler	4-14	14-17
DePaul	3-15	12-21

**NCAA:** Villanova, Creighton, Xavier, Providence **NIT:** Georgetown, St. John's

#### 2012-13

	BIG EAST	OVERAL
Georgetown	14-4	25-7
Louisville	14-4	35-5
Marquette	14-4	26-9
Pittsburgh	12-6	24-9
Syracuse	11-7	30-10
Notre Dame	11-7	25-10
Villanova	10-8	20-14
Connecticut	10-8	20-10
Providence	9-9	19-15
Cincinnati	9-9	22-12
St. John's	8-10	17-16
Rutgers	5-13	15-16
Seton Hall	3-15	15-18
USF	3-15	12-19
DePaul	2-16	11-21

NCAA: Louisville (National Champion), Syracuse (Final Four), Marquette (Final 8), Georgetown, Cincinnati, Notre Dame, Pittsburgh, Villanova NIT: Providence (Second Round), St. John's



2011-12		
	BIG EAST	OVERALL
Syracuse	17-1	34-3
Marquette	14-4	27-8
Notre Dame	13-5	22-12
Cincinnati	12-6	26-11
Georgetown	12-6	24-9
USF	12-6	22-14
Louisville	10-8	30-10
West Virginia	9-9	19-14
Connecticut	8-10	20-14
Seton Hall	8-10	21-13
Rutgers	6-12	14-18
St. John's	6-12	13-19
Pittsburgh	5-13	22-17
Villanova	5-13	13-19
Providence	4-14	15-17
DePaul	3-15	12-19

NCAA: Louisville (Final Four), Syracuse (Final 8), Cincinnati (Final 16), Marquette (Final 16), Georgetown (Round of 32), USF (Round of 32), Connecticut, Notre Dame, West Virginia. NIT: Seton Hall (Second Round). CBI: Pittsburgh (Champion).

#### 2010-11

	BIG EAST	OVERALL
Pittsburgh	15-3	28-6
Notre Dame	14-4	27-7
Louisville	12-6	25-10
Syracuse	12-6	27-8
St. John's	12-6	21-12
West Virginia	11-7	21-12
Cincinnati	11-7	26-9
Georgetown	9-9	21-11
Connecticut	10-8	21-11
Villanova	9-9	21-12
Marquette	9-9	22-15
Seton Hall	7-11	13-18
Rutgers	5-13	15-17
Providence	4-14	15-17
USF	3-15	10-23
DePaul	1-17	7-24

NCAA: Connecticut (National Champion), Marquette (Final 16), Cincinnati (Round of 32), Notre Dame (Round of 32), Pittsburgh (Round of 32), Syracuse (Round of 32), West Virginia (Round of 32), Georgetown, Louisville, St. John's, Villanova

#### 2009-10

	BIG EAST	OVERALL
Syracuse	15-3	30-5
Pittsburgh	13-5	25-9
West Virginia	13-5	31-7
Villanova	13-5	25-8
Marquette	11-7	22-12
Louisville	11-7	20-13
Notre Dame	10-8	23-12
Georgetown	10-8	23-11
USF	9-9	20-13
Seton Hall	9-9	19-13
Cincinnati	7-11	19-16
Connecticut	7-11	18-16
St. John's	6-12	17-16
Rutgers	5-13	15-17
Providence	4-14	12-19
DePaul	1-17	8-23

NCAA: West Virginia (Final 4), Syracuse (Final 16), Pittsburgh (Round of 32), Villanova (Round of 32), Georgetown, Louisville, Marquette, Notre Dame.
NIT: Connecticut (Second Round), Seton Hall, USF, Cincinnati, St. John's.

2008-09		
	BIG EAST	OVERALL
Louisville	16-2	31-6
Pittsburgh	15-3	31-5
Connecticut	15-3	31-5
Villanova	13-5	30-8
Marquette	12-6	25-10
Syracuse	11-7	28-10
West Virginia	10-8	23-12
Providence	10-8	19-14
Cincinnati	8-10	18-14
Notre Dame	8-10	21-15
Seton Hall	7-11	17-15
Georgetown	7-11	16-15
St. John's	6-12	16-18
USF	4-14	9-22
Rutgers	2-16	11-21
DePaul	0-18	9-24

NCAA: Connecticut (Final 4), Villanova (Final 4), Louisville (Final 8), Pittsburgh (Final 8), Syracuse (Final 16), Marquette, West Virginia. NIT: Notre Dame (Final 4), Georgetown, Providence. CBI: St. John's.

#### 2007-08

	BIG EAST	OVERALL
Georgetown	15-3	28-6
Louisville	14-4	27-9
Notre Dame	14-4	25-8
Connecticut	13-5	24-9
West Virginia	11-7	26-11
Marquette	11-7	25-10
Pittsburgh	10-8	27-10
Villanova	9-9	22-13
Syracuse	9-9	21-14
Cincinnati	8-10	13-18
Seton Hall	7-11	17-15
Providence	6-12	15-16
DePaul	6-12	11-19
St. John's	5-13	11-19
USF	3-15	12-19
Rutgers	3-15	11-20

NCAA: Louisville (Final 8), West Virginia (Final 16), Villanova (Final 16), Connecticut, Georgetown, Marquette, Notre Dame, Pittsburgh. NIT: Syracuse. CBI: Cincinnati

#### 2006-07

	OVERALL
13-3	30-7
12-4	24-10
12-4	29-8
11-5	24-8
10-6	24-10
10-6	24-11
9-7	27-9
9-7	22-11
9-7	20-14
8-8	18-13
7-9	16-15
6-10	17-14
4-12	13-16
3-13	12-18
3-13	10-19
2-14	11-19
	12-4 12-4 11-5 10-6 10-6 9-7 9-7 9-7 8-8 7-9 6-10 4-12 3-13 3-13

NCAA: Georgetown (Final 4), Pittsburgh (Final 16), Louisville, Marquette, Notre, Dame, Villanova. NIT: West Virginia (Champion), DePaul, Providence, Syracuse

2005-06		
	BIG EAST	OVERALI
Connecticut	14-2	30-4
Villanova	14-2	28-5
West Virginia	11-5	22-11
Marquette	10-6	20-11
Georgetown	10-6	23-10
Pittsburgh	10-6	25-8
Seton Hall	9-7	18-12
Cincinnati	8-8	21-13
Syracuse	7-9	23-12
Rutgers	7-9	19-14
Louisville	6-10	21-13
Notre Dame	6-10	16-14
Providence	5-11	12-15
DePaul	5-11	12-15
St. John's	5-11	12-15
USF	1-15	7-22

NCAA: Connecticut (Final 8), Georgetown (Final 16), Marquette, Pittsburgh, Seton Hall, Syracuse, Villanova (Final 8), West Virginia (Final 16).
NIT: Cincinnati (Final 8), Louisville (Final 4), Notre Dame, Rutgers

#### 2004-05

	BIG EAST	OVERALL
Boston College	13-3	25-5
Connecticut	13-3	23-8
Syracuse	11-5	27-7
Villanova	11-5	24-8
Pittsburgh	10-6	20-9
Notre Dame	9-7	17-12
Georgetown	8-8	19-13
West Virginia	8-8	24-11
Providence	4-12	14-17
Seton Hall	4-12	12-16
St. John's	3-13	9-18
Rutgers	2-14	10-19

NCAA: Boston College, Connecticut, Pittsburgh, Syracuse, Villanova (Final 16); West Virginia (Final 8); NIT: Georgetown

#### 2003-04

	BIG EAST	OVERALL
Pittsburgh	13-3	31-5
Connecticut	12-4	33-6
Providence	11-5	20-9
Syracuse	11-5	23-8
Boston College	10-6	24-10
Seton Hall	10-6	24-10
Notre Dame	9-7	19-13
Virginia Tech	7-9	15-14
Rutgers	7-9	20-13
West Virginia	7-9	17-14
Villanova	6-10	18-17
Georgetown	4-12	13-15
Miami	4-12	14-16
St. John's	1-15	6-21

NCAA: Connecticut (National Champion), Pittsburgh (Final 16), Syracuse (Final 16), Boston College, Providence, Seton Hall; NIT: Rutgers (Runner-up), Notre Dame, Villanova, West Virginia

2002-03		
EAST DIVISION	BIG EAST	OVERALL
Boston College	10-6	19-12
Connecticut	10-6	23-10
Providence	8-8	18-14
Villanova	8-8	15-16
St. John's	7-9	21-13
Miami	4-12	11-17
Virginia Tech	4-12	12-17
WEST DIVISION		
Syracuse	13-3	30-5
Pittsburgh	13-3	28-5
Seton Hall	10-6	17-13
Notre Dame	10-6	24-10
Georgetown	6-10	19-15
West Virginia	5-11	14-15
Rutgers	4-12	12-16

NCAA: Syracuse (National Champion), Connecticut (Final 16), Notre Dame (Final 16), Pittsburgh (Final 16); NIT: St. John's (Champion), Georgetown (Runner-up), Boston College, Providence, Seton Hall, Villanova

#### 2001-02

EAST DIVISION Connecticut Miami St. John's Boston College Villanova Providence Virginia Tech	BIG EAST 13-3 10-6 9-7 8-8 7-9 6-10 4-12	OVERALL 27-7 24-8 20-12 20-12 19-13 15-16 10-18
WEST DIVISION Pittsburgh Notre Dame Georgetown Syracuse Rutgers Seton Hall West Virginia	13-3 10-6 9-7 9-7 8-8 5-11 1-15	29-6 22-11 19-11 23-13 18-13 12-18 8-20

NCAA: Boston College, Connecticut (Final 8), Miami, Notre Dame, Pittsburgh (Final 16), St. John's; NIT: Rutgers, Syracuse (4th), Villanova.

#### 2000-01

EAST DIVISION	BIG EAST	OVERALL
Boston College	13-3	27-5
Providence	11-5	21-10
St. John's	8-8	14-15
Miami	8-8	16-13
Villanova	8-8	18-13
Connecticut	8-8	20-12
Virginia Tech	2-14	8-19
WEST DIVISION		
Notre Dame	11-5	20-10
Georgetown	10-6	25-8
Syracuse	10-6	25-9
West Virginia	8-8	17-12
Pittsburgh	7-9	19-14
Seton Hall	5-11	16-15
Rutgers	3-13	11-16

NCAA: Boston College, Georgetown (Final 16), Notre Dame, Providence, Syracuse; NIT: Connecticut, Miami, Pittsburgh, Seton Hall, Villanova, West Virginia.

1999-00		
	BIG EAST	OVERALL
Syracuse	13-3	26-6
Miami	13-3	23-11
St. John's	12-4	25-8
Connecticut	10-6	25-10
Seton Hall	10-6	22-10
Villanova	8-8	20-13
Notre Dame	8-8	22-15
West Virginia	6-10	14-14
Georgetown	6-10	19-15
Rutgers	6-10	15-16
Pittsburgh	5-11	13-15
Providence	4-12	11-19
Boston College	3-13	11-19

NCAA: Miami (Final 16), Seton Hall (Final 16), Syracuse (Final 16), Connecticut, St. John's; NIT: Notre Dame (runner-up), Georgetown, Rutgers, Villanova.

#### 1998-99

	BIG EAST	OVERALL
Connecticut	16-2	34-2
Miami	15-3	23-7
St. John's	14-4	28-9
Villanova	10-8	21-11
Syracuse	10-8	21-12
Rutgers	9-9	19-13
Providence	9-9	16-14
Seton Hall	8-10	15-15
Notre Dame	8-10	14-16
Georgetown	6-12	15-16
Pittsburgh	5-13	14-16
West Virginia	4-14	10-19
Boston College	3-15	6-21

NCAA: Connecticut (National Champion), St. John's (Final 8), Miami, Syracuse, Villanova; NIT: Rutgers (2nd Round), Seton Hall, Georgetown, Providence

#### 1997-98

BE 7	BIG EAST	OVERALL
Syracuse	12-6	26-9
Miami	11-7	18-10
Seton Hall	9-9	15-15
Providence	7-11	13-16
Georgetown	6-12	16-15
Rutgers	6-12	14-15
Pittsburgh	6-12	11-16
BE 6		
Connecticut	15-3	32-5
St. John's	13-5	22-10
West Virginia	11-7	24-9
Villanova	8-10	12-17
Notre Dame	7-11	13-14
Boston College	6-12	15-16

NCAA: Connecticut (Final 8), Syracuse (Final 16), West Virginia (Final 16), Miami, St. John's; NIT: Georgetown, Seton Hall

1996-97		
BE 7	BIG EAST	OVERALL
Georgetown	11-7	20-10
Providence	10-8	24-12
Pittsburgh	10-8	18-15
Syacuse	9-9	19-13
Miami	9-9	16-13
Rutgers	5-13	11-16
Seton Hall	5-13	10-18
BE 6		
Villanova	12-6	24-10
Boston College	12-6	22- 9
West Virginia	11-7	21-10
Notre Dame	8-10	16-14
St. John's	8-10	13-14
Connecticut	7-11	18-15

NCAA: Providence (Final 8), Boston College, Georgetown, Villanova: NIT: Connecticut (3rd), Miami, Notre Dame, Pittsburgh, Syracuse, West Virginia

#### 1995-96

BE 7	BIG EAST	OVERALL
Georgetown	13- 5	29- 8
Syracuse	12- 6	29- 9
Providence	9- 9	18-12
Miami	8-10	15-13
SetonHall	7-11	12-16
Rutgers	6-12	9-18
Pittsburgh	5-13	10-17
BE 6		
Connecticut	17- 1	32- 3
Villanova	14- 4	26- 7
Boston College	10-8	19-11
West Virginia	7-11	12-15
St John's	5-13	11-16
Notre Dame	4-14	9-18

NCAA: Syracuse (Final Four-2nd), Georgetown (Final 8), Connecticut (Final 16), Boston College, Villanova; NIT: Providence

#### 1994-95

BIG EAST	OVERALL
16-2	28-5
14-4	25-8
12-6	20-10
11-7	21-10
9-9	15-13
7-11	17-13
7-11	16-14
7-11	14-14
5-13	10-18
2-16	9-19
	16-2 14-4 12-6 11-7 9-9 7-11 7-11 7-11 5-13

NCAA: Connecticut (Flnal 8), Georgetown (Final 16), Syracuse, Villanova; NIT: Miami, Providence, St John's, Seton Hall

#### 1993-94

	BIG EAST	OVERALL
Connecticut	16-2	29-5
Syracuse	13-5	23-7
Boston College	11-7	23-11
Providence	10-8	20-10
Villanova	10-8	20-12
Georgetown	10-8	19-12
Seton Hall	8-10	17-13
Pittsburgh	7-11	13-14
St. John's	5-13	12-17
Miami	0-18	7-20

NCAA: Boston College (Final 8), Connecticut (Final 16), Syracuse (Final 16), Georgetown, Seton Hall, ProvIdence; NIT: Villanova (1st)



BIG EAST	OVERALL
14-4	28-7
12-6	19-11
10-8	20-9
9-9	15-13
9-9	20-13
9-9	17-11
9-9	18-13
8-10	20-13
7-11	10-17
3-15	8-19
	14-4 12-6 10-8 9-9 9-9 9-9 9-9 8-10 7-11

NCAA: Seton Hall, Pittsburgh, St John's; NIT: ProvIdence (4th), Boston College, Georgetown (2nd), Connecticut

#### 1991-92

	BIG EAST	OVERALL
Seton Hall	12-6	23-9
Georgetown	12-6	22-10
St John's	12-6	19-11
Villanova	11-7	14-15
Syracuse	10-8	22-10
Connecticut	10-8	20-10
Pittsburgh	9-9	18-16
Boston College	7-11	17-14
Providence	6-12	14-17
Miami	1-17	8-24

NCAA: Seton Hall (Final 16), Syracuse, Connecticut St John's, Georgetown; NIT: Pittsburgh, Villanova, Boston College

#### 1990-91

	BIG EAST	OVERALL
Syracuse	12-4	26-6
St. John's	10-6	23-9
Connecticut	9-7	20-11
Seton Hall	9-7	25-9
Pittsburgh	9-7	21-12
Georgetown	8-8	19-13
Providence	7-9	19-13
Villanova	7-9	17-15
Boston College	1-15	11-19

NCAA: St. John's (Final 8), Seton Hall (Final 8), Connecticut (Final 16), Georgetown, Pittsburgh, Syracuse, Villanova; NIT: Providence

#### 1989-90

	BIG EAST	OVERALL
Connecticut	12-4	31-6
Syracuse	12-4	26-7
Georgetown	11-5	24-7
St. John's	10-6	24-10
Villanova	8-8	18-15
Providence	8-8	17-12
Seton Hall	5-11	12-16
Pittsburgh	5-11	12-17
Boston College	1-15	8-20

NCAA: Connecticut (Final 8), Georgetown, Providence, St. John's, Syracuse (Final 16), Villanova

#### 1988-89

	BIG EAST	OVERALL
Georgetown	13-3	29-5
SetonHall	11-5	31-7
Syracuse	10-6	30-8
Pittsburgh	9-7	17-13
Villanova	7-9	18-16
Providence	7-9	18-11
St. John's	6-10	20-13
Connecticut	6-10	18-13
Boston College	3-13	12-17

NCAA: Georgetown (Final 8), Pittsburgh, Providence, Seton Hall (Final Four-2nd), Syracuse (Final 8); NIT: Connecticut, St John's (1st), Villanova

#### 1987-88

<b>BIG EAST</b>	OVERALL
12-4	24-7
11-5	26-9
9-7	20-10
9-7	24-13
8-8	17-12
8-8	22-13
6-10	18-15
5-11	11-17
4-12	20-14
	12-4 11-5 9-7 9-7 8-8 8-8 6-10 5-11

NCAA: Villanova (Final 8), Georgetown, Syracuse, Seton Hall, Pittsburgh, St John's; NIT: Connecticut (1st), Boston College (4th)

#### 1986-87

	BIG EAST	OVERALL
Syracuse	12-4	31-7
Georgetown	12-4	29-5
Pittsburgh	12-4	25-8
Providence	10-6	25-9
St John's	10-6	21-9
Villanova	6-10	15-16
Seton Hall	4-12	15-14
Boston College	3-13	11-18
Connecticut	3-13	9-19

NCAA: Syracuse (Final Four-2nd), Providence (Final Four), Georgetown (Final 8), Pittsburgh, St John's: NIT: Villanova, Seton Hall

#### 1985-86

1000 00		
	BIG EAST	OVERALL
St. John's	14-2	31-5
Syracuse	14-2	26-6
Georgetown	11-5	24-8
Villanova	10-6	23-14
Providence	7-9	17-14
Pittsburgh	6-10	15-14
Boston College	4-12	13-15
Connecticut	3-13	12-16
Seton Hall	3-13	14-18

NCAA: St. John's, Syracuse, Georgetown, Villanova; NIT: Pittsburgh, Providence

#### 1984-85

	BIG EAST	OVERALL
St. John's	15-1	31-4
Georgetown	14-2	35-3
Villanova	9-7	25-10
Syracuse	9-7	22-9
Pittsburgh	8-8	17-12
Boston College	7-9	20-11
Connecticut	6-10	13-15
Providence	3-13	11-20
Seton Hall	1-15	10-18

**NCAA:** Villanova (National Champion), Georgetown (Final Four-2nd), St. John's (Final Four), Boston College (Final 16), Pittsburgh, Syracuse

#### 1983-84

	BIG EAST	OVERALL
Georgetown	14-2	34-3
Syacuse	12-4	23-9
Villanova	12-4	19-12
Boston College	8-8	18-12
St. John's	8-8	18-12
Pittsburgh	6-10	18-13
Connecticut	5-11	13-15
Providence	5-11	15-14
Seton Hall	2-14	9-19

NCAA: Georgetown (National Champion), St. John's, Syracuse, Villanova; NIT: Pittsburgh, Boston College

#### 1982-83

	BIG EAST	OVERALL
Boston College	12-4	25-7
Villanova	12-4	24-8
St. John's	12-4	28-5
Georgetown	11-5	22-10
Syracuse	9-7	21-10
Pittsburgh	6-10	13-15
Connecticut	5-11	12-16
Providence	4-12	12-19
Seton Hall	1-15	6-23

NCAA: Boston College, Georgetown, Syracuse, St. John's, Villanova (Final 8)

#### 1981-82

	BIG EAST	OVERALL
Villanova	11-3	24-8
Georgetown	10-4	30-7
St. John's	9-5	21-9
Boston College	8-6	22-10
Syracuse	7-7	16-13
Connecticut	7-7	17-11
Seton Hall	2-12	11-16
Providence	2-12	10-17

NCAA: Georgetown (Final Four-2nd), Boston College (Final 8), St. John's, Villanova (Final 8); NIT: Syracuse, Connecticut

#### 1980-81

	BIG EAST	OVERALL
Boston College	10-4	23- 7
Georgetown	9-5	20-12
St. John's	8-6	17-11
Villanova	8-6	20-11
Connecticut	8-6	20- 9
Syracuse	6-8	22-12
Seton Hall	4-10	11-16
Providence	3-11	10-18

NCAA: Boston College (Final 16), Georgetown, Villanova; NIT: Syracuse (2nd), St John's, Connecticut

#### 1979-80

	BIG EAST	OVERALL
Syracuse	5-1	26- 4
Georgetown	5-1	26- 6
St. John's	5-1	24- 5
Connecticut	3-3	20- 9
Boston College	2-4	19-10
Seton Hall	1-5	14-13
Providence	0-6	11-16

NCAA: Georgetown (Final 8), St John's, Syracuse; NIT: Boston College, Connecticut







#### **BUTLER**

NCAA 62, 97, 98, 00, 01, 03, 07, 08, 09, 10 (FF-2nd), 11 (FF-2nd), 13, 15

NCAA Summary: 13 appearances, 20 wins, 13 losses

NIT Summary: 58, 59, 85, 91, 92, 99, 02, 06

NIT Summary: 8 appearances, 5 wins, 8 losses

CBI 12

### CREIGHTON

 NCAA
 41, 62, 64, 74, 75, 78, 81, 89, 91, 99, 00, 01, 02, 03, 05, 07, 12, 13, 14

 NCAA Summary:
 19 appearances, 12 wins, 20 losses NIT

 NIT Summary:
 42, 43, 77, 84, 90, 98, 04, 06, 08, 09, 10 appearances, 5 wins, 10 losses

 CBI
 11 appearance, 2 wins 1 loss

1 appearance, 2 wins 1 loss

#### **DEPAUL**

NCAA 43 (FF), 53, 56, 59, 60, 65, 76, 78, 79 (FF), 80, 81, 82, 84, 85, 86, 87, 88, 89, 91, 92, 00, 03

NCAA Summary: 22 appearances, 15 wins, 22 losses

NIT 40 (FF), 44 (FF-2nd), 45 (CH), 48, 61, 63, 64, 66, 83 (FF-2nd), 90, 94, 95, 99, 03,

05, 07, 14

NIT Summary: 16 appearances, 17 wins, 16 losses

#### **GEORGETOWN**

12, 13, 15

NCAA Summary: 29 appearances, 47 wins, 29 losses NIT 53, 70, 77, 78 (FF), 93 (2nd), 98, 99, 00,

03 (FF-2nd), 05, 09, 14

NIT Summary: 12 appearances, 15 wins, 13 losse

#### MARQUETTE

NCAA 55 (RR), 59, 61, 68, 69 (RR), 71, 72, 73, 74 (FF-2nd), 75, 76 (RR), 77 (CH), 78,

79, 80, 82, 83, 93, 94, 96, 97, 02, 03 (FF), 06, 07, 08, 09, 10, 11, 12, 13

NCAA Summary: 31 appearances, 41 wins, 32 losses NIT 56, 63, 67 (FF-2nd), 70 (CH), 81, 84, 85,

86, 87, 90, 95 (FF-2nd), 98, 00, 04, 05

NIT Summary: 15 appearances, 21 wins, 14 losses

#### **PROVIDENCE**

NCAA 64, 65 (RR), 66, 72, 73 (FF-4th), 74, 77, 78, 87 (FF), 89, 90, 94, 97 (RR), 01, 04,

0, 0/ (FF), 03, 30, 34, 3/ (NN)

14, 15

NCAA Summary: 17 appearances, 14 wins, 18 losses NIT 59 (FF), 60 (FF-2nd), 61 (CH), 62, 63

(CH), 64, 67, 71(FF-2nd), 75, 76, 86, 91,

93 (FF), 95, 96, 99, 03, 07, 09, 13 NIT Summary: 19 appearances, 32 wins, 20 losses

#### ST JOHN'S

NCAA 51 (RR), 52 (FF-2nd), 61, 67, 68, 69, 73, 76, 77, 78, 79 (RR), 80, 82, 83, 84, 85

(FF), 86, 87, 88, 90, 91 (RR), 92, 93, 98, 99 (RR), 00, 02, 11, 15

NCAA Summary: 29 appearances, 27 wins, 31 losses NIT 39 (FF), 40, 43 (CH), 44 (CH), 45 (FF),

46, 47, 49, 50 (FF), 51 (FF), 52, 53 (FF-2nd), 58 (FF), 59 (CH), 60, 62 (FF-2nd), 65 (CH), 66, 70 (FF-2nd), 71, 72 (FF), 74, 75 (FF), 81, 89 (CH), 95, 03

(CH), 10, 13, 14

NIT Summary: 30 appearances, 47 wins, 32 losses

CBI: 09

CBI Summary: 1 appearance, 0 wins, 1 loss

#### **SETON HALL**

NCAA 88, 89 (FF-2nd), 91 (RR), 92, 93, 94, 00,

04, 06

NCAA Summary: 9 appearances, 15 wins, 9 losses NIT 41(FF), 51(4th), 52, 53 (CH), 55, 56,

41(FF), 51(4th), 52, 53 (CH), 55, 56, 57, 74, 77, 87, 95, 98, 99, 01, 03, 10, 12

NIT Summary: 17 appearances, 7 wins, 19 losses

#### **VILLANOVA**

NCAA 39 (FF), 49, 51, 55, 62 (RR), 64, 69, 70

(RR), 71(FF-2nd), 72, 78 (RR), 80, 81, 82 (RR), 83 (RR), 84, 85 (CH), 86, 88, 90, 91, 95, 96, 97, 99, 05, 06 (RR), 07, 08,

09 (FF), 10, 11, 13, 14, 15

NCAA Summary: 35 appearances, 51 wins, 34 losses

(1971 record voided)

NIT 59, 60, 63 (FF), 65 (FF-2nd), 66 (FF), 67, 68, 77 (FF), 87, 89, 92, 94 (CH), 00, 01,

02, 03, 04

NIT Summary: 17 appearances, 24 wins, 17 losses

#### **XAVIER**

NCAA 61,83, 86, 87, 88, 89, 90, 91, 93, 95, 97,

98, 01, 02, 03, 04, 06, 07,08, 09, 10, 11,

12. 14. 15

NCAA Summary 25 appearances, 23 wins, 25 losses

NIT 56, 57, 58 (CH), 84, 94, 99, 00 NIT Summary 7 appearances, 15 wins, 6 losses





Matt Stainbrook, Xavier

### 2014-15

NCAA R	ecord: 5-6; NIT	Record: 0-0		
NCAA	Butler	Texas (Midwest Region, Second Round, Pittsburgh, Pa.)	W	56-48
		Notre Dame (Midwest Region, Third Round, Pittsburgh, Pa.)	L	64-67(ot)
NCAA	Georgetown	Eastern Washington (South Region, Second Round, Portland, Ore.)	W	74-64
		Utah (South Region, Third Round, Portland, Ore.)	L	64-75
NCAA	Providence	Dayton (East Region, Second Round, Columbus, Ohio)	L	53-66
NCAA	St. John's	San Diego State (South Region, Second Round, Charlotte, N.C.)	L	64-76
NCAA	Villanova	Lafayette (East Region, Second Round, Pittsburgh, Pa.)	W	93-52
		North Carolina State (East Region, Third Round, Pittsburgh, Pa.)	L	68-71
NCAA	Xavier	Mississippi (West Region, Second Round, Jacksonville, Fla.)	W	76-57
		Georgia State (West Region, Third Round, Jacksonville, Fla.)	W	75-67
		Arizona (West Region Regional Semifinals, Los Angeles, Ca.)	1	60-68

#### 2013-14

NCAA	Record: 2-4; NIT	Record: 1-2
$\Lambda$	Craightan	Lauisiana

NCAA	Creighton	Louisiana-Lafayette (West Region Second Round, San Antonio, Texas)	W	76-66
		Baylor (West Region, Third Round, San Antonio, Texas)	L	55-85
NIT	Georgetown	West Virginia (First Round, Washington, D.C.)	W	77-65
		Florida State (Second Round, Tallahassee, Fla.)	L	90-101
NCAA	Providence	North Carolina (East Region First Round, San Antonio, Texas)	L	77-79
NIT	St. John's	Robert Morris (First Round, Queens, N.Y.)	L	78-89
NCAA	Villanova	Milwaukee (East Region Second Round, Buffalo, N.Y.)	W	73-53
		Connecticut (East Region Third Round, Buffalo, N.Y.)	L	60-66
NCAA	Xavier	North Carolina State (First Four, Dayton, Ohio)	L	63-68

#### 2012-13

#### NCAA Record: 13-7: NIT Record: 3-2

NCAA R	ecord: 13-/; NH	Record: 3-2		
NCAA	Cincinnati	Creighton (Midwest Region Second Round, Philadelphia, Pa.)	L	63-67
NCAA	Georgetown	Florida Gulf Coast (South Region Second Round, Philadelphia, Pa.)	L	68-78
NCAA	Louisville	No. Carolina A&T (Midwest Region Second Round, Lexington, Ky.)	W	79-48
		Colorado State (Midwest Region Third Round, Lexington, Ky.)	W	82-56
		Oregon (Midwest Region Regional Semifinals, Indianapolis, Ind.)	W	77-69
		Duke (Midwest Region Final, Indianapolis, Ind.)	W	85-63
		Wichita State (Final Four, National Semifinal, Atlanta, Ga.)	W	72-68
		Michigan (Final Four, National Final, Atlanta, Ga.)	W	82-76
NCAA	Marquette	Davidson (East Region Second Round, Lexington, Ky.)	W	59-58
		Butler (East Region Third Round, Lexington, Ky.)	W	74-72
		Miami, Fla. (East Region Regional Semifinals, Washington, D.C)	W	71-61
		Syracuse (Eest Region Regional Final, Washington, D.C.)	L	39-55
NCAA	Notre Dame	Iowa State (West Region Second Round, Dayton, Ohio)	L	58-76
NCAA	Pittsburgh	Wichita State (East Region Second Round, Salt Lake City, Utah)	L	55-73
NIT	Providence	Charlotte (First Round, Providence, R.I.)	W	75-66
		Robert Morris (Second Round, Providence, R.I.)	W	77-68
		Baylor (Quarterfinals, Waco, Texas)	L	68-79
NIT	St. John's	Saint Joseph's (First Round, Philadelphia, Pa.)	W	63-61
		Virginia (Second Round, Charlottesville, Va.)	L	68-50
NCAA	Syracuse	Montana (East Region Second Round, San Jose, Calif.)	W	81-34
		California (East Region Third Round, San Jose, Calif.)	W	66-60
		Indiana (East Region Regional Semifinals, Washington, D.C.)	W	61-50
		Marquette (East Region Regional Finals, Washington, D.C.)	W	55-39
		Michigan (Final Four, National Semifinal, Atlanta, Ga.)	L	56-61
NCAA	Villanova	North Carolina (South Region Second Round, Kansas City, Mo.)	L	71-78

Final 16: Louisville, Marquette, Syracuse; Final 8: Louisville, Marquette, Syracuse Final 4: Louisville, Syracuse



Bryce Cotton, Providence

#### 2011-12

NCAA Re	cord: 13-9; NIT	Record: 1-1; CBI Record: 6-0		
NCAA	Cincinnati	Texas (East Region Second Round, Nashville, Tenn.)	W	65-59
		Florida State (East Region Third Round, Nashville, Tenn.)	W	62-56
		Ohio State (East Region Regional Semifinals, Nashville, Tenn.)	L	66-81
NCAA	Connecticut	Iowa State (South Region Second Round, Louisville, Ky.)	L	64-77
NCAA	Georgetown	Belmont (Midwest Region Second Round, Columbus, Ohio)	W	74-59
		N.C. State (Midwest Region Third Round, Columbus, Ohio)	L	63-66
NCAA	Louisville	Davidson (West Region Second Round, Portland, Ore.)	W	69-62
	New Mexico (W	est Region Third Round, Portland, Ore.)	W	59-56
		Michigan State (West Region Regional Semifinals, Phoenix, Ariz.)	W	57-44
		Florida (West Region Final, Phoenix, Ariz.)	W	72-68
		Kentucky (Final Four, National Semifinal, New Orleans, La.)	L	61-69
NCAA	Marquette	BYU (West Region Second Round, Louisville, Ky.)	W	88-68
		Murray State (West Region Third Round, Louisville, Ky.)	W	62-53
		Florida (West Region Regional Semifinals, Phoenix, Ariz.)	L	58-68
NCAA	Notre Dame	Xavier (South Region Second Round, Greensboro, N.C.)	L	63-67
CBI	Pittsburgh	Wofford (First Round, Pittsburgh, Pa.)	W	81-63
		Princeton (Second Round, Pittsburgh, Pa.)	W	82-61
		Butler (Semifinals, Indianapolis, Ind.)	W	68-62 (ot)
		Washington State (Championship Series, Pullman, Wash.)	L	66-67
		Washington State (Championship Series, Pittsburgh, Pa.)	W	57-53
		Washington State (Championship Series, Pittsburgh, Pa.)	W	71-65
NIT	Seton Hall	Stony Brook (First Round, South Orange, N.J.)	W	63-61
		Massachusetts (Second Round, South Orange, N.J.)	L	67-77
NCAA	Syracuse	UNC Asheville (East Region Second Round, Pittsburgh, Pa.)	W	72-65
		Kansas State (East Region Third Round, Pittsburgh, Pa.)	W	75-59
		Wisconsin (East Region Regional Semifinals, Boston, Mass.)	W	64-63
		Ohio State (East Region Regional Finals, Boston, Mass.)	L	70-77
NCAA	South Florida	Temple (Midwest Region Second Round, Nashville, Tenn.)	W	58-44
		Ohio (Midwest Region Third Round, Nashville, Tenn.)	L	56-62
NCAA	West Virginia	Gonzaga (East Region Second Round, Pittsburgh, Pa.)	L	54-77
Final 16: Cincinnati, Louisville, Marquette, Syracuse; Final 8: Louisville, Syracuse; Final 4: Louisville				







### 2010-11

NCAA Re	ecord: 13-10			
NCAA	Cincinnati	Missouri (West Region Second Round, Washington, D.C.)	W	76-63
		Connecticut (West Region Third Round, Washington, D.C.)	L	58-69
NCAA	Connecticut	Bucknell (West Region Second Round, Washington, D.C.)	W	81-52
		Cincinnati (West Region Third Round, Washington, D.C.)	W	69-58
		San Diego State (West Region Semifinal, Anaheim, Calif.)	W	74-67
		Arizona (West Region Final, Anaheim, Calif.)	W	65-63
		Kentucky (Final Four, National Semifinal, Houston, Texas)	W	56-55
		Butler (Final Four, National Final, Houston, Texas)	W	53-41
NCAA	Georgetown	VCU (Southwest Region Second Round, Chicago, III.)	L	56-74
NCAA	Louisville	Morehead State (Southwest Region Second Round, Denver, Colo.)	L	61-62
NCAA	Marquette	Xavier (East Region Second Round, Cleveland, Ohio)	W	66-55
		Syracuse (East Region Third Round, Cleveland, Ohio)	W	66-62
		North Carolina (East Region Semifinal, Newark, N.J.)	L	63-81
NCAA	Notre Dame	Akron (Southwest Region Second Round, Chicago, III.)	W	69-56
		Florida State (Southwest Region Third Round, Chicago, III.)	L	57-71
NCAA	Pittsburgh	UNC Asheville (Southeast Region Second Round, Washington, D.C.)	W	74-51
		Butler (Southeast Region Third Round, Washington, D.C.)	L	70-71
NCAA	St. John's	Gonzaga (Southeast Region Second Round, Denver, Colo.)	L	71-86
NCAA	Syracuse	Indiana State (East Region Second Round, Cleveland, Ohio)	W	77-60
		Marquette (East Region Third Round, Cleveland, Ohio)	L	62-66
NCAA	Villanova	George Mason (East Region Second Round, Cleveland, Ohio)	L	57-61
NCAA	West Virginia	Clemson (East Region Second Round, Tampa, Fla.)	W	84-76
		Kentucky (East Region Third Round, Tampa, Fla.)	L	63-71
Final 16: Connecticut, Marquette; Final 8: Connecticut; Final 4: Connecticut; Champion: Connecticut				



Roy Hibbert, Georgetown





#### 2009-10

NCAA Re	ecord: 8-8; NIT I	Record: 1-5		
NIT	Connecticut	Northeastern (First Round, Storrs, Conn.)	W	59-57
		Virginia Tech (Second Round, Blacksburg, Va.)	L	63-65
	Cincinnati	Dayton (First Round, Cincinnati, Ohio)	L	66-81
NCAA	Georgetown	Ohio (Midwest Region First Round, Providence, R.I.)	L	83-97
NCAA	Louisville	California (South Region First Round, Jacksonville, Fla.)	L	62-77
NCAA	Marquette	Washington (East Region, San Jose, Calif.)	L	78-80
NCAA	Notre Dame	Old Dominion (South Region First Round, New Orleans, La.)	L	50-51
NCAA	Pittsburgh	Oakland (West Region First Round, Milwaukee, Wis.)	W	89-66
		Xavier (West Region Second Round, Milwaukee, Wis.)	L	68-71
NIT	St. John's	Memphis (First Round, Memphis, Tenn.)	L	71-73
NIT	Seton Hall	Texas Tech (First Round, Newark, N.J.)	L	69-87
NIT	USF	North Carolina State (First Round, Tampa, Fla.)	L	57-58
NCAA	Syracuse	Vermont (West Region First Round, Buffalo, N.Y.)	W	79-56
		Gonzaga (West Region Second Round, Buffalo, N.Y.)	W	87-65
		Butler (West Region Semifinal, Salt Lake City, Utah)	L	59-63
NCAA	Villanova	Robert Morris (South Region First Round, Providence, R.I.)	W	73-70 OT
		Saint Mary's (South Region Second Round, Providence, R.I.)	L	68-75
NCAA	West Virginia	Morgan State (East Region First Round, Buffalo, N.Y.)	W	77-50
		Missouri (East Region Second Round, Buffalo, N.Y.)	W	68-59
		Washington (East Region Semifinal, Syracuse, N.Y.)	W	69-56
		Kentucky (East Region Final, Syracuse, N.Y.)	W	73-66
		Duke (Final Four, National Semifinal, Indianapolis, Ind.)	L	57-78

Final 16: Syracuse, West Virginia; Final 8: West Virginia; Final 4: West Virginia

#### 2008-09


NCAA R	ecord: 17-7; NIT	Record: 3-3; CBI Record: 0-1		
NCAA	Connecticut	Chattanooga (West Region First Round, Philadelphia, Pa.)	W	103-47
		Texas A&M (West Region Second Round, Philadelphia, Pa.)	W	92-66
		Purdue (West Region Semifinal, Glendale, Ariz.)	W	72-60
		Missouri (West Region Final, Glendale, Ariz.)	W	82-75
		Michigan State (Final Four, National Semifinal, Detroit, Mich.)	L	73-82
NIT	Georgetown	Baylor (First Round, Waco, Texas)	L	72-74
NCAA	Louisville	Morehead State (Midwest Region First Round, Dayton, Ohio)	W	74-54
		Siena (Midwest Region Second Round, Dayton, Ohio)	W	79-72
		Arizona (Midwest Region Semifinal, Indianapolis, Ind.)	W	103-64
		Michigan State (Midwest Region Final, Indianapolis, Ind.)	L	52-64
NCAA	Marquette	Utah State (West Region First Round, Boise, Idaho)	W	58-57
		Missouri (West Region Second Round, Boise Idaho)	L	79-83
NIT	Notre Dame	UAB (First Round, Notre Dame, Ind.)	W	70-64
		New Mexico (Second Round, Notre Dame, Ind.)	W	70-68
		Kentucky (Third Round, Notre Dame, Ind.)	W	77-67
		Penn State (Semifinal, New York, N.Y.)	L	59-67
NCAA	Pittsburgh	East Tennessee State (East Region First Round, Dayton, Ohio)	W	71-62
		Oklahoma State (East Region Second Round, Dayton, Ohio)	W	84-76
		Xavier (East Region Semifinal, Boston, Mass.)	W	60-55
		Villanova (East Region Final, Boston, Mass.)	L	76-78
NIT	Providence	Miami (Fla.) (First Round, Providence, R.I.)	L	66-78
CBI	St. John's	Richmond (First Round, Richmond, Va.)	L	65-79
NCAA	Syracuse	Stephen F. Austin (South Region First Round, Miami, Fla.)	W	59-44
		Arizona State (South Region Second Round, Miami, Fla.)	W	78-67
		Oklahoma (South Region Semifinal, Memphis, Tenn.)	L	71-84
NCAA	Villanova	American (East Region First Round, Philadelphia, Pa.)	W	80-67
		UCLA (East Region Second Round, Philadelphia, Pa.)	W	88-69
		Duke (East Region Semifinal, Boston, Mass.)	W	77-54
		Pittsburgh (East Region Final, Boston, Mass.)	W	78-76
		North Carolina (Final Four, National Semifinal, Detroit, Mich.)	L	69-83
NCAA	West Virginia	Dayton (Midwest Region First Round, Minneapolis, Minn.)	L	60-68



Final 16: Connecticut, Louisville, Pittsburgh, Syracuse, Villanova; Final 8: Connecticut, Louisville, Pittsburgh, Villanova; Final 4: Connecticut, Villanova

#### 2007-08

NCAA Re	ecord: 11-8; NIT	Record: 2-1; CBI Record: 0-1		
CBI	Cincinnati	Bradley (First Round, Peoria, III.)	L	67-70
NCAA	Connecticut	San Diego (West Region First Round, Tampa, Fla.)	L	69-70 OT
NCAA	Georgetown	UMBC (Midwest Region First Round, Raleigh, N.C.	W	66-47
		Davidson (Midwest Region Second Round, Raleigh, N.C.)	L	70-74
NCAA	Louisville	Boise State (East Region First Round, Birmingham, Ala.)	W	79-69
		Oklahoma (East Region Second Round, Birmingham, Ala.)	W	78-48
		Tennessee (East Region Semifinal, Charlotte, N.C.)	W	79-60
		North Carolina (East Region Final, Charlotte, N.C.)	L	73-83
NCAA	Marquette	Kentucky (South Region First Round, Anaheim, Calif.)	W	74-66
		Stanford (South Region Second Round, Anaheim, Calif.)	L	81-82 OT
NCAA	Notre Dame	George Mason (East Region First Round, Denver, Colo.)	W	68-50
		Washington State (East Region Second Round, Denver, Colo.)	L	41-61
NCAA	Pittsburgh	Oral Roberts (South Region First Round, Denver, Colo.)	W	82-63
		Michigan State (South Region Second Round, Denver, Colo.)	L	54-65
NIT	Syracuse	Robert Morris (First Round, Syracuse, N.Y.)	W	87-81
		Maryland (Second Round, Syracuse, N.Y.)	W	88-72
		Massachusetts (Quarterfinal, Syracuse, N.Y.)	L	77-81
NCAA	Villanova	Clemson (Midwest Region First Round, Tampa, Fla.)	W	75-69
		Siena (Midwest Region Second Round, Tampa, Fla.)	W	84-72
		Kansas (Midwest Region Semifinal, Detroit, Mich.)	L	57-72
NCAA	West Virginia	Arizona (West Region First Round, Washington, D.C.)	W	75-65
		Duke (West Region Second Round, Washington, D.C.)	W	73-67
		Xavier (West Region Semifinal, Phoenix, Ariz.)	L	75-79 OT




Final 16: Louisville, Villanova, West Virginia; Final 8: Louisville

Final 16: Georgetown, Pittsburgh; Final 8: Georgetown; Final 4: Georgetown

#### 2006-07

<b>NCAA Rec</b>	ord: 7-6;	NIT	Record:	9-3
-----------------	-----------	-----	---------	-----

NCAA K	ecoru: /-0; mii	Record: 9-3		
NIT	DePaul	Hofstra (West Regon, First Round, Chicago, III.)	W	83-71
		Kansas State (West Region, Second Round, Manhattan, Kan.)	W	70-65
		Air Force (Quarterfinal Round, USAFA, Colo.)	L	51-52
NCAA	Georgetown	Belmont (East Region First Round, Winston-Salem, N.C.)	W	80-55
		Boston College (East Region Second Round, Winston-Salem, N.C.)	W	62-55
		Vanderbilt (East Region Semifinal, East Rutherford, N.J.)	W	66-65
		North Carolina (East Regional, Regoinal Final, East Rutherford, N.J.	W	96-84 OT
		Ohio State (Final Four, National Semifinal, Atlanta, Ga.)	L	60-67
NCAA	Louisville	Stanford (South Region First Round, Lexington, Ky.)	W	78-58
		Texas A&M (South Region Second Round, Lexington, Ky.)	L	69-72
NCAA	Marquette	Michigan State (East Region First Round, Winston-Salem, N.C.)	L	49-61
NCAA	Notre Dame	Winthrop (Midwest Region First Round, Spokane, Wash.)	L	64-74
NCAA	Pittsburgh	Wright State (West Region First Round, Buffalo, N.Y.)	W	79-58
		Virginia Commonwealth (West Region Second Round, Buffalo, N.Y.)	W	84-79 OT
		UCLA (West Region Semifinal, San Jose, Calif.)	L	55-64
NIT	Providence	Bradley (North Region, First Round, Peoria, III.)	L	78-90 OT
NIT	Syracuse	South Alabama (South Region, First Round, Syracuse, N.Y.)	W	79-73
		San Diego State (South Region, Second Round, Syracuse, N.Y.)	W	80-64
		Clemson (Quarterfinal Round, Clemson, S.C.)	L	70-74
NCAA	Villanova	Kentucky (West Region First Round, Chicago, III.)	L	58-67
NIT	West Virginia	Delaware State (East Region, First Round, Morgantown, W.Va.)	W	74-50
		Massachusetts (East Region, Second Round, Morgantown, W.Va.)	W	90-77
		North Carolina State (Quarterfinal, Morgantown, W.Va.)	W	71-66
		Mississippi State (Semifinal, New York, N.Y.)	W	63-62
		Clemson (Final, New York, N.Y.)	W	78-73

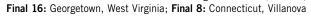






#### 2005-06

2005	-06			
NCAA R	ecord: 11-8; NIT	Record: 7-4		
NIT	Cincinnati	Charlotte (First Round, Cincinnati, Ohio)	W	86-80
		Minnesota (Second Round, Cincinnati, Ohio)	W	76-62
		South Carolina (Quarterfinal, Cincinnati, Ohio)	L	62-65
NCAA	Connecticut	Albany (Washington D.C. Region First Round, Philadelphia, Pa.)	W	72-59
		Kentucky (Washington D.C. Region Second Round, Philadelphia, Pa.)	W	87-83
		Washington (Washington D.C. Region Semifinal, Washington D.C.)	W	98-92 OT
		George Mason (Washington D.C. Region Final, Washington D.C.)	L	84-86 OT
NCAA	Georgetown	Northern Iowa (Minneapolis Region First Round, Philadelphia, Pa.)	W	54-49
		Ohio State (Minneapolis Region Second Round, Philadelphia, Pa.)	W	70-52
		Florida (Minneapolis Region Semifinal, Minneapolis, Minn.)	L	53-57
NIT	Louisville	Delaware State (First Round, Louisville, Ky.)	W	71-54
		Clemson (Second Round, Louisville, Ky.)	W	74-68
		Missouri State (Quarterfinal, Louisville, Ky.)	W	74-56
		South Carolina (Semifinal, New York, N.Y.)	L	63-78
NCAA	Marquette	Alabama (Oakland Region First Round, San Diego, Calif.)	L	85-90
NIT	Notre Dame	Vanderbilt (First Round, Notre Dame, Ind.)	W	79-69
		Michigan (Second Round, Ann Arbor, Mich.)	L	84-87 OT
NCAA	Pittsburgh	Kent State (Oakland Region First Round, Auburn Hills, Mich.)	W	79-64
		Bradley (Oakland Region Second Round, Auburn Hills, Mich.)	L	66-72
NIT	Rutgers	Penn State (Opening Round, University Park, Pa.)	W	76-71
		St. Joseph's (First Round, Philadelphia, Pa.)	L	62-71
NCAA	Seton Hall	Wichita State (Washington D.C. Region First Round, Greensboro, N.C.)	L	66-86
NCAA	Syracuse	Texas A&M (Atlanta Region First Round, Jacksonville, Fla.)	L	58-66
NCAA	Villanova	Monmouth (Minneapolis Region First Round, Philadelphia, Pa.)	W	58-45
		Arizona (Minneapolis Region Second Round, Philadelphia, Pa.)	W	82-78
		Boston College (Minneapolis Region Semifinal, Minneapolis, Minn.)	W	60-59 OT
		Florida (Minneapolis Region Final, Minneapolis, Minn.)	L	62-75
NCAA	West Virginia	Southern Illinois (Atlanta Region First Round, Auburn Hills, Mich.)	W	64-46
		NW State (Atlanta Region Second Round, Auburn Hills, Mich.)	W	67-54
		Texas (Atlanta Region Semifinal, Atlanta, Ga.)	L	71-74





Austin Croshere, Providence

### 2004-05

NCAA R	ecord: 7-6; NIT R	ecord: 2-2		
NCAA	Boston College	Pennsylvania (Chicago Region, First Round, Cleveland, Ohio)	W	85-65
		Wisconsin-Milw. (Chicago Region, Second Round, Cleveland, Ohio)	L	75-83
NCAA	Connecticut	Central Florida (Syracuse Region, First Round, Worcester, Mass.)	W	77-71
		NC State (Syracuse Region, First Round, Worcester, Mass.)	L	62-65
NIT	Georgetown	Boston University (First Round, Washington, D.C.)	W	64-34
		Cal-State Fullerton (Second Round, Washington, D.C.)	W	74-57
		South Carolina (Quarterfinal, Columbia, S.C.)	L	66-69
NIT	Notre Dame	Holy Cross (First Round, Notre Dame, Ind.)	L	73-78
NCAA	Pittsburgh	Pacific (Albuquerque Region First Round, Boise, Idaho)	L	71-79
NCAA	Syracuse	Vermont (Austin Region, First Round, Worcester, Mass.)	L	57-60
NCAA	Villanova	New Mexico (Syracuse Region, First Round, Nashville, Tenn.)	W	55-47
		Florida (Syracuse Region, Second Round, Nashville, Tenn.)	W	76-65
		North Carolina (Syracuse Region, Regional Semifinal, Syracuse, N.Y.)	L	66-67
NCAA	West Virginia	Creighton (Albuquerque Region, First Round, Cleveland, Ohio)	W	63-61
		Wake Forest (Albuquerque Region, Second Round, Cleveland, Ohio)	W	111-105 OT
		Texas Tech (Albuquerque Region, Regional Semifinal, Albuquerque, N.M.	1.) W	65-60
		Louisville (Albuquerque Region, Regional Final, Albuquerque, N.M.)	L	85-93 OT

Final 16: Villanova; Final 8: West Virginia

#### 2003-04

	<b>-</b>			
NCAA Re	cord: 12-5; NI <b>T</b>	Record: 10-4 (including two games between BIG EAST teams)		
NCAA	Boston College	Utah (St. Louis Region 1st Round, Milwaukee, Wis.)	W,	58-51
		Georgia Tech (St. Louis Region 2nd Round, Milwaukee, Wis.)	L,	54-57
NCAA	Connecticut	Vermont (Phoenix Region 1st Round, Buffalo, N.Y.)	W,	70-53
		DePaul (Phoenix Region 2nd Round, Buffalo, N.Y.)	W,	72-55
		Vanderbilt (Phoenix Region Semifinal, Phoenix, Ariz.)	W,	73-53
		Alabama (Phoenix Region Final, Phoenix, Ariz.)	W,	87-71
		Duke (Final Four, San Antonio, Texas)	W,	79-78
		Georgia Tech (Final Four, San Antonio, Texas)	W,	82-73 1st
NIT	Notre Dame	Purdue (1st Round, Notre Dame, Ind.)	W,	71-59
		Saint Louis (2nd Round, Ft. Wayne, Ind.)	W,	77-66
		Oregon (Quarterfinals, Notre Dame, Ind.)	L,	61-65
NCAA	Pittsburgh	UCF (East Rutherford Region 1st Round, Milwaukee, Wis.)	W,	53-44
		Wisconsin (East Rutherford Region 2nd Round, Milwaukee, Wis.)	W,	59-55
		Oklahoma State (East Rutherford Region Semifinal, E. Rutherford, N.J.)	L,	51-63
NCAA	Providence	Pacific (St. Louis Region 1st Round, Kansas City, Mo.)	L,	58-66
NIT	Rutgers	Temple (1st Round, Piscataway, N.J.)	W,	76-71
		West Virginia (2nd Round, Piscataway, N.J.)	W,	67-64
		Villanova (Quarterfinals, Piscataway, N.J.)	W,	72-60
		Iowa State (Semifinals, MSG, New York, N.Y.)	W,	84-81 OT
		Michigan (Championships, MSG, New York, N.Y.)	L,	55-62 2nd
NCAA	Seton Hall	Arizona (Atlanta Region 1st Round, Raleigh, N.C.)	W,	80-76
		Duke (Atlanta Region 2nd Round, Raleigh, N.C.)	L,	62-90
NCAA	Syracuse	BYU (Phoenix Region 1st Round, Denver, Colo.)	W,	80-75
		Maryland (Phoenix Region 2nd Round, Denver, Colo.)	W,	72-70
		Alabama (Phoenix Region Semifinal, Phoenix, Ariz.)	L,	71-80
NIT	Villanova	Drexel (1st Round, Villanova, Pa.)	L,	70-85
		Virginia (2nd Round, Villanova, Pa.)	W,	72-63
		Rutgers (Quarterfinals, Piscataway, N.J.)	L,	60-72
NIT	West Virginia	Kent State (Opening Round, Kent, Ohio)	W,	65-54
		Rhode Island (1st Round, Morgantown, W.Va.)	W,	79-72
		Rutgers (2nd Round, Piscataway, N.J.)	L,	64-67
Final 16:	Connecticut, Pit	tsburgh, Syracuse; Final 8: Connecticut; Final 4: Connecticut; Champion:	Connec	cticut



2002-03

NCAA Re	ecord: 12-3; NIT	Record: 12-5 (including two games between BIG EAST teams)				
NIT	Boston College	Fairfield (Opening Round, Bridgeport, Conn.)	W	90-78		
		Temple (1st Round, Philadelphia, Pa.)	L	62-75		
NCAA	Connecticut	BYU (South Region 1st Round, Spokane, Wash.)	W	58-53		
		Stanford (South Region 2nd Round, Spokane, Wash.)	W	85-74		
		Texas (South Region Semifinal, San Antonio, Texas)	L	78-82		
NIT	Georgetown	Tennessee (1st Round, Knoxville, Tenn.)	W	70-60		
		Providence (2nd Round, Providence, R.I.)	W	67-58		
		North Carolina (Quarterfinals, Chapel Hill, N.C.)	W	79-74		
		Minnesota (Semifinals, MSG, New York, N.Y.)	W	88-7		
		St. John's (Championship, MSG, New York, N.Y.)	L	67-70 2nd		
NCAA	Notre Dame	UW-Milwaukee (West Region 1st Round, Indianapolis, Ind.)	W	70-69		
		Illinois (West Region 2nd Round, Indianapolis, Ind.)	W	68-60		
		Arizona (West Region Semifinal, Anaheim, Calif.)	L	71-88		
NCAA	Pittsburgh	Wagner (Midwest Region 1st Round, Boston, Mass.)	W	87-61		
		Indiana (Midwest Region 2nd Round, Boston, Mass.)	W	74-52		
		Marquette (Midwest Region Semifinal, Minneapolis, Minn.)	L	74-77		
NIT	Providence	Richmond (Opening Round, Richmond, Va.)	W	67-49		
		College of Charleston (1st Round, Providence, R.I.)	W	69-64		
		Georgetown (2nd Round, Providence, R.I.)	L	58-67		
NIT	St. John's	Boston University (1st Round, Jamaica, N.Y.)	W	62-57		
		Virginia (2nd Round, Jamaica, N.Y.)	W	73-63		
		UAB (Quarterfinals, Jamaica, N.Y.)	W	79-71		
		Texas Tech (Semifinals, MSG, New York, N.Y.)	W	64-63		
		Georgetown (Championship, MSG, New York, N.Y.)	W	70-67 1st		
NIT	Seton Hall	Rhode Island (1st Round, Kingston, R.I.)	L	60-61		
NCAA	Syracuse	Manhattan (East Region 1st Round, Boston, Mass.)	W	76-65		
		Oklahoma State (East Region 2nd Round, Boston, Mass.)	W	68-56		
		Auburn (East Region Semifinal, Albany, N.Y.)	W	79-78		
		Oklahoma (East Region Final, Albany, N.Y.)	W	63-47		
		Texas (Final Four, New Orleans, La.)	W	95-84		
		Kansas (Final Four, New Orleans, La.)	W	81-78 1st		
NIT	Villanova	Siena (Opening Round, Albany, N.Y.)	L	59-74		
Final 16:	Final 16: Connecticut, Notre Dame, Pittsburgh, Syracuse; Final 8: Syracuse; Final 4: Syracuse; Champion: Syracuse					





57-63



#### 2001-02

NCAA Re	NCAA Record: 6-6; NIT Record: 5-4				
NCAA	Boston College	Texas (Midwest Region 1st Round, Dallas, Texas)	L	57-70	
NCAA	Connecticut	Hampton (East Region 1st Round, Washington, D.C.)	W	78-67	
		NC State (East Region 2nd Round, Washington, D.C.)	W	77-74	
		Southern Illinois (East Region Semifinal, Syracuse, N.Y.)	W	71-59	
		Maryland (East Region Final, Syracuse, N.Y.)	L	82-90	
NCAA	Miami	Missouri (West Region 1st Round, Albuquerque, N.M.)	L	80-93	
NCAA	Notre Dame	Charlotte (South Region 1st Round, Greenville, S.C.)	W	82-63	
		Duke (South Region 2nd Round, Greenville, S.C.)	L	77-84	
NCAA	Pittsburgh	Central Connecticut (South Region 1st Round, Pittsburgh, Pa.)	W	71-54	
		California (South Region 2nd Round, Pittsburgh, Pa.)	W	63-50	
		Kent State (South Region Semifinal, Lexington, Ky.)	L	73-78 OT	
NIT	Rutgers	Yale (1st Round, Piscataway, N.J.)	L	65-67	
NCAA	St. John's	Wisconsin (East Region 1st Round, Washington, D.C.)	L	70-80	
NIT	Syracuse	St. Bonaventure(1st Round, Syracuse, N.Y.)	W	76-66	
		Butler (2nd Round, Syracuse, N.Y.)	W	66-65 OT	
		Richmond (3rd Round, Richmond, Va.)	W	62-46	
		South Carolina (Semifinals, MSG, New York, N.Y.)	L	59-66	
		Temple (Consolation, MSG, New York, N.Y.)	L	54-65	
NIT	Villanova	Manhattan (1st Round, Villanova, Pa.)	W	84-69	
		Louisiana Tech (2nd Round, Villanova, Pa.)	W	67-64	

Temple (3rd Round, Philadelphia, Pa.)

Final 16: Pittsburgh; Final 8: Connecticut

#### 2000-01

#### NCAA Record: 5-5; NIT Record: 2-6

110/1/110	oolal o o, iiii ii	200141 2 0		
NCAA	Boston College	Southern Utah (East Region 1st Round, Uniondale, NY.)	W	68-65
		USC (East Region 2nd Round, Uniondale, N.Y.)	L	71-74
NIT	Connecticut	South Carolina (1st Round, Storrs, Conn.)	W	72-65
		Detroit (2nd Round, Storrs, Conn.)	L	61-67
NCAA	Georgetown	Arkansas (West Region 1st Round, Boise, Idaho)	W	63-61
		Hampton (West Region 2nd Round, Boise, Idaho)	W	76-57
		Maryland (West Region Semifinal, Anaheim, Calif.)	L	66-76
NIT	Miami	Auburn (1st Round, Auburn, Ala.)	L	58-60
NCAA	Notre Dame	Xavier (Midwest Region 1st Round, Kansas City, Mo.)	W	83-71
		Mississippi (Midwest Region 2nd Round, Kansas City, Mo.)	L	56-59
NIT	Pittsburgh	St. Bonaventure (1st Round, Pittsburgh, Pa.)	W	84-75
		Mississippi State (2nd Round, Pittsburgh, Pa.)	L	61-66
NCAA	Providence	Penn State (South Region 1st Round, New Orleans, La.)	L	59-69
NIT	Seton Hall	Alabama (1st Round, Tuscaloosa, Ala.)	L	79-85
NCAA	Syracuse	Hawaii (Midwest Region 1st Round, Dayton, Ohio)	W	79-69
		Kansas (Midwest Region 2nd Round, Dayton, Ohio)	L	58-87
NIT	Villanova	Minnesota (1st Round, Minneapolis, Minn.)	L	78-87
NIT	West Virginia	Richmond (1st Round, Richmond, Va.)	L	56-79
Final 16:	Georgetown			



#### 1999-2000

NCAA R	Record: 8-5; NIT	Record: 6-4		
NCAA	Connecticut	Utah State (South Region 1st Round, Birmingham, Ala.)	W	75-67
		Tennessee (South Region 2nd round, Birmingham, Ala.)	L	51-65
NIT	Georgetown	Virginia (1st Round, Charlottesville, Va.)	W	115-111 30T
		California (2nd Round, Berkeley, Calif.)	L	49-60
NCAA	Miami	Arkansas (South Region 1st Round, Nashville, Tenn.)	W	75-71
		Ohio State (South Region 2nd Round, Nashville, Tenn.)	W	75-62
		Tulsa (South Region Semifinal, Austin, Texas)	L	71-80
NIT	Notre Dame	Michigan (1st Round, Notre Dame, Ind.)	W	75-65
		Xavier (2nd Round, Notre Dame, Ind.)	W	76-64
		BYU (3rd Round, Notre Dame, Ind.)	W	64-52
		Penn State (Semifinals, MSG, New York, N.Y.)	W	73-52
		Wake Forest (Championship, MSG, New York, N.Y.)	L	61-71
NIT	Rutgers	Kent State (1st Round, Kent, Ohio)	L	62-73
NCAA	St. John's	Northern Arizona (West Region 1st Round, Tucson, Ariz.)	W	61-56
		Gonzaga (West Region 2nd Round, Tucson, Ariz.)	L	76-82
NCAA	Seton Hall	Oregon (East Region 1st Round, Buffalo, N.Y.)	W	72-71 OT
		Temple (East Region 2nd Round, Buffalo, N.Y.)	W	67-65 OT
		Oklahoma State (East Region Semifinal, Syracuse, N.Y.)	L	66-68
NCAA	Syracuse	Samford (Midwest Region 1st Round, Cleveland, Ohio)	W	79-65
		Kentucky (Midwest Region 2nd Round, Cleveland, Ohio)	W	52-50
		Mich. State (Midwest Region Semifinal, Auburn Hills, Mich.)	L	58-75
NIT	Villanova	Delaware (1st Round, Villanova, Pa.)	W	72-63
		Kent State (2nd Round, Villanova, Pa.)	L	67-81
Final 16	Miami Seton	Hall Syracuse		



Final 16: Miami, Seton Hall, Syracuse

#### 1998-99

NCAA Re	cord: 10-4; <b>NIT</b>	Record: 1-4				
NCAA	Connecticut	Texas-San Antonio (West Region 1st Round, Denver, Colo.)	W	91-66		
		New Mexico (West Region 2nd Round, Denver, Colo.)	W	78-56		
		Iowa (West Region Semifinal, Phoenix, Ariz.)	W	76-68		
		Gonzaga (West Region Final, Phoenix, Ariz.)	W	67-62		
		Ohio State (Final Four, St. Petersburg, Fla.)	W	64-58		
		Duke (Final Four, St. Petersburg, Fla.)	W	77-74		
1st						
NIT	Georgetown	Princeton (1st Round, Princeton, N.J.)	L	47-54		
NCAA	Miami	Lafayette (East Region 1st Round, Boston, Mass.)	W	75-54		
		Purdue (East Region 2nd Round, Boston, Mass.)	L	63-73		
NIT	Providence	NC State (1st Round, Raleigh, N.C.)	L	86-92		
NIT	Rutgers	Hofstra (1st Round, Piscataway, N.J.)	W	58-45		
		Clemson (2nd Round, Piscataway, N.J.)	L	68-78		
NCAA	St. John's	Samford (South Region 1st Round, Orlando, Fla.)	W	69-43		
		Indiana (South Region 2nd Round, Orlando, Fla.)	W	86-61		
		Maryland (South Region Semifinal, Knoxville, Tenn.)	W	76-62		
		Ohio State (South Region Final, Knoxvillle, Tenn.)	L	74-77		
NIT	Seton Hall	Old Dominion (1st Round, Norfolk, Va.)	L	56-75		
NCAA	Syracuse	Oklahoma St. (South Region 1st Round, Indianapolis, Ind.)	L	61-69		
NCAA	Villanova	Mississippi (Midwest Region 1st Round, Milwaukee, Wis.)	L	70-72		
Final 16:	inal 16: Connecticut, St. John's; Final 8: Connecticut, St. John's; Final 4: Connecticut; Champion: Connecticut					



NCAA	Record:	7-5;	NIT	Record:	1-2

ccoid. / O, itil i	NCCOIG. 1 Z		
Connecticut	Fairleigh Dickinson (East Region 1st Round, Washington, D.C.)	W	93-85
	Indiana (East Region 2nd Round, Washington, D.C.)	W	78-68
	Washington (East Region Semifinal, Greensboro, N.C.)	W	75-74
	North Carolina (East Region Final, Greensboro, N.C.)	L	64-75
Georgetown	Florida (1st round, Gainesville, Fla.)	W	71-69
	Georgia Tech (2nd Round, Atlanta, Ga.)	L	79-80 OT
Miami	UCLA (South Region 1st Round, Atlanta, Ga.)	L	62-65
St. John's	Detroit (Midwest Region 1st Round, Chicago, III.)	L	64-66
Seton Hall	Georgia Tech (1st Round, Atlanta, Ga.)	L	78-88
Syracuse	Iona (South Region 1st Round, Lexington, Ky.)	W	63-61
	New Mexico (South Region 2nd Round, Lexington, Ky.)	W	56-46
	Duke (South Region Semifinal, St. Petersburg, Fla.)	L	67-80
West Virginia	Temple (West Region 1st Round, Boise, Idaho)	W	82-52
	Cincinnati (West Region 2nd Round, Boise, Idaho)	W	75-74
	Utah (West Region Semifinal, Anaheim, Calif.)	L	62-65
	Georgetown Miami St. John's Seton Hall Syracuse	Indiana (East Region 2nd Round, Washington, D.C.) Washington (East Region Semifinal, Greensboro, N.C.) North Carolina (East Region Final, Greensboro, N.C.) Florida (1st round, Gainesville, Fla.) Georgia Tech (2nd Round, Atlanta, Ga.)  Miami UCLA (South Region 1st Round, Atlanta, Ga.) St. John's Detroit (Midwest Region 1st Round, Chicago, III.) Seton Hall Georgia Tech (1st Round, Atlanta, Ga.) Syracuse Iona (South Region 1st Round, Lexington, Ky.) New Mexico (South Region 2nd Round, Lexington, Ky.) Duke (South Region Semifinal, St. Petersburg, Fla.)  West Virginia Temple (West Region 1st Round, Boise, Idaho) Cincinnati (West Region 2nd Round, Boise, Idaho)	Connecticut Fairleigh Dickinson (East Region 1st Round, Washington, D.C.) W Indiana (East Region 2nd Round, Washington, D.C.) W Washington (East Region Semifinal, Greensboro, N.C.) W North Carolina (East Region Final, Greensboro, N.C.) L Georgetown Florida (1st round, Gainesville, Fla.) W Georgia Tech (2nd Round, Atlanta, Ga.) L Miami UCLA (South Region 1st Round, Atlanta, Ga.) L St. John's Detroit (Midwest Region 1st Round, Chicago, III.) L Seton Hall Georgia Tech (1st Round, Atlanta, Ga.) L Syracuse Iona (South Region 1st Round, Lexington, Ky.) W New Mexico (South Region 2nd Round, Lexington, Ky.) W Duke (South Region Semifinal, St. Petersburg, Fla.) L West Virginia Temple (West Region 1st Round, Boise, Idaho) W Cincinnati (West Region 2nd Round, Boise, Idaho) W

Final 16: Connecticut, Syracuse, West Virginia; Final 8: Connecticut







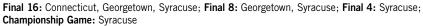
#### 1996-97

	• •			
NCAA Red	cord: 5-4 ; NIT F	Record: 9-6		
NCAA	Boston College	Valparaiso (West Region 1st Round, Salt Lake City, Utah)	W	73-66
		St. Joseph's (West Region 2nd Round, Salt Lake City, Utah)	L	77-81 OT
NIT	Connecticut	Iona (1st round, Storrs, Conn.)	W	71-66
		Bradley (2nd round, Storrs, Conn.)	W	63-47
		Nebraska (Quarterfinals, Storrs, Conn.)	W	76-67
		Florida State (Semifinals, MSG, New York, N.Y.)	L	65-71 OT
		Arkansas (Consolation, MSG, New York, N.Y.)	W	74-64
NCAA	Georgetown	Charlotte (West Region 1st Round, Tucson, Ariz.)	L	67-79
NIT	Miami	Michigan (1st round, Ann Arbor, Mich.)	L	73-76
NIT	Notre Dame	Oral Roberts (1st round, Notre Dame, Ind.)	W	74-58
		Texas Christian (2nd round, Notre Dame, Ind.)	W	82-72
		Michigan (Quarterfinals, Notre Dame, Ind.)	L	66-67
NIT	Pittsburgh	New Orleans (1st round, Pittsburgh, Pa.)	W	82-63
		Arkansas (2nd round, Fayetteville, Ark.)	L	71-76
NCAA	Providence	Marquette (Southeast Region 1st Round, Charlotte, N.C.)	W	81-59
		Duke (Southeast Region 2nd Round, Charlotte, N.C.)	W	98-87
		Chattanooga (Southeast Region Semifinal, Birmingham, Ala.)	W	71-65
		Arizona (Southeast Region Final, Birmingham, Ala.)	L	92-96 OT
NIT	Syracuse	Florida State (1st round, Syracuse, N.Y.)	L	67-82
NCAA	Villanova	Long Island (East Region 1st Round, Winston-Salem, N.C.)	W	101-91
		California (East Region 2nd Round, Winston-Salem, N.C.)	L	68-75
NIT	West Virginia	Bowling Green (1st round, Morgantown, W. Va.)	W	98-95
		NC State (2nd round, Raleigh, N.C.)	W	76-73
		Florida State (Quarterfinals, Morgantown, W. Va.)	L	71-76

Final 16: Providence; Final 8: Providence



NCAA R	ecord: 12-5; NIT	Record: 1-1		
NCAA	Boston College	Indiana (Southeast Region 1st Round, Orlando, Fla.)	W	64-51
		Georgia Tech (Southeast Region 2nd Round, Orlando, Fla.)	L	89-103
NCAA	Connecticut	Colgate (Southeast Region 1st Round, Indianapolis, Ind.)	W	68-59
		Eastern Michigan (Southeast Region 2nd Round, Indianapolis, Ind.)	W	95-81
		Mississippi State (Southeast Region Semifinal, Lexington, Ky.)	L	55-60
NCAA	Georgetown	Mississippi Valley State (East Region 1st Round, Richmond, Va.)	W	93-56
		New Mexico (East Region 2nd Round, Richmond, Va.)	W	73-62
		Texas Tech (East Region Semifinal, Atlanta, Ga.)	W	98-90
		Massachusetts (East Region final, Atlanta, Ga.)	L	62-86
NIT	Providence	Fairfield (1st round, New Haven, Conn.)	W	91-79
		St. Joseph's (2nd round, Providence, R.I.)	L	62-82
NCAA	Syracuse	Montana State (West Region 1st Round, Albuquerque, N.M.)	W	88-55
		Drexel (West Region 2nd Round, Albuquerque, N.M.)	W	69-58
		Georgia (West Region Semifinal, Denver, Colo.)	W	83-81 OT
		Kansas (West Region final, Denver, Colo.)	W	60-57
		Mississippi State (Final Four, East Rutherford, N.J.)	W	77-69
		Kentucky (Final Four, East Rutherford, N.J.)	L	67-76 -2nd
NCAA	Villanova	Portland (Midwest Region 1st Round, Milwaukee, Wis.)	W	92-58
		Louisville (Midwest Region 2nd Round, Milwaukee, Wis.)	L	64-68
Final 1C	C			






1994-	95					
NCAA R	ecord: 6-4; NIT	Record: 1-4				
NCAA	Connecticut	Chattanooga (West Region 1st Round, Salt Lake City, Utah)	W	100-71		
		Cincinnati (West Region 2nd Round, Salt Lake City, Utah)	W	96-91		
		Maryland (West Region Semifinal, Oakland, Calif.)	W	99-89		
		UCLA (West Region Final, Oakland, Calif.)	L	96-102		
NCAA	Georgetown	Xavier (Southeast Region 1st Round, Tallahassee, Fla.)	W	68-63		
		Weber State (Southeast Region 2nd Round, Tallahassee, Fla.)	W	53-51		
		North Carolina (Southeast Region Semifinal, Birmingham, Ala.)	L	64-74		
NIT	Miami	Penn State (1st Round, State College, Pa.)	L	56-62		
NIT	Providence	College of Charleston (1st Round, Providence, R.I.)	W	72-67		
		Virginia Tech (2nd Round, Providence, R.I.)	L	78-91		
NIT	St. John's	South Florida (1st Round, Tampa, Fla.)	L	67-74		
NIT	Seton Hall	Canisius (1st Round, Buffalo, N.Y.)	L	71-83		
NCAA	Syracuse	Southern Illinois (Midwest Region 1st Round, Austin, Texas)	W	96-92		
		Arkansas (Midwest Region 2nd Round, Austin, Texas)	L	94-96 OT		
NCAA	Villanova	Old Dominion (East Region 1st Round, Albany, N.Y.)	L	81-89 30T		
Final 16	Final 16: Georgetown, Connecticut; Final 8: Connecticut					



### 1993-94

Record: 5-0		
Washington State (East Region 1st Round, Landover, Md.)	W	67-64
North Carolina (East Region 2nd Round, Landover, Md.)	W	75-72
Indiana (East Region Semifinal, Miami, Fla.)	W	77-68
Florida (East Region Final, Miami, Fla.)	L	66-74
Rider (East Region 1st Round, Uniondale, N.Y.)	W	64-46
George Washington (East Region 2nd Round, Uniondale, N.Y.)	W	75-63
Florida (East Region Semifinal, Miami, Fla.)	L	60-69 OT
Illinois (Midwest Region 1st Round, Oklahoma City, Okla.)	W	84-77
Arkansas (Midwest Region 2nd Round, Oklahoma City, Okla.)	L	73-85
Alabama (Southeast Region 1st Round, Lexington, Ky.)	L	70-76
Michigan State (Southeast Region 1st Round, St. Petersburg, Fla.)	L	77-84
Hawaii (West Region 1st Round, Ogden, Utah)	W	92-78
UW-Green Bay (West Region 2nd Round, Ogden, Utah)	W	64-59
Missouri (West Region Semifinal, Los Angeles, Calif.)	L	88-98 OT
Canisius (1st Round, Villanova, Pa.)	W	103-79
Duquesne (2nd Round, Pittsburgh, Pa.)	W	82-67
Xavier (3rd Round, Villanova, Pa.)	W	76-74
Siena (Semifinals, MSG, New York, N.Y.)	W	66-58
Vanderbilt (Championship, MSG, New York, N.Y.)	W	80-73 – 1st
racuse, Boston College; Final 8: Boston College		
	Washington State (East Region 1st Round, Landover, Md.) North Carolina (East Region 2nd Round, Landover, Md.) Indiana (East Region Semifinal, Miami, Fla.) Florida (East Region 1st Round, Uniondale, N.Y.) Rider (East Region 1st Round, Uniondale, N.Y.) George Washington (East Region 2nd Round, Uniondale, N.Y.) Florida (East Region Semifinal, Miami, Fla.) Illinois (Midwest Region 1st Round, Oklahoma City, Okla.) Arkansas (Midwest Region 2nd Round, Oklahoma City, Okla.) Alabama (Southeast Region 1st Round, Lexington, Ky.) Michigan State (Southeast Region 1st Round, St. Petersburg, Fla.) Hawaii (West Region 1st Round, Ogden, Utah) UW-Green Bay (West Region 2nd Round, Ogden, Utah) Missouri (West Region Semifinal, Los Angeles, Calif.) Canisius (1st Round, Villanova, Pa.) Duquesne (2nd Round, Pittsburgh, Pa.) Xavier (3rd Round, Villanova, Pa.) Siena (Semifinals, MSG, New York, N.Y.)	Washington State (East Region 1st Round, Landover, Md.) North Carolina (East Region 2nd Round, Landover, Md.) Windiana (East Region Semifinal, Miami, Fla.) Florida (East Region 1st Round, Uniondale, N.Y.) Windiana (East Region 1st Round, Uniondale, N.Y.) Windiana (East Region 1st Round, Uniondale, N.Y.) Windiana (East Region Semifinal, Miami, Fla.) Windiana (East Region Semifinal, Miami, Fla.) Windiana (East Region Semifinal, Miami, Fla.) Windiana (East Region 1st Round, Oklahoma City, Okla.) Windiana (Midwest Region 1st Round, Oklahoma City, Okla.) Windiana (Southeast Region 1st Round, Lexington, Ky.) Windiana (Southeast Region 1st Round, St. Petersburg, Fla.) Windiana (West Region 1st Round, Ogden, Utah) Windiana (West Region Semifinal, Los Angeles, Calif.) Canisius (1st Round, Villanova, Pa.) Windiana (Semifinals, MSG, New York, N.Y.) Winderbilt (Championship, MSG, New York, N.Y.)



#### 1992-93

TOOL	JU			
NCAA R	ecord: 2-3; NIT R	ecord: 9-5 (including one game between BIG EAST teams)		
NIT	Boston College	Niagara (1st Round, Niagara, N.Y.)	W	87-83
		Rice (2nd Round, Chestnut Hill, Mass.)	W	101-68
		Providence (3rd Round, Chestnut Hill, Mass.)	L	58-75
NIT	Connecticut	Jackson State (1st Round, Storrs, Conn.)	L	88-90 OT
NIT	Georgetown	Arizona State (1st Round, Tempe, Ariz.)	W	78-68
		UTEP (2nd Round, Washington, D.C.)	W	71-44
		Miami, Ohio (3rd Round, Fairfax, Va.)	W	66-53
		UAB (Semifinals, MSG, New York, N.Y.)	W	45-41
		Minnesota (Championship, MSG, New York, N.Y.)	L	61-62
NCAA	Pittsburgh	Utah (Southeast Region 1st Round, Nashville, Tenn.)	L	65-86
NIT	Providence	James Madison (1st Round, Providence, R.I.)	W	73-61
		West Virginia (2nd Round, Providence, R.I.)	W	68-67
		Boston College (3rd Round, Chestnut Hill, Mass.)	W	75-58
		Minnesota (Semifinals, MSG, New York, N.Y.)	L	60-76
		UAB (Consolation, MSG, New York, N.Y.)	L	52-55
NCAA	St. John's	Texas Tech (East Region 1st Round, Winston-Salem, N.C.)	W	85-67
		Arkansas (East Region 2nd Round, Winston-Salem, N.C.)	L	74-80
NCAA	Seton Hall	Tennessee State (Southeast Region 1st Round, Orlando, Fla.)	W	81-59
		Western Kentucky (Southeast Region 2nd Round, Orlando, Fla.)	L	68-72

#### 1991-92

N	CA	A Rec	·hrd•	1-1.	NIT	Record.	2-3

NCAA Record: 4-4; NIT Record: 2-3					
NIT	Boston College	Southern Illinois (1st Round, Chestnut Hill, Mass.)	W	78-69	
		Rhode Island (2nd Round, Chestnut Hill, Mass.)	L	80-81 20T	
NCAA	Connecticut	Nebraska (Southeast Region 1st Round, Cincinnati, Ohio)	W	86-65	
		Ohio State (Southeast Region 2nd Round, Cincinnati, Ohio)	L	55-78	
NCAA	Georgetown	South Florida (West Region 1st Round, Boise, Idaho)	W	75-60	
		Florida State (West Region 2nd Round, Boise, Idaho)	L	68-78	
NIT	Pittsburgh	Penn State (1st Round, State College, Pa.)	W	67-65	
		Florida (2nd Round, Pittsburgh, Pa.)	L	74-77	
NCAA	St. John's	Tulane (Southeast Region 1st Round, Atlanta, Ga.)	L	57-61	
NCAA	Seton Hall	La Salle (East Region 1st Round, Greensboro, N.C.)	W	78-76	
		Missouri (East Region 2nd Round, Greensboro, N.C.)	W	88-71	
		Duke (East Region Semifinal, Philadelphia, Pa.)	L	69-81	
NCAA	Syracuse	Princeton (East Region 1st Round, Worcester, Mass.)	W	51-43	
		Massachusetts (East Region 2nd Round, Worcester, Mass.)	L	71-77 OT	
NIT	Villanova	Virginia (1st Round, Villanova, Pa.)	L	80-83	
Final 16:	Seton Hall				







#### 1990-91

NCAA Re	ecord: 11-7; NIT	Record: 2-1		
NCAA	Connecticut	LSU (Midwest Region 1st Round, Minneapolis, Minn.)	W	79-62
		Xavier (Midwest Region 2nd Round, Minneapolis, Minn.)	W	66-50
		Duke (Midwest Region Semifinal, Pontiac, Mich.)	L	67-81
NCAA	Georgetown	Vanderbilt (West Region 1st Round, Tucson, Ariz.)	W	70-60
		UNLV (West Region 2nd Round, Tucson, Ariz.)	L	54-62
NCAA	Pittsburgh	Georgia (Southeast Region 1st Round, Louisville, Ky.)	W	76-68 OT
		Kansas (Southeast Region 2nd Round, Louisville, Ky.)	L	66-77
NIT	Providence	James Madison (1st Round, Providence, R.I.)	W	98-93 201
		West Virginia (2nd Round, Providence, R.I.)	W	85-79
		Oklahoma (3rd Round, Providence, R.I.)	L	74-83
NCAA	St. John's	Northern Illinois (Midwest Region 1st Round, Dayton, Ohio)	W	75-68
		Texas (Midwest Region 2nd Round, Dayton, Ohio)	W	84-76
		Ohio State (Midwest Region Semifinal, Pontiac, Mich.)	W	91-74
		Duke (Midwest Region Final, Pontiac, Mich.)	L	61-78
NCAA	Seton Hall	Pepperdine (West Region 1st Round, Salt Lake City, Utah)	W	71-51
		Creighton (West Region 2nd Round, Salt Lake City, Utah)	W	81-69
		Arizona (West Region Semifinal, Seattle, Wash.)	W	81-77
		UNLV (West Region Final, Seattle, Wash.)	L	65-77
NCAA	Syracuse	Richmond (East Region 1st Round, College Park, Md.)	L	69-73
NCAA	Villanova	Princeton (East Region 1st Round, Syracuse, N.Y.)	W	50-48
		North Carolina (East Region 2nd Round, Syracuse, N.Y.)	L	69-84
Final 16	: Connecticut, St	John's, Seton Hall; <b>Final 8:</b> St. John's, Seton Hall		



NCAA Re	ecord: 7-6							
NCAA	Connecticut	Boston University (East Region 1st Round, Hartford, Conn.)	W	76-52				
		California (East Region 2nd Round, Hartford, Conn.)	W	74-54				
		Clemson (East Region Semifinal, East Rutherford, N.J.)	W	71-70				
		Duke (East Region Final, East Rutherford, N.J.)	L	78-79 OT				
NCAA	Georgetown	Texas Southern (Midwest Region 1st Round, Indianapolis, Ind.)	W	70-52				
		Xavier (Midwest Region 2nd Round, Indianapolis, Ind.)	L	71-74				
NCAA	Providence	Ohio State (West Region 1st Round, Salt Lake City, Utah)	L	83-84 OT				
NCAA	St. John's	Temple (East Region 1st Round, Atlanta, Ga.)	W	81-65				
		Duke (East Region 2nd Round, Atlanta, Ga.)	L	72-76				
NCAA	Syracuse	Coppin State (Southeast Region 1st Round, Richmond, Va.)	W	71-48				
		Virginia (Southeast Region 2nd Round, Richmond, Va.)	W	63-61				
		Minnesota (Southeast Region Semifinal, New Orleans, La.)	L	75-82				
NCAA	Villanova	LSU (Southeast Regional, Knoxville, Tenn.)	L	63-70				
Final 16:	Final 16: Connecticut, Syracuse; Final 8: Connecticut							



Mark Tillmon, Georgetown

### **1988-89** NCAA Record: 11-5; NIT Record: 9-2

NCAA R	ecora: 11-5 ;	NII Record: 9-2		
NIT	Connecticu	t Charlotte (1st Round, Charlotte, N.C.)	W	67-62
		California (2nd Round, Hartford, Conn.)	W	73-72
		UAB (3rd Round, Storrs, Conn.)	L	79-85
NCAA	Georgetown	Princeton (East Region 1st Round, Providence, R.I.)	W	50-49
		Notre Dame (East Region 1st Round, Providence, R.I.)	W	81-74
		NC State (East Region Semifinal, East Rutherford, N.J.)	W	69-61
		Duke (East Region Final, East Rutherford, N.J.)	L	77-85
NCAA	Pittsburgh	Ball State (Midwest Region 1st Round, Indianapolis, Ind.)	L	64-68
NCAA	Providence	Virginia (Southeast Region 1st Round, Nashville, Tenn.)	L	97-100
NIT	St. John's	Mississippi (1st Round, Jamaica, N.Y.)	W	70-67
		Oklahoma State (2nd Round, Jamaica, N.Y.)	W	76-64
		Ohio State (3rd Round, Columbus, Ohio)	W	83-80 OT
		UAB (Semifinals, MSG, New York, N.Y.)	W	76-65
		Saint Louis (Championship, MSG, New York, N.Y.)	W	73-65
NCAA	Seton Hall	SW Missouri State (West Region 1st Round, Tucson, Ariz.)	W	60-51
		Evansville (West Region 2nd Round, Tucson, Ariz.)	W	87-73
		Indiana (West Region Semifinal, Denver, Colo.)	W	78-65
		UNLV (West Region Final, Denver, Colo.)	W	84-61
		Duke (Final Four, Seattle, Wash.)	W	95-78
		Michigan (Final Four, Seattle, Wash.)	L	80-79 OT 2nd
NCAA	Syracuse	Bucknell (Midwest Region 1st Round, Dallas, Texas)	W	104-81
		Colorado State (Midwest Region 2nd Round, Dallas, Texas)	W	65-50
		Missouri (Midwest Region Semifinal, Minneapolis, Minn.)	W	83-80
		Illinois (Midwest Region Final, Minneapolis, Minn.)	L	86-89
NIT	Villanova	St. Peter's (1st Round, Villanova, Pa.)	W	76-56
		Penn State (2nd Round, Villanova, Pa.)	W	76-67
		Michigan State (3rd Round, Villanova, Pa.)	L	63-70
Final 16	· Georgetown	Seton Hall Syracuse: Final 8: Georgetown Seton Hall Syracuse: Final	4. Seton H	lall.

Final 16: Georgetown, Seton Hall, Syracuse; Final 8: Georgetown, Seton Hall, Syracuse; Final 4: Seton Hall; Championship Game: Seton Hall

#### 1987-88

NCAA Re	cord: 7-6 ; NIT F	Record: 8-2 (including one game between BIG EAST teams)		
NIT	Boston College	Siena (1st Round, Chestnut Hill, Mass.)	W	73-65
		Evansville (2nd Round, Evansville, Ind.)	W	86-81
		Middle Tennessee State (3rd Round, Murfreesboro, Tenn.)	W	78-69
		Connecticut (Semifinals, MSG, New York, N.Y.)	L	67-73
		Colorado State (Consolation, MSG, New York, N.Y.)	L	57-58
NIT	Connecticut	West Virginia (1st Round, Morgantown, W. Va.)	W	62-57
		Louisiana Tech (2nd Round, Hartford, Conn.)	W	65-59
		Virginia Commonwealth (3rd Round, Storrs, Conn.)	W	72-61
		Boston College (Semifinals, MSG, New York, N.Y.)	W	73-67
		Ohio State (Championship, MSG, New York, N.Y.)	W	72-67 1st
NCAA	Georgetown	LSU (East Region 1st Round, Hartford, Conn.)	W	66-63
		Temple (East Region 2nd Round, Hartford, Conn.)	L	53-74
NCAA	Pittsburgh	Eastern Michigan (Midwest Region 1st Round, Lincoln, Neb.)	W	108-90
		Vanderbilt (Midwest Region 2nd Round, Lincoln, Neb.)	L	74-80 OT
NCAA	St. John's	Florida (West Regional1st Round, Salt Lake City, Utah)	L	59-62
NCAA	Seton Hall	UTEP (West Region 1st Round, Los Angeles, Calif.)	W	80-64
		Arizona (West Region 2nd Round, Los Angeles, Calif.)	L	55-84
NCAA	Syracuse	North Carolina A&T (East Region 1st Round, Chapel Hill, Mass.)	W	69-55
		Rhode Island (East Region 2nd Round, Chapel Hill, N.C.)	W	94-97
NCAA	Villanova	Arkansas (Southeast Region 1st Round, Cincinnati, Ohio)	W	82-74
		Illinois (Southeast Region 2nd Round, Cincinnati, Ohio)	W	66-63
		Kentucky (Southeast Region Semifinal, Birmingham, Ala.)	W	80-74
		Oklahoma (Southeast Region Final, Birmingham, Ala.)	L	59-78
Final 10	Villamana Final	0 \/:!!		



Final 16: Villanova; Final 8: Villanova

#### 1986-87

NCAA Georgetown Bucknell (Southeast Region 1st Round, Atlanta, Ga.) W 75-53 Ohio State (Southeast Region 2nd Round, Atlanta, Ga.) W 82-79	
Vanco (Carthard Davis Cartifical Lavis III Van	
Kansas (Southeast Region Semifinal, Louisville, Ky.) W 70-57	
Providence (Southeast Region Final, Louisville, Ky.) L 73-88	,
NCAA Pittsburgh Marist (West Region 1st Round, Tucson, Ariz.) W 93-68	j
Oklahoma (West Region 2nd Round, Tucson, Ariz.) L 93-96	
NCAA Providence UAB (Southeast Region 1st Round, Birmingham, Ala.) W 90-68	,
Austin Peay (Southeast Region 2nd Round, Birmingham, Ala.) W 90-87 C	JΤ
Alabama (Southeast Region Semifinal, Louisville, Ky.) W 103-82	2
Georgetown (Southeast Region Final, Louisville, Ky.) W 88-73	
Syracuse (Final Four, New Orleans, La.) L 63-77	
NCAA St. John's Wichita State (Midwest Region 1st Round, Rosemont, III.) W 57-55	
DePaul (Midwest Region 2nd Round, Rosemont, III.) L 75-83 C	)T
NIT Seton Hall Niagara (1st Round, Buffalo, N.Y.) L 65-74	
NCAA Syracuse Georgia Southern (East Region 1st Round, Syracuse, N.Y.) W 79-73	
Western Kentucky (East Region 2nd Round, Syracuse, N.Y.) W 104-86	õ
Florida (East Region Semifinal, East Rutherford, N.J.) W 87-81	
North Carolina (East Region Final, East Rutherford, N.J.) W 79-75	
Providence (Final Four, New Orleans, La.) W 77-63	
Indiana (Final Four, New Orleans, La.) L 73-74	
NIT Villanova La Salle (1st Round, Villanova, Pa.) L 84-86	
Final 16: Georgetown, Providence, Syracuse; Final 8: Georgetown, Providence, Syracuse; Final 4: Providence, Syracuse;	ıse
Championship Game: Syracuse	



**1985-86**NCAA Record: 4-4 · NIT Record: 2-2

NCAA	Record: 4-4; NII	Record: 2-2		
NCAA	Georgetown	Texas Tech (Midwest Region 1st Round, Dayton, Ohio)	W	70-64
		Michigan State (Midwest Region 2nd Round, Dayton, Ohio)	L	68-80
NIT	Pittsburgh	Southwest Missouri State (1st Round, Springfield, Mo.)	L	53-59
NIT	Providence	Boston University (1st Round, Providence, R.I.)	W	72-69
		George Mason (2nd Round, Providence, R.I.)	W	90-71
		Louisiana Tech (3rd Round, Providence, R.I.)	L	63-64
NCAA	St. John's	Montana State (West Region 1st Round, Long Beach, Calif.)	W	83-74
		Auburn (West Region 2nd Round, Long Beach, Calif.)	L	65-81
NCAA	Syracuse	Brown (East Region 1st Round, Syracuse, N.Y.)	W	101-52
		Navy (East Region 2nd Round, Syracuse, N.Y.)	L	85-97
NCAA	Villanova	Virginia Tech (Southeast Region 1st Round, Baton Rouge, La.)	W	71-62
		Georgia Tech (Southeast Region 2nd Round, Baton Rouge, La.)	L	61-66





#### 1984-85

NCAA D	 	uding two games between PIC EAST teams)		
		uding two games between BIG EAST teams)	14/	EE E2
NCAA	Boston College	Texas Tech (Midwest Region 1st Round, Houston)	W	55-53
		Duke (Midwest Region 2nd Round, Houston)	W	74-73
		Memphis State (Midwest Region Semifinal, Dallas, Texas)	L	57-59
NCAA	Georgetown	Lehigh (East Region 1st Round, Hartford, Conn.)	W	68-43
		Temple (East Region 2nd Round, Hartford, Conn.)	W	63-46
		Loyola (East Region Semifinal, Providence, R.I.)	W	65-53
		Georgia Tech (East Region Final, Providence, R.I.)	W	60-54
		St. John's (Final Four, Lexington, Ky.)	W	77-59
		Villanova (Final Four, Lexington, Ky.)	L	64-66
NCAA	Pittsburgh	Louisiana Tech (Midwest Region 1st Round, Tulsa, Okla.)	L	54-78
NCAA	St. John's	Southern (West Region 1st Round, Salt Lake City, Utah)	W	83-59
		Arkansas (West Region 2nd Round, Salt Lake City, Utah)	W	68-65
		Kentucky (West Region Semifinal, Denver, Colo.)	W	86-70
		NC State (West Region Final, Denver, Colo.)	W	69-60
		Georgetown (Final Four, Lexington, Ky.)	L	59-77
NCAA	Syracuse	DePaul (East Region 1st Round, Atlanta, Ga.)	W	70-65
		Georgia Tech (East Region 2nd Round, Atlanta, Ga.)	L	53-70
NCAA	Villanova	Dayton (Southeast Region 1st Round, Dayton, Ohio)	W	51-49
		Michigan (Southeast Region 2nd Round, Dayton, Ohio)	W	59-55
		Maryland (Southeast Region Semifinal, Birmingham, Ala.)	W	46-43
		North Carolina (Southeast Region Final, Birmingham, Ala.)	W	56-44
		Memphis State (Final Four, Lexington, Ky.)	W	52-45
		Georgetown (Final Four, Lexington, Ky.)	W	66-64
1				

1st

Final 16: Boston College, Georgetown, St. John's, Villanova; Final 8: Georgetown, St. John's, Villanova; Final 4: Georgetown, St. John's, Villanova; Championship Game: Georgetown, Villanova; Champion: Villanova

#### 1983-84

NCAA Record	l: 7-3 ; <b>NIT</b>	Record: 3-2
-------------	---------------------	-------------

NIT Boston College	St. Joseph's (1st Round, Philadelphia, Pa.)	W	76-63	
	Notre Dame (2nd Round, Chestnut Hill, Mass.)	L	52-66	
NCAA Georgetown	SMU (West Region 2nd round, Pullman, Wash.)	W	37-36	
	UNLV (West Region Semifinal, Los Angeles, Calif.)	W	62-48	
	Dayton (West Region Final, Los Angeles, Calif.)	W	61-49	
	Kentucky (Final Four, Seattle, Wash.)	W	53-40	
	Houston (Final Four, Seattle, Wash.)	W	84-75	
NIT Pittsburgh	La Salle (1st Round, Philadelphia, Pa.)	W	95-91	
	Florida State (2nd Round, Greensboro, N.C.)	W	66-63	
	Notre Dame (3rd Round, Pittsburgh, Pa.)	L	64-72	
NCAA St. John's	Temple (East Region 1st Round, Charlotte, N.C.)	L	63-65	
NCAA Syracuse	VCU (East Region 2nd round, East Rutherford, N.J.)	W	78-63	
	Virginia (East Region Semifinal, Atlanta, Ga.)	L	55-63	
NCAA Villanova	Marshall (Mideast Region 1st Round, Milwaukee, Wis.)	W	84-72	
	Illinois (Mideast Region 2nd Round, Milwaukee, Wis.)	L	56-64	
Final 16: Georgetown, Syracuse; Final 8: Georgetown; Final 4: Georgetown; Champion: Georgetown				



1206-	03							
NCAA R	NCAA Record: 6-5							
NCAA	Boston College	Princeton (West Region 2nd Round, Corvallis, Ore.)	W	51-42				
		Virginia (West Region Semifinal, Ogden, Utah)	L	92-95				
NCAA	Georgetown	Alcorn State (Mideast Region 1st Round, Louisville, Ky.)	W	68-63				
		Memphis State (Mideast Region 2nd Round, Louisville, Ky.)	L	57-66				
NCAA	St. John's	Rutgers (East Region 2nd Round, Hartford, Conn.)	W	66-55				
		Georgia (East Region Semifinal, Syracuse, N.Y.)	L	67-70				
NCAA	Syracuse	Morehead State (East Region 1st Round, Hartford, Conn.)	W	74-59				
		Ohio State (East Region 2nd Round, Hartford, Conn.)	L	74-79				
NCAA	Villanova	Lamar (Midwest Region 2nd round, Houston, Texas)	W	60-58				
		Iowa (Midwest Region Semifinal, Kansas City, Mo.)	W	55-54				
		Houston (Midwest Region Final, Kansas City, Mo.)	L	71-89				

Final 16: Boston College, St. John's, Villanova; Final 8: Villanova



Reggie Williams, Georgetown

#### 1981-82

NCAA Re	cord: 10-4; NIT	Record: 1-2		
NCAA	Boston College	San Francisco (Midwest Region 1st Round, Dallas, Texas)	W	80-66
		DePaul (Midwest Region 2nd Round, Dallas, Texas)	W	82-75
		Kansas State (Midwest Region Semifinal, St. Louis, Mo.)	W	69-65
		Houston (Midwest Region Final, St. Louis, Mo.)	L	92-99
NIT	Connecticut	Dayton (1st Round, Dayton, Ohio)	L	75-76 OT
NCAA	Georgetown	Wyoming (West Region 2nd round, Logan, Utah)	W	51-43
		Fresno State (West Region Semifinal, Provo, Utah)	W	58-40
		Oregon State (West Region Final, Provo, Utah)	W	69-45
		Louisville (Final Four, New Orleans, La.)	W	50-46
		North Carolina (Final Four, New Orleans, La.)	L	62-63
2nd				
NCAA	St. John's	Penn (East Region 1st Round, Uniondale, N.Y.)	W	66-56
		Alabama (East Region 2nd Round, Uniondale, N.Y.)	L	68-69
NIT	Syracuse	St. Peter's (1st Round, Syracuse, N.Y.)	W	84-75
		Bradley (2nd Round, Syracuse, N.Y.)	L	81-95
NCAA	Villanova	Northeastern (East Region 2nd Round, Uniondale, N.Y.)	W	76-72 30T
		Memphis State (East Region Semifinal, Raleigh, N.C.)	W	70-66 OT
		North Carolina (East Region Final, Raleigh, N.C.)	L	60-70



Final 16: Boston College, Georgetown, Villanova; Final 8: Boston College, Georgetown, Villanova; Final 4: Georgetown; Championship Game: Georgetown

#### 1980-81

NCAA	Record:	3-3 : NI	T Record: 5	5-3
INCAA	Necolu.	J-J , INI	i ivecuiu.	J-J

NCAA	Boston College	Ball State (Mideast Region 1st Round, Tuscaloosa, Ala.)	W	93-90
		Wake Forest (Mideast Regional, 2nd Round, Tuscaloosa, Ala.)	W	67-64
		St. Joseph's (Mideast Region Semifinal, Bloomington, Ind.)	L	41-42
NIT	Connecticut	South Florida (1st Round, Tampa, Fla.)	W	65-55
		Minnesota (2nd Round, Hartford, Conn.)	L	66-84
NCAA	Georgetown	James Madison (East Region 1st Round, Providence, R.I.)	L	55-61
NIT	St. John's	Alabama (1st Round, Jamaica, N.Y.)	L	69-73 OT
NIT	Syracuse	Marquette (1st Round, Syracuse, N.Y.)	W	88-81
		Holy Cross (2nd Round, Syracuse, N.Y.)	W	77-57
		Michigan (3rd Round, Syracuse, N.Y.)	W	91-76
		Purdue (Semifinals, MSG, New York, N.Y.)	W	70-63
		Tulsa (Championship, MSG, New York, N.Y.)	L	84-86 OT 2nd
NCAA	Villanova	Houston (East Region 1st Round, Charlotte, N.C.)	W	90-72
		Virginia (East Region 2nd Round, Charlotte, N.C.)	L	50-54


Final 16: Boston College

#### 1979-80

NCAA I	Record:	3-3	; NIT	Record:	1-2
--------	---------	-----	-------	---------	-----

	NCAA RE	cora: 3-3 ; NII F	Record: 1-2		
NIT Boston College Boston University (1st Round, Chestnut Hill, Mass.)		W	95-74		
			L	55-57	
	NIT	Connecticut	St. Peter's (1st Round, Storrs, Conn.)	L	56-71
	NCAA	Georgetown	Iona (East Region 2nd Round, Providence, R.I.)	W	74-71
			Maryland (East Region Semifinal, Philadelphia, Pa.)	W	74-68
			Iowa (East Region Final, Philadelphia, Pa.)	L	80-81
	NCAA	St. John's	Purdue (Midwest Region 2nd Round, West Lafayette, Ind.)	L	72-87
	NCAA	Syracuse	Villanova (East Region 2nd Round, Providence, R.I.)	W	97-83
			Iowa (East Region Semifinal, Philadelphia, Pa.)	L	77-88

Final 16: Georgetown, Syracuse; Final 8: Georgetown



## Postseason Awards



#### **CONSENSUS ALL-AMERICA**

Teams used for consensus selections: Associated Press, 1948-2012; United Press International, 1949-97; National Association of Basketball Coaches, 1957-2012; U.S. Basketball Writers Association, 1960-2012. Sporting News 1943-46, 1997-2012.

- 2014 Doug McDermott (Creighton), 1st Team
- 2013 Otto Porter (Georgetown), 1st Team
- 2012 Kevin Jones (West Virginia), 2nd Team
- 2011 Kemba Walker (Connecticut), 1st Team\* Ben Hansbrough (Notre Dame), 2nd Team
- 2010 Wes Johnson (Syracuse), 1st Team Scottie Reynolds (Villanova), 1st Team\* Luke Harangody (Notre Dame), 2nd Team
- 2009 DeJuan Blair (Pittsburgh), 1st Team Luke Harangody (Notre Dame), 2nd Team Hasheem Thabeet (Connecticut), 2nd Team
- 2008 Luke Harangody (Notre Dame), 2nd Team
- 2006 Randy Foye (Villanova), 1st Team\* Rudy Gay (Connecticut), 2nd Team Allan Ray (Villanova), 2nd Team
- $2005\;$  Hakim Warrick (Syracuse), 2nd Team
- 2004 Ryan Gomes (Providence), 1st Team Emeka Okafor (Connecticut), 1st Team
- 2003 Carmelo Anthony (Syracuse), 2nd Team Troy Bell (Boston College), 2nd Team
- 2000 Troy Murphy (Notre Dame), 1st Team
- 2001 Troy Murphy (Notre Dame), 1st Team Troy Bell (Boston College), 2nd Team Michael Bradley (Villanova), 2nd Team
- 2000 Troy Murphy (Notre Dame), 1st Team
- 1999 Richard Hamilton (Connecticut), 1st team
- 1998 Pat Garrity (Notre Dame), 2nd Team Richard Hamilton (Connecticut), 2nd Team
- 1996 Ray Allen (Connecticut), 1st team
  Allen Iverson (Georgetown), 1st team
  Kerry Kittles (Villanova), 1st team
  John Wallace (Syracuse), 2nd team
- 1994 Donyell Marshall (Connecticut), 1st team
- 1993 Terry Dehere (Seton Hall), 2nd team
- 1992 Alonzo Mourning (Georgetown), 1st team
- 1991 Billy Owens (Syracuse), 1st team
- 1990 Derrick Coleman (Syracuse), 1st team Alonzo Mourning (Georgetown), 2nd team
- 1989 Sherman Douglas (Syracuse), 2nd team
- 1988 Rony Seikaly (Syracuse), 2nd team Jerome Lane (Pittsburgh), 2nd team
- 1987 Reggie Williams (Georgetown), 1st team Mark Jackson (St. John's), 2nd team
- 1986 Walter Berry (St. John's), 1st team
- 1985 Chris Mullin (St. John's), 1st team
  Patrick Ewing (Georgetown), 1st team
  Dwayne Washington (Syracuse), 2nd team
- 1984 Patrick Ewing (Georgetown), 1st team Chris Mullin (St. John's), 2nd team
- 1983 Patrick Ewing (Georgetown), 1st team
- 1982 Eric Floyd (Georgetown), 1st team

#### NCAA POSTGRADUATE SCHOLARSHIP WINNERS

- 2006 Joe Herber (West Virginia)
- 1986 Joey David (Pittsburgh)
- 1983 John Pinone (Villanova)
- 1981 Frank Gilroy (St. John's), Dan Schayes (Syracuse)
- 1980 James Sweeney (Boston College)

#### **EASTMAN AWARD**

- 1985 Patrick Ewing (Georgetown)
- 1986 Walter Berry (St. John's)

#### **JOHN WOODEN AWARD**

- 2014 Doug McDermott (Creighton)
- 1986 Walter Berry (St. John's)
- 1985 Chris Mullin (St. John's)

#### AP PLAYER OF THE YEAR

- 2014 Doug McDermott (Creighton)
- 1986 Walter Berry (St. John's)
- 1985 Patrick Ewing (Georgetown)

#### **UPI PLAYER OF THE YEAR**

- 1986 Walter Berry (St. John's)
- 1985 Chris Mullin (St. John's)

#### NABC PLAYER OF THE YEAR

- 2014 Doug McDermott (Creighton)
- 2004 Emeka Okafor (Connecticut)
- 1986 Walter Berry (St. John's)
- 1985 Patrick Ewing (Georgetown)

#### **USBWA PLAYER OF THE YEAR**

- 2014 Doug McDermott (Creighton)
- 1986 Walter Berry (St. John's)
- 1985 Chris Mullin (St. John's)

#### USBWA MOST COURAGEOUS ATHLETE

- 1999 Jacky Kaba (Seton Hall)
- 1994 Orlando Antigua (Pittsburgh)
- 1991 Eric Murdock (Providence)

#### BASKETBALL WEEKLY PLAYER OF THE YEAR

- 1985 Patrick Ewing (Georgetown)
- 1986 Walter Berry (St. John's)

## BASKETBALL TIMES PLAYER OF THE YEAR

- 1990 Derrick Coleman (Syracuse)
- 1985 Patrick Ewing (Georgetown)

## SPORTING NEWS PLAYER OF THE YEAR

- 2014 Doug McDermott (Creighton)
- 1986 Walter Berry (St. John's)
- 1985 Patrick Ewing (Georgetown)
- Prior to BIG EAST formation:
- 1950 Paul Arizin (Villanova)

#### **NAISMITH AWARD**

- 2014 Doug McDermott (Creighton)
- 1985 Patrick Ewing (Georgetown)

## FRANCES POMEROY NAISMITH AWARD

- 1980 Jim Sweeney (Boston College) **Prior to BIG EAST formation:**
- 1976 Frank Alagia (St. John's)

#### BIG EAST MEN'S BASKETBALL SCHOLAR-ATHLETE OF THE YEAR

- 2015 Alex Barlow (Butler)
- 2014 Alex Barlow (Butler)
- 2013 Peyton Siva (Louisville)
- 2012 Tim Abromaitis (Notre Dame)
- 2011 Tim Abromaitis (Notre Dame)
- 2010 Tim Abromaitis (Notre Dame)
- 2009 Alex Ruoff (West Virginia)
- 2008 Ted Talkington (West Virginia)
- 2007 Aaron Gray (Georgetown)
- 2006 Joe Herber (West Virginia)
- 2005 Craig Forth (Syracuse)
- 2004 Emeka Okafor (Connecticut)
- 2003 Emeka Okafor (Connecticut)
- 2002 Carlton Carter (Virginia Tech)
- 2001 Ruben Boumtje Boumtje (Georgetown)
- 2000 Lavor Postell (St. John's)
- 1999 Rob Hodgson (Rutgers)
- 1998 Pat Garrity (Notre Dame)
- 1997 Ya Ya Dia (Georgetown)
- 1996 Adrian Griffin (Seton Hall)
- 1995 Marc Molinsky (Boston College)
- 1994 Arturas Karnishovas (Seton Hall)
- 1993 Arturas Karnishovas (Seton Hall)
- 1992 Darren Morningstar (Pittsburgh)
- 1991 Greg Woodard (Villanova)
- 1990 Stephen Thompson (Syracuse)
- 1989 Ramon Ramos (Seton Hall)
- 1988 Mark Plansky (Villanova)
- 1987 Harold Jensen (Villanova)
- 1986 Ron Rowan (St. John's)
- 1985 Mike Moses (St. John's)

#### BIG EAST SCHOLAR-ATHLETE OF THE YEAR

- 1987 Harold Jensen (Villanova)
- 1985 Joey David (Pittsburgh)

#### **OLYMPIANS**

- 2012 Carmelo Anthony (Syracuse), USA gold medal Rimas Kaukenas (Seton Hall), Lithuania Andrew Sullivan (Villanova), Great Britain
- 2008 Carmelo Anthony (Syracuse), USA gold medal
- 2004 Emeka Okafor (Connecticut), Allen Iverson (Georgetown), Carmelo Anthony (Syracuse), USA bronze medal
- 2000 Ray Allen (Connecticut) & Alonzo Mourning (Georgetown), USA gold medal Andrew Gaze (Seton Hall), Australia Rowan Barrett (St. John's), Canada
- 1996 Arturas Karnishovas (Seton Hall), Lithuania bronze medal Andrew Gaze (Seton Hall) Australia
- 1992 Chris Mullin (St. John's) & Patrick Ewing (Georgetown), USA gold medal Arturas Karnishovas (Seton Hall), Lithuania bronze medal
- 1988 Charles Smith (Georgetown), USA bronze medal Charles Smith (Pittsburgh), USA bronze medal Vincente Ithier (Connecticut), Puerto Rico Ramon Ramos (Seton Hall), Puerto Rico Andrew Gaze (Seton Hall), Australia
- 1984 Chris Mullin (St. John's) & Patrick Ewing (Georgetown), USA gold medal Bill Wennington (St. John's), Canada

### **All-America Selections**

Five organizations have been used during BIG EAST history to name All-America selections. They are the Associated Press, United Press International, The Sporting News, United States Basketball Writers Association and the National Association of Basketball Coaches. The Sporting News replaced UPI in 1997. A total of 300 athletes have earned distinction, with the complete list below.

#### **ASSOCIATED PRESS (80)**

- 2014 Doug McDermott, Creighton (First Team)
- 2013 Otto Porter, Georgetown (First Team)
- 2012 Kris Joseph, Syracuse (2nd Team) Kevin Jones, West Virginia (2nd Team) Jae Crowder, Marquette (3rd Team)
- 2011 Kemba Walker, Connecticut (1st Team)
  Ben Hansbrough, Notre Dame (2nd Team)
  Marshon Brooks. Providence (3rd Team)
- 2010 Wes Johnson, Syracuse (1st Team)
  Scottie Reynolds, Villanova (1st Team)
  Da'Sean Butler, West Virginia (2nd Team)
  Greg Monroe, Georgetown (3rd Team)
  Luke Harangody, Notre Dame (3rd Team)
- 2009 DeJuan Blair, Pittsburgh (1st Team)
  Hasheem Thabeet, Connecticut (2nd Team)
  Luke Harangody, Notre Dame (2nd Team)
  Jerel McNeal, Marquette (2nd Team)
  Terrence Williams, Louisville (3rd Team)
  Sam Young, Pittsburgh (3rd Team)
- 2008 Luke Harangody, Notre Dame (2nd Team) Roy Hibbert, Georgetown (2nd Team)
- 2007 Aaron Gray, Pittsburgh (3rd Team) Jeff Green, Georgetown (3rd Team)
- 2006 Randy Foye, Villanova (1st Team) Rudy Gay, Connecticut (2nd Team) Allan Ray, Villanova (3rd Team)
- 2005 Hakim Warrick, Syracuse (1st Team)
- 2004 Emeka Okafor, Connecticut (1st Team) Ryan Gomes, Providence (1st Team) Hakim Warrick, Syracuse (3rd Team)
- 2003 Carmelo Anthony, Syracuse (2nd Team) Troy Bell, Boston College (2nd Team)
- 2002 Brandin Knight, Pittsburgh (3rd Team)
- 2001 Troy Murphy, Notre Dame (1st Team) Troy Bell, Boston College (2nd Team) Michael Bradley, Villanova (2nd Team)
- 2000 Troy Murphy, Notre Dame (1st Team)
- 1999 Richard Hamilton, Connecticut (1st Team) Tim James, Miami (3rd Team) Ron Artest, St. John's (3rd Team)
- 1998 Richard Hamilton, Connecticut (2nd Team) Pat Garrity, Notre Dame (2nd Team)
- 1996 Ray Allen, Connecticut (1st Team)
  Allen Iverson, Georgetown (1st Team)
  Kerry Kittles, Villanova (1st Team)
  John Wallace, Syracuse (2nd Team)
- 1995 Kerry Kittles, Villanova (2nd Team) Ray Allen, Connecticut (3rd Team) Lawrence Moten, Syracuse (3rd Team)
- 1994 Donyell Marshall, Connecticut (1st Team)
- 1993 Terry Dehere, Seton Hall (2nd Team)
- 1992 Alonzo Mourning, Georgetown (1st Team) Malik Sealy, St. John's (3rd Team)
- 1991 Billy Owens, Syracuse (1st Team) Eric Murdock, Providence (2nd Team) Dikembe Mutombo, Georgetown (3rd Team)
- 1980 Reggie Carter, St. John's (2nd Team)

- 1990 Derrick Coleman, Syracuse (1st Team) Alonzo Mourning, Georgetown (2nd Team)
- 1989 Sherman Douglas, Syracuse (1st Team) Charles Smith, Georgetown (2nd Team) Alonzo Mourning, Georgetown (3rd Team)
- 1988 Jerome Lane, Pittsburgh (2nd Team) Sherman Douglas, Syracuse (3rd Team)
- 1987 Reggie Williams, Georgetown (1st Team) Mark Jackson, St. John's (2nd Team) Jerome Lane, Pittsburgh (3rd Team)
- 1986 Walter Berry, St. John's (1st Team)
  Dwayne Washington, Syracuse (3rd Team)
- 1985 Patrick Ewing, Georgetown (1st Team) Chris Mullin, St. John's (1st Team) Dwayne Washington, Syracuse (3rd Team)
- 1984 Patrick Ewing, Georgetown (1st Team) Chris Mullin, St. John's (2nd Team)
- 1983 Patrick Ewing, Georgetown (1st Team) John Pinone, Villanova (3rd Team)
- 1982 Eric Floyd, Georgetown (1st Team)
  Dan Callandrillo, Seton Hall (3rd Team)
- 1981 Eric Floyd, Georgetown (2nd Team)

## UNITED PRESS INTERNATIONAL (38)

- 1996 Ray Allen, Connecticut (1st Team)
  Allen Iverson, Georgetown (1st Team)
  Kerry Kittles, Villanova (2nd Team)
  Doron Sheffer, Connecticut (3rd Team)
  John Wallace, Syracuse (3rd Team)
- 1995 Kerry Kittles, Villanova (2nd Team) Ray Allen, Connecticut (3rd Team)
- 1994 Donyell Marshall, Connecticut (1st Team)
- 1993 Terry Dehere, Seton Hall (2nd Team)
- 1992 Alonzo Mourning, Georgetown (1st Team) Malik Sealy, St. John's (2nd Team)
- 1991 Billy Owens, Syracuse (1st Team)
  Eric Murdock, Providence (2nd Team)
  Dikembe Mutombo, Georgetown (3rd Team)
- 1990 Derrick Coleman, Syracuse (1st Team) Billy Owens, Syracuse (3rd Team)
- 1989 Derrick Coleman, Syracuse (2nd Team)
  Charles Smith, Georgetown (2nd Team)
  Alonzo Mourning, Georgetown (3rd Team)
- 1988 Sherman Douglas, Syracuse (2nd Team) Rony Seikaly, Syracuse (3rd Team)
- 1987 Reggie Williams, Georgetown (1st Team) Mark Jackson, St. John's (2nd Team) Jerome Lane, Pittsburgh (3rd Team)
- 1986 Walter Berry, St. John's (1st Team) Dwayne Washington, Syracuse (2nd Team)
- 1985 Patrick Ewing, Georgetown (1st Team) Chris Mullin, St. John's (1st Team) Dwayne Washington, Syracuse (2nd Team)
- 1984 Patrick Ewing, Georgetown (1st Team) Chris Mullin, St. John's (1st Team)
- 1983 Patrick Ewing, Georgetown (2nd Team) Chris Mullin, St. John's (3rd Team)
- 1982 Eric Floyd, Georgetown (1st Team)
  Dan Callandrillo, Seton Hall (3rd Team)
- 1980 Reggie Carter, St. John's (2nd Team) Roosevelt Bouie, Syracuse (3rd Team)

#### **SPORTING NEWS (36)**

- (replaced the UPI Team in 1997)
- 2015 Darrun Hilliard, Villanova (Second Team)
- 2014 Doug McDermott, Creighton (First Team)
- 2013 Otto Porter, Georgetown (First Team)
- 2012 Jae Crowder, Marquette (2nd Team) Kevin Jones, West Virginia (3rd Team)
- 2011 Kemba Walker, Connecticut (1st Team) Ben Hansbrough, Notre Dame (2nd Team)
- 2010 Scottie Reynolds, Villanova (1st Team)
  Wes Johnson, Syracuse (2nd Team)
  Luke Harangody, Notre Dame (3rd Team)
- 2009 DeJuan Blair, Pittsburgh (1st Team)
  Hasheem Thabeet, Connecticut (2nd Team)
  Jerel McNeal, Marquette (2nd Team)
  Luke Harangody, Notre Dame (3rd Team)
  Sam Young, Pittsburgh (3rd Team)
- 2008 Luke Harangody, Notre Dame (2nd Team)
- 2006 Randy Foye, Villanova (1st Team) Allan Ray, Villanova (2nd Team)
- 2005 Hakim Warrick, Syracuse (2nd Team)
- 2004 Emeka Okafor, Connecticut (1st Team) Ryan Gomes, Providence (1st Team) Hakim Warrick, Syracuse (2nd Team) Andre Barrett, Seton Hall (3rd Team)
- 2003 Carmelo Anthony, Syracuse (1st Team) Troy Bell, Boston College (2nd Team) Mike Sweetney, Georgetown (3rd Team)
- 2002 Caron Butler, Connecticut (2nd Team) Brandin Knight, Pittsburgh (2nd Team)
- 2001 Troy Murphy, Notre Dame (1st Team)
  Troy Bell, Boston College (2nd Team)
  Michael Bradley, Villanova (2nd Team)
- 2000 Troy Murphy, Notre Dame (2nd Team)
- 1999 Richard Hamilton, Connecticut (1st Team)
- 1998 Richard Hamilton, Connecticut (2nd Team)
  Pat Garrity, Notre Dame (2nd Team)

## U.S. BASKETBALL WRITERS' ASSOCIATION (54)

- 2013 Otto Porter, Georgetown (First Team)
- 2012 Kevin Jones, West Virginia (2nd Team)
- 2011 Kemba Walker, Connecticut (1st Team) Ben Hansbrough, Notre Dame (2nd Team)
- 2010 Wes Johnson, Syracuse (1st Team) Scottie Reynolds, Villanova (1st Team) Luke Harangody, Notre Dame (2nd Team)
- 2009 DeJuan Blair, Pittsburgh (1st Team) Luke Harangody, Notre Dame (2nd Team) Hasheem Thabeet, Connecticut (2nd Team)
- 2008 Luke Harangody, Notre Dame (2nd Team) A.J. Price, Connecticut (2nd Team)
- 2007 Jeff Green, Georgetown (2nd Team)
- 2006 Randy Foye, Villanova (1st Team) Rudy Gay, Connecticut (2nd Team)
- 2005 Hakim Warrick, Syracuse (2nd Team)
- 2004 Emeka Okafor, Connecticut (1st Team) Ryan Gomes Providence (1st Team)
- 2003 Carmelo Anthony, Syracuse (2nd Team) Troy Bell, Boston College (2nd Team)
- 2001 Troy Murphy, Notre Dame (1st Team) Troy Bell, Boston College (2nd Team) Michael Bradley, Villanova (2nd Team)
- 2000 Troy Murphy, Notre Dame (1st Team)
- 1999 Richard Hamilton, Connecticut (1st Team)

### **All-America Selections**



- 1998 Richard Hamilton, Connecticut (2nd Team) Pat Garrity, Notre Dame (3rd Team)
- 1996 Ray Allen, Connecticut (1st Team)
  Allen Iverson, Georgetown (1st Team)
  Kerry Kittles, Villanova (2nd Team)
  John Wallace, Syracuse (2nd Team)
- 1995 Kerry Kittles, Villanova (2nd Team) 1994 Donyell Marshall, Connecticut (1st Team)
- 1992 Alonzo Mourning, Georgetown (1st Team) Malik Sealy, St. John's (2nd Team)
- 1991 Billy Owens, Syracuse (1st Team) Eric Murdock, Providence (2nd Team)
- 1990 Derrick Coleman, Syracuse (1st Team)
- 1988 Rony Seikaly, Syracuse (2nd Team) Jerome Lane, Pittsburgh (2nd Team)
- 1987 Reggie Williams, Georgetown (1st Team) Mark Jackson, St. John's (2nd Team)
- 1986 Walter Berry, St. John's (1st Team)
- 1985 Patrick Ewing, Georgetown (1st Team) Chris Mullin, St. John's (1st Team) Dwayne Washington, Syracuse (2nd Team)
- 1984 Patrick Ewing, Georgetown (1st Team) Chris Mullin, St. John's (2nd Team)
- 1983 Patrick Ewing, Georgetown
- 1982 Eric Floyd, Georgetown
- 1980 Reggie Carter, St. John's

## NATIONAL ASSOCIATION OF BASKETBALL COACHES (79)

- 2014 Doug McDermott, Creighton (First Team)
- 2013 Otto Porter, Georgetown (First Team)
- 2012 Kevin Jones, West Virginia (2nd Team) Jae Crowder, Marquette (3rd Team)
- 2011 Kemba Walker, Connecticut (1st Team) Ben Hansbrough, Notre Dame (2nd Team)
- 2010 Wes Johnson, Syracuse (1st Team)
  Scottie Reynolds, Villanova (1st Team)
  Da'Sean Butler, West Virginia (3rd Team)
  Luke Harangody, Notre Dame (3rd Team)
  Greg Monroe, Georgetown (3rd Team)


- 2009 Hasheem Thabeet, Connecticut (1st Team)
  DeJuan Blair, Pittsburgh (2nd Team)
  Luke Harangody, Notre Dame (3rd Team)
  Jerel McNeal, Marquette (3rd Team)
  Terrenc Wililams, Louisville (3rd Team)
- 2008 Luke Harangody, Notre Dame (1st Team) Roy Hibbert, Georgetown (2nd Team)
- 2007 Aaron Gray, Pittsburgh (3rd Team) Jeff Green, Georgetown (3rd Team)
- 2006 Rudy Gay, Connecticut (1st Team) Randy Foye, Villanova (1st Team) Allan Ray, Villanova (2nd Team) Kevin Pittsnogle, West Virginia (3rd Team)
- 2005 Hakim Warrick, Syracuse (1st Team) Craig Smith, Boston College (2nd Team)
- 2004 Emeka Okafor, Connecticut (1st Team) Ryan Gomes, Providence (2nd Team) Hakim Warrick, Syracuse (3rd Team)
- 2003 Carmelo Anthony, Syracuse (2nd Team) Mike Sweetney, Georgetown (2nd Team) Emeka Okafor, Connecticut (3rd Team)
- 2001 Troy Murphy, Notre Dame (1st Team)
  Troy Bell, Boston College (2nd Team)
  Michael Bradley, Villanova (2nd Team)
- 2000 Troy Murphy, Notre Dame (2nd Team) Eton Thomas, Syracuse (3rd Team)
- 1999 Richard Hamilton, Connecticut (1st Team) Tim James, Miami (3rd Team) Ron Artest, St. John's (3rd Team)
- 1998 Richard Hamilton, Connecticut (2nd Team) Pat Garrity, Notre Dame (2nd Team)
- 1996 Ray Allen, Connecticut (1st Team)
  Allen Iverson, Georgetown (1st Team)
  Kerry Kittles, Villanova (1st Team)
  John Wallace, Syracuse (2nd Team)
- 1995 Kerry Kittles, Villanova (2nd Team) Ray Allen, Connecticut (3rd Team) Lawrence Moten, Syracuse (3rd Team)
- 1994 Donyell Marshall, Connecticut (1st Team) Bill Curley, Boston College (3rd Team)




- 1993 Terry Dehere, Seton Hall (3rd Team)
- 1992 Alonzo Mourning, Georgetown (2nd Team)
- 1991 Billy Owens, Syracuse (1st Team)
  Alonzo Mourning, Georgetown (3rd Team)
  Eric Murdock, Providence (3rd Team)
- 1990 Derrick Coleman, Syracuse (1st Team) Alonzo Mourning, Georgetown (1st Team) Billy Owens, Syracuse (3rd Team)
- 1989 Derrick Coleman, Syracuse (3rd Team) Sherman Douglas, Syracuse (3rd Team)
- 1988 Rony Seikaly, Syracuse (2nd Team) Charles Smith, Pittsburgh (2nd Team)
- 1987 Reggie Williams, Georgetown (1st Team) Mark Jackson, St. John's (2nd Team) Jerome Lane, Pittsburgh (3rd Team)
- 1986 Walter Berry, St. John's (1st Team)
  Dwayne Washington, Syracuse (3rd Team)
- 1985 Patrick Ewing, Georgetown (1st Team) Chris Mullin, St. John's (1st Team) Dwayne Washington, Syracuse (3rd Team)
- 1984 Patrick Ewing, Georgetown (1st Team) Chris Mullin, St. John's (1st Team)
- 1983 Patrick Ewing, Georgetown (1st Team)
- 1982 Eric Floyd, Georgetown (1st Team)
  John Bagley, Boston College (3rd Team)
  Dan Callandrillo, Seton Hall (3rd Team)
- 1980 Roosevelt Bouie, Syracuse (3rd Team)

#### COSIDA ACADEMIC ALL-AMERICA TEAM (25)

- 2015 Alex Barlow, Butler (Second Team)
- 2011 Tim Abromaitis, Notre Dame (1st Team)
- 2010 Tim Abromaitis, Notre Dame (1st Team)
- 2009 Alex Ruoff, West Virginia (1st Team)
- 2008 Alex Ruoff, West Virginia (3rd Team)
- 2006 Chris Quinn, Notre Dame (1st Team)
  Johannes Herber, West Virginia (1st Team)
- 2005 Johannes Herber, West Virginia (1st Team) Craig Forth, Syracuse (2nd Team)
- 2004 Emeka Okafor, Connecticut (1st Team)
  Craig Forth, Syracuse (3rd Team)
  Joe Herber, West Virginia (3rd Team)
- 2003 Emeka Okafor, Connecticut (1st Team) James Jones, Miami (2nd Team)
- 1998 Pat Garrity, Notre Dame (1st Team)
  Damian Owens, West Virginia (2nd Team)
- 1997 Pat Garrity, Notre Dame (1st Team)
- 1994 Arturas Karnishovas, Seton Hall (2nd Team)
- 1987 Harold Jensen, Villanova (1st Team)
- 1986 Harold Jensen, Villanova (1st Team) Joey David, Pittsburgh (2nd Team
- 1983 John Pinone, Villanova (1st Team)
- 1982 John Pinone, Villanova
- 1981 Dan Schayes, Syracuse
- 1980 James Sweeney, Boston College



John Pinone, Villanova



## **Postseason Honors**

#### **NCAA FINAL FOUR MVPS**

2013	Luke F	lancoc	k (I	Louisvi	lle)	
------	--------	--------	------	---------	------	--

2011 Kemba Walker (Connecticut)

2004 Emeka Okafor (Connecticut)

2003 Carmelo Anthony (Syracuse)

1999 Richard Hamilton (Connecticut)

1985 Ed Pinckney (Villanova)

1984 Patrick Ewing (Georgetown)

#### **NCAA FINAL FOUR ALL-TOURNAMENT CHOICES**

2013 Luke Hancock, Peyton Siva, Chance Benhanan (Louisville)

2011 Kemba Walker and Jeremy Lamb (Connecticut)

2004 Emeka Okafor, Ben Gordon and Rashad Anderson (Connecticut)

2003 Carmelo Anthony and Gerry McNamara (Syracuse)

1999 Richard Hamilton Ricky Moore and Khalid El-Amin (Connecticut)

1996 John Wallace and Todd Burgan (Syracuse)

1989 Gerald Greene and John Morton (Seton Hall)

1987 Sherman Douglas and Derrick Coleman (Syracuse)

1985 Ed Pinckney, Dwayne McClain, Harold Jensen and Gary McLain (Villanova); Patrick Ewing (Georgetown)

1984 Patrick Ewing and Michael Graham (Georgetown)

1982 Patrick Ewing and Eric Floyd (Georgetown)


#### **NIT MOST VALUABLE PLAYERS**

2007 Frank Young, West Virginia

2003 Marcus Hatten, St. John's

1989 Jayson Williams, St. John's

1988 Phil Gamble, Connecticut



Ed Pinckney, Villanova

#### NCAA REGIONAL ALL-TOURNAMENT CHOICES

NCA	A REGIO	NAL ALL-TOU	IRNAMENT CHOICES
2015	None		
2014	None		
2013	Midwest	Indianapolis, Ind.	Russ Smith (MOP), Peyton Siva, Gorgui Dieng (Louisville)
2012	East	Boston, MA	Scoop Jardine (Syracuse)
	West	Phoenix, AZ	Chane Behanan (MVP), Gorgui Dieng and Peyton Siva (Louisville)
2011	West	Anaheim, CA	Kemba Walker (MVP) and Jeremy Lamb, Connecticut
2010	East	Syracuse, NY	Joe Mazzulla (MVP), Da'Sean Butler (West Virginia)
2009	East	Boston, MA	Scottie Reynolds (MVP), Dwayne Anderson and Dante Cunningham
2003	Lust	Boston, init	(Villanova); DeJuan Blair and Sam Young (Pittsburgh)
	Midwest	Indianapolis, IN	Earl Clark, Louisville
	South	Memphis, TN	Jonny Flynn, Syracuse
	West	Glendale, AZ	A.J. Price (MVP) and Kemba Walker (Connecticut)
2008	East	Charlotte, NC	Earl Clark (Louisville), Jerry Smith (Louisville)
2007	East	East Rutherford, NJ	Ray Hibbert (Georgetown), Jeff Green (Georgetown),
2007	Last	Last Nutilicitoru, No	DaJuan Summers (Georgetown)
2006		Washington D.C.	Rudy Gay (Connecticut) and Marcus Williams (Connecticut)
2000		Minneapolis	Randy Foye (Villanova)
2005		Syracuse	Randy Foye (Villanova)
2003		Albuquerque	Kevin Pittsnogle and Patrick Beilein (West Virginia)
2004		Phoenix	Ben Gordon, Rashad Anderson and Emeka Okafor (Connecticut)
2004	East		
2003		Albany Son Antonio	Carmelo Anthony and Hakim Warrick (Syracuse)
2002	South	San Antonio	Emeka Okafor (Connecticut) Caron Butler and Tony Robertson (Connecticut)
2002	East	Syracuse Phoenix	
1999	West		Richard Hamilton, Ricky Moore and Kevin Freeman (Connecticut)
1000	South	Knoxville	Erick Barkley and Lavor Postell (St. John's)
1998	East	Greensboro	Richard Hamilton and Khalid El-Amin (Connecticut)
1997 1996	Southeast East	Birmingham Atlanta	God Shammgod and Jamel Thomas (Providence) Allen Iverson (Georgetown)
1990	West	Denver	John Wallace and Otis Hill (Syracuse)
1995	West	Oakland	
1993			Ray Allen and Donny Marshall (Connecticut)
1994	Southeast	Birmingham Miami	Allen Iverson (Georgetown)  Pill Curloy and Haward Fislay (Poston Callage)
1994	East West		Bill Curley and Howard Eisley (Boston College)
1993	None	Los Angeles	Lawrence Moten and Adrian Autry (Syracuse)
1993		Dhiladalahia	Gordon Winchester (Seton Hall)
1992	East Midwoot	Philadelphia Pontiac	Malik Sealy and Jason Buchanan (St. John's)
1991	Midwest	Seattle	
1000	West		Terry Dehere (Seton Hall)
1990	East	E. Rutherford	Chris Smith and Tate George (Connecticut)
1989	West Midwost	Denver Minneapolis	Andrew Gaze (MVP), Daryll Walker and Gerald Greene (Seton Hall)
	Midwest	Minneapolis  E. Butherford	Sherman Douglas and Billy Owens (Syracuse)
1000	East	E. Rutherford	Charles Smith and Alonzo Mourning (Georgetown)
1988	Southeast	Birmingham	Doug West and Kenny Wilson (Villanova) Billy Donovan (MVP), Darryl Wright and Steve Wright (Providence);
1987	Southeast	Louisville	
	F1	Г. D	Reggie Williams (Georgetown)
1000	East	E. Rutherford	Rony Seikaly (MVP), Sherman Douglas and Derrick Coleman (Syracuse)
1986	None	Dunidanaa	Dataiak Eurina (MVD) and David Winasta (Consectaven)
1985	East	Providence	Patrick Ewing (MVP) and David Wingate (Georgetown)
	West	Denver	Chris Mullin (MVP) and Walter Berry (St. John's)
	Midwest	Dallas	Michael Adams (Boston College)
1004	Southeast	Birmingham	Ed Pinckney (MVP) and Harold Pressley (Villanova)
1984	West	Los Angeles	Patrick Ewing (MVP) and Michael Graham (Georgetown)
1983	Midwest	Kansas City	John Pinone (Villanova)
1000	West	Ogden	Jay Murphy and Michael Adams (Boston College)
1982	East	Raleigh	John Pinone and Ed Pinckney (Villanova)
	Midwest	St. Louis	John Bagley (Boston College)
1001	West	Provo	Eric Floyd (MVP) and Patrick Ewing (Georgetown)
1981	Mideast	Bloomington	John Bagley (Boston College)
1980	East	Philadelphia	Eric Floyd, Craig Shelton and John Duren (Georgetown)


## BIG EAST in the NBA





#### **BIG EAST PLAYERS IN THE NBA**

School Marquette (2007-11) DePaul (2005-07) Xavier (2012-14) Providence (2010-14) Xavier (2009-10) Marquette (2010-12) Villanova (2006-09) Villanova (2002-06) Georgetown (2004-07) St. John's (2011-12) Butler (2008-10) Georgetown (2004-08) Villanova (2011-15) Creighton (1999-2003) Villanova (2004-06) Butler (2008-11) Marquette (2005-09) Creighton (2010-14) Georgetown (2008-10) Marquette (2002-06) St. John's (2011-15) Georgetown (2011-13) Georgetown (2009-12) Marquette (2001-03) Xavier (1999-03)

**Current Team** Chicago Bulls **Denver Nuggets** Oklahoma City Thunder Utah Jazz Los Angeles Clippers **Boston Celtics** New Orleans Pelicans Denver Nuggets Memphis Grizzlies Portland Trailblazers Utah Jazz Los Angeles Lakers Detroit Pistons Atlanta Hawks Toronto Raptors Atlanta Hawks Dallas Mavericks Chicago Bulls Milwaukee Bucks Oklahoma City Thunder Cleveland Cavaliers Washington Wizards Phildelphia 76ers Miami Heat San Antonio Spurs







Kyle Lowry, Toronto Raptors

#### **BIG EAST NBA CHAMPIONS**

The following BIG EAST alumni have captured championship rings in the National Basketball Association.

Player (School)	Team	Season
James Jones (Miami '03)	Miami Heat	2013
		2012
Caron Butler (Connecticut '02)	Dallas Mavericks	2011
Dominique Jones (USF '09)	Dallas Mavericks	2011
Ron Artest (St. John's '99)	Los Angeles Lakers	2010
Ray Allen (Connecticut '96)	Boston Celtics	2008
James White (Cincinnati '06)	San Antonio Spurs	2007
Alonzo Mourning (Georgetown '92)	Miami Heat	2006
Richard Hamilton (Connecticut '99)	Detroit Pistons	2004
John Celestand (Villanova '99)	Los Angeles Lakers	2000
Travis Knight (Connecticut '96)	Los Angeles Lakers	2000
Jaren Jackson (Georgetown '89)	San Antonio Spurs	1999
Andrew Gaze (Seton Hall)	San Antonio Spurs	1999
Scott Burrell (Connecticut '93)	Chicago Bulls	1998
Dickey Simpkins (Providence '94)	Chicago Bulls	1998
		1997
		1996
Bill Wennington (St. John's '85)	Chicago Bulls	1998
		1997
		1996
Otis Thorpe (Providence '84)	Houston Rockets	1994

### **NBA** Draft Selections

Boston College (12), Cincinnati (2), Connecticut (32), Creighton (1), DePaul (2), Georgetown (30), Louisville (4), Marquette (5), Miami (4), Notre Dame (4), Pittsburgh (13), Providence (19), Rutgers (2), St. John's (27), Seton Hall (10), USF (2), Syracuse (35), Villanova (24), West Virginia (4), Xavier (1). Total: 232.

#### 2015

#### Round Player (School)

2nd Darrun Hilliard (Villanova) 2nd Sir'Dominic Pointer (St. John's)

#### Drafted By:

Drafted By:

Miami Heat

Denver Nuggets (traded to Chicago Bulls)

**Detroit Pistons Cleveland Cavaliers** 

#### 2014

#### Round Player (School)

Doug McDermott (Crieghton)

Semaj Christon (Xavier)

#### 2013

#### Round Player (School)

Otto Porter (Georgetown) Michael Carter-Williams (Syracuse) Steven Adams (Pittsburgh) 1st

1st Gorgui Dieng (Louisville) 2nd Ricky Ledo (Providence) Peyton Siva (Louisville) 2nd

#### Drafted By:

Washington Wizards Philadelphia 76ers Oklahoma City Thunder Utah Jazz Dallas Mavericks

(traded to Oklahoma City Thunder)

#### 2012

#### Round Player (School)

Dion Waiters (Syracuse) Andre Drummond (Connecticut) 1st 1st Jeremy Lamb (Connecticut) Moe Harkless (St. John's) 1st 1st Fab Melo (Syracuse) Jae Crowder (Marquette) 2nd

2nd Kris Joseph (Syracuse)

Darius Johnson-Odom (Marquette) 2nd

#### Drafted By:

Cleveland Cavaliers **Detroit Pistons** Houston Rockets Philadelphia 76ers Boston Celtics **Cleveland Cavaliers** (traded to Dallas Mavericks) **Boston Celtics** Dallas Mavericks

#### 2011

#### Round Player (School)

Kemba Walker (Connecticut) Marshon Brooks (Providence) 1st

Jimmy Butler (Marquette) 1st

#### 2010

#### Round Player (School)

1st Wes Johnson (Syracuse) Greg Monroe (Georgetown) 1st Dominique Jones (USF) 1st

1st Lazar Hayward (Marquette)

Andy Rautins (Syracuse) 2nd

2nd Lance Stephenson (Cincinnati) Da'Sean Butler (West Virginia) 2nd

Devin Ebanks (West Virginia) Luke Harangody (Notre Dame) 2nd

Hamady Ndiaye (Rutgers) 2nd

2nd Stanley Robinson (Connecticut)

#### 2009

#### Round Player (School)

Hasheem Thabeet (Connecticut) Jonny Flynn (Syracuse) 1st

Terrence Williams (Louisville) 1st Earl Clark (Louisville) 1st

2nd Dante Cunningham (Villanova)

2nd DaJuan Summers (Georgetown) Sam Young (Pittsburgh) 2nd DeJuan Blair (Pittsburgh) 2nd

2nd A.J. Price (Connecticut)

**Detroit Pistons** 

#### Drafted By:

Charlotte Bobcats **Boston Celtics** (traded to New Jersey Nets)

Chicago Bulls

#### Drafted By:

Minnesota Timberwolves **Detroit Pistons** Memphis Grizzlies (traded to Dallas Mavericks) Washington Wizards (traded to Minnesota Timberwolves) New York Knicks Indiana Pacers Miami Heat Los Angeles Lakers **Boston Cetics** Minnesota Timberwolves

(traded to Washington Wizards)

Orlando Magic

#### Drafted By:

Memphis Grizzlies Minnesota Timberwolves New Jersey Nets Phoenix Suns Portland Trailblazers **Detroit Pistons** Memphis Grizzlies

San Antonio Spurs

Indiana Pacers

#### 2008

#### Round Player (School)

Joe Alexander (West Virginia) Roy Hibbert (Georgetown) 1st

Donte Greene (Syracuse) 1st Patrick Ewing Jr. (Georgetown) 2nd

#### 2007

#### Round Player (School)

Jeff Green (Georgetown) 1st

Wilson Chandler (DePaul) 1st 2nd Aaron Gray (Pittsburgh) 2nd Demetris Nichols (Syracuse)

2nd Herbert Hill (Providence)

Sammy Mejia (DePaul) 2nd

#### 2006

#### Round Player (School)

Randy Foye (Villanova)

1st Rudy Gay (Connecticut)

Hilton Armstrong (Connecticut) 1st

Quincy Douby (Rutgers) 1st

1st Marcus Williams (Connecticut)

Josh Boone (Connecticut) 1st

Kyle Lowry (Villanova) 1st

James White (Cincinnati) 2nd

2nd Steve Novak (Marquette) 2nd Solomon Jones (USF)

Denham Brown (Connecticut) 2nd

#### 2005

#### Round Player (School)

Charlie Villanueva (Connecticut) Hakim Warrick (Syracuse) 1st

Chris Taft (Pittsburgh)

Ryan Gomes (Providence) 2nd

#### 2004

#### Round Player (School)

Emeka Okafor (Connecticut) Ben Gordon (Connecticut) Marcus Douthit (Providence) 2nd

#### 2003

#### Round Player (School)

Carmelo Anthony (Syracuse) Mike Sweetney (Georgetown) 1st

Troy Bell (Boston College)

James Jones (Miami) 2nd

#### 2002

#### Round Player (School)

Caron Butler (Connecticut) 1st Ryan Humphrey (Notre Dame) 1st

John Salmons (Miami) 1st

#### Drafted By:

Milwaukee Bucks Toronto Raptors (traded to Indiana Pacers) Memphis Grizzlies Sacramento Kings (traded to Houston Rockets)

#### Drafted By:

**Boston Celtics** (traded to Seattle Supersonics) New York Knicks Chicago Bulls Portland Trail Blazers (traded to New York Knicks) Utah Jazz (traded to Philadelphia 76ers)

**Detroit Pistons** 

#### Drafted By:

Boston Celtics (traded to Minnesota Timberwolves via Portland) Houston Rockets (traded to Memphis Grizzlies) New Orleans/Oklahoma City Hornets Sacramento Kings New Jersey Nets New Jersey Nets Memphis Grizzlies Portland Trail Blazers (traded to Indiana Pacers) Houston Rockets Atlanta Hawks Seattle Supersonics

#### Drafted By:

Toronto Raptors Memphis Grizzlies Golden State Warriors **Boston Celtics** 

#### Drafted by:

Charlotte Bobcats Chicago Bulls Los Angeles Lakers

#### Drafted by:

**Denver Nuggets** New York Knicks **Boston Celtics** (traded to Memphis Grizzlies) Indiana Pacers

#### Drafted by:

Miami Heat Utah Jazz (traded to Orlando Magic) San Antonio Spurs (traded to Philadelphia 76ers)

### **NBA** Draft Selections



#### 2001

#### Round Player (School)

Eddie Griffin (Seton Hall)

Troy Murphy (Notre Dame)

Michael Bradley (Villanova) 1st Samuel Dalembert (Seton Hall)

1st Omar Cook (St. John's)

Damon Brown (Syracuse) 2nd

Ruben Boumtje-Boumtje

(Georgetown)

#### 2000

#### Round Player (School)

Etan Thomas (Syracuse) Erick Barkley (St. John's)

Jake Voskuhl (Connecticut) 2nd

2nd Khalid El-Amin (Connecticut)

Lavor Postell (St. John's) 2nd

2nd Jason Hart (Syracuse)

#### 1999

#### Round Player (School)

Richard Hamilton (Connecticut)

Ron Artest (St. John's) 1st

1st Tim James (Miami)

Vonteego Cummings (Pittsburgh) 1st

John Celestand (Villanova) 2nd

#### 1998

#### Round Player (School)

Pat Garrity (Notre Dame)

Felipe Lopez (St. John's) 1st

Jahidi White (Georgetown) 2nd

#### 1997

#### Round Player (School)

1st Tim Thomas (Villanova)

Austin Croshere (Providence) 1st

2nd Jason Lawson (Villanova)

Gordon Malone (West Virginia)

God Shammgod (Providence) 2nd

Alvin Williams (Villanova) 2nd

2nd Mark Blount (Pittsburgh)

#### 1996

#### Round Player (School)

Allen Iverson (Georgetown) 1st

Ray Allen (Connecticut)

Kerry Kittles (Villanova) 1st

1st John Wallace (Syracuse) Jerome Williams (Georgetown) 1st

1st Travis Knight (Connecticut)

2nd

Othella Harrington (Georgetown)

2nd Doron Sheffer (Connecticut)

#### 1995

#### Round Player (School)

Eric Williams (Providence) 1st

2nd Lawrence Moten (Syracuse)

Donny Marshall (Connecticut) Constantin Popa (Miami) 2nd

Troy Brown (Providence) 2nd

2nd Don Reid (Georgetown)

#### Drafted by:

New Jersey Nets Golden State Warriors

Toronto Raptors

Philadelphia 76ers

Orlando Magic

Philadelphia 76ers Portland Trail Blazers

#### Drafted by:

Dallas Mavericks Portland Trail Blazers

Chicago Bulls

Chicago Bulls

New York Knicks

Milwaukee Bucks

#### Drafted by:

Washington Wizards

Chicago Bulls

Miami Heat

Indiana Pacers

(traded to Golden State)

Los Angeles Lakers

#### Drafted by:

Milwaukee Bucks

(traded to Phoenix)

San Antonio Spurs

(traded to Vancouver) Washington Wizards

#### Drafted by:

New Jersey Nets

Indiana Pacers

**Denver Nuggets** 

Minnesota Timberwolves

Washington Wizards

Portland Trail Blazers

Seattle Supersonics

#### Drafted by:

Philadelphia 76ers

Minnesota Timberwolves

New Jersey Nets

New York Knicks

**Detroit Pistons** 

Chicago Bulls

Houston Rockets

Los Angeles Clippers

#### Drafted by:

**Boston Celtics** 

Vancouver Grizzlies

**Cleveland Cavaliers** 

Los Angeles Clippers Atlanta Hawks

**Detroit Pistons** 

#### 1994

#### Round Player (School)

Donyell Marshall (Connecticut)

Eric Mobley (Pittsburgh)

Dickey Simpkins (Providence) 1st

Bill Curley (Boston College) 1st

2nd Howard Eisley (Boston College)

Michael Smith (Providence) 2nd

2nd Shawnelle Scott (St. John's)

1993

#### Round Player (School)

Terry Dehere (Seton Hall) 1st

Luther Wright (Seton Hall)

Scott Burrell (Connecticut) 1st

Conrad McRae (Syracuse)

#### 1992

#### Round Player (School)

Alonzo Mourning (Georgetown)

Malik Sealy (St. John's) 1st

Dave Johnson (Syracuse)

2nd Chris Smith (Connecticut)

Robert Werdann (St. John's) 2nd

Darren Morningstar (Pittsburgh) 2nd

#### 1991

#### Round Player (School)

1st Billy Owens (Syracuse)

Dikembe Mutombo (Georgetown) 1st

Anthony Avent (Seton Hall) 1st

Eric Murdock (Providence) 1st

LeRon Ellis (Syracuse) 1st

#### 1990

### Round Player (School)

Derrick Coleman (Syracuse)

1st Tate George (Connecticut)

Jayson Williams (St. John's) 1st

2nd Abdul Shamsid-Deen (Providence)

1989 Round Player (School)

Dana Barros (Boston College) 1st

1st John Morton (Seton Hall) Sherman Douglas (Syracuse) 2nd

2nd Cliff Robinson (Connecticut)

Doug West (Villanova) 2nd

### 1988

Round Player (School) 1st Charles Smith (Pittsburgh)

Rony Seikaly (Syracuse) 1st

1st Mark Bryant (Seton Hall)

1st Jerome Lane (Pittsburgh) Shelton Jones (St. John's)

### 2nd

### 1987

Round Player (School)

Reggie Williams (Georgetown) Mark Jackson (St. John's) 1st

Willie Glass (St. John's) 3rd

Billy Donovan (Providence) 3rd 6th Howard Triche (Syracuse)

Harold Jensen (Villanova)

#### Drafted by:

Minnesota Timberwolves

Milwaukee Bucks

Chicago Bulls

San Antonio Spurs

Minnesota Timberwolves

Sacramento Kings Portland Trail Blazers

Drafted by: Los Angeles Clippers

Utah Jazz

Charlotte Hornets Washington Bullets

Drafted by: Charlotte Hornets

Indiana Pacers

Portland Trail Blazers

Minnesota Timberwolves

Denver Nuggets

**Boston Celtics** 

Drafted by: Sacramento Kings

Denver Nuggets

Atlanta Hawks

Utah Jazz Los Angeles Clippers

Drafted by:

New Jersey Nets

New Jersey Nets Phoenix Suns Dallas Mavericks

Drafted by:

Seattle Supersonics

Cleveland Cavaliers

Miami Heat Portland Trail Blazers Minnesota Timberwolves

Drafted by: Philadelphia 76ers

Miami Heat

Portland Trail Blazers Denver Nuggets San Antonio Spurs

Drafted by: Los Angeles Clippers

New York Knicks

Los Angeles Lakers Utah Jazz New York Knicks

Cleveland Cavaliers

### **NBA** Draft Selections

#### 1986

#### Round Player (School)

- Dwayne Washington (Syracuse) Walter Berry (St. John's) 1st 1st Harold Pressley (Villanova) Rafael Addison (Syracuse) 2nd 2nd David Wingate (Georgetown) Michael Jackson (Georgetown) 2nd 3rd Wendell Alexis (Syracuse)
- 3rd Ron Rowan (St. John's) 5th Dominic Pressley (Boston College) Earl Kelley (Connecticut) 5th
- 6th Chuck Everson (Villanova) Andre McCloud (Seton Hall) 6th Ralph Dalton (Georgetown) 7th

#### 1985

#### Round Player (School)

IST	Patrick Ewing (Georgetown)
1st	Chris Mullin (St. John's)
1st	Ed Pinckney (Villanova)
1st	Bill Wennington (St. John's)
2nd	Bill Martin (Georgetown)
2nd	Dwayne McClain (Villanova)
3rd	Michael Adams (Boston College)
5th	Ray Knight (Providence)

Stu Primus (Boston College)

Gary McLain (Villanova)

Otis Thorpe (Providence)

#### 7th 1984

6th

#### Round Player (School)

ZIIU	Jay Murphy (Boston College)
3rd	Jeff Allen (St. John's)
5th	Gene Smith (Georgetown)
6th	Clyde Vaughan (Pittsburgh)
7th	Sean Kerins (Syracuse)
8th	Frank Dobbs (Villanova)
9th	Fred Brown (Georgetown)
10th	Martin Clark (Boston College)

#### 1983

#### Round Player (School)

1st Leo Rautins (Syracuse)

2nd	Stewart Granger (Villanova)
2nd	John Garris (Boston College)
2nd	David Russell (St. John's)
2nd	Kevin Williams (St. John's)
3rd	Erich Santifer (Syracuse)
3rd	John Pinone (Villanova)
3rd	Bruce Kuczenski (Connecticut)
3rd	Billy Goodwin (St. John's)
4th	Ron Crevier (Boston College)
7th	Ron Jackson (Providence)
7th	Tony Bruin (Syracuse)
7th	Mike Mulquin (Villanova)
8th	Trent Johnson (Pittsburgh)

Bob Kelly (St. John's)

#### 1982

8th

9th

#### Round Player (School)

1st	John Bagley (Boston College)
1st	Eric Floyd (Georgetown)
3rd	Corny Thompson (Connecticut)
4th	Chuck Aleksinas (Connecticut)
4th	Eric Smith (Georgetown)
5th	Mike McKay (Connecticut)
5th	Aaron Howard (Villanova)
5th	Howard McNeil (Seton Hall)
8th	Dan Callandrillo (Seton Hall)

Ed Spriggs (Georgetown)

#### Drafted by:

New Jersey Nets Portland Trail Blazers Sacramento Kings Phoenix Suns Philadelphia 76ers New York Knicks Golden State Warriors Philadelphia 76ers Seattle Supersonics San Antonio Spurs Utah Jazz Philadelphia 76ers **Cleveland Cavaliers** 

#### Drafted by:

New York Knicks Golden State Warriors Phoenix Suns Dallas Mavericks Indiana Pacers Indiana Pacers Sacramento Kings Milwaukee Bucks Indiana Pacers New Jersey Nets

#### Drafted by:

Kansas City Kings Golden State Warriors Kansas City Kings Indiana Pacers Indiana Pacers New Jersey Nets Philadelphia 76ers Atlanta Hawks Philadelphia 76ers

Drafted by: Philadelphia 76ers **Cleveland Cavaliers Cleveland Cavaliers** Denver Nuggets San Antonio Spurs **Detroit Pistons** Atlanta Hawks New Jersey Nets Milwaukee Bucks Chicago Bulls **Boston Celtics** Philadelphia 76ers Phoenix Suns **Boston Celtics** Milwaukee Bucks

#### Drafted by:

**Cleveland Cavaliers** New Jersey Nets Dallas Mavericks Chicago Bulls Portland Trail Blazers Utah Jazz New York Knicks Los Angeles Lakers Houston Rockets **Boston Celtics** 

#### 1981

#### Round Player (School)

1st	Dan Schayes (Syracuse)
3rd	Wayne McKoy (St. John's)
4th	Eddie Moss (Syracuse)
4th	Alex Bradley (Villanova)
7th	Tom Sienkiewicz (Villanova)
8th	Curtis Redding (St. John's)
8th	Frank Gilroy (St. John's)
9th	Rudy Williams (Providence)
10th	Mike Frazier (Georgetown)

#### 1980

#### Round Player (School)


1st	John Duren (Georgetown)
2nd	Craig Shelton (Georgetown)
2nd	Louis Orr (Syracuse)
2nd	Roosevelt Bouie (Syracuse)
6th	Bernard Rencher (St. John's)
8th	Al Dutch (Georgetown)
1∩th	John Nolan (Providence)

#### Drafted by:

Utah Jazz New York Knicks Dallas Mavericks New York Knicks Seattle Supersonics Denver Nuggets Philadelphia 76ers New Jersey Nets Atlanta Hawks

#### Drafted by:

Utah Jazz Atlanta Hawks Indiana Pacers Dallas Mavericks Chicago Bulls Seattle Supersonics **Boston Celtics** 



# **Attendance History**



## BIG EAST TOTAL ATTENDANCE: ALL HOME GAMES

(CONFERENCE AND NON-CONFERENCE)

#### **BUTLER**

	Total	Avg.	Games
2014	116,816	7,788	(15 games) — 59th
2015	117,970	7,373	(16 games) 66th

#### **CREIGHTON**

	iotai	AVg.	Games
2014	286,329	17,896	(16 games) — 5th
2015	289,808	17,048	(17 games) — 6th

#### **DEPAUL**

	Total	Avg.	Games
2006	138,560	9,897	(14 games) — 43rd
2007	162,320	10,145	(16 games) — 44th
2008	138,927	9,262	(15 games) — 54th
2009	130,380	8,149	(16 games) — 65th
2010	126,760	8,451	(15 games) — 59th
2011	130,486	7,676	(17 games) — 67th
2012	123,832	7,740	(16 games) — 67th
2013	130,574	7,681	(17 games) — 63rd
2013	130,574	7,681	(17 games) — 63rd
2014	108,178	6,363	(17 games) — 80th
2015	99,805	6,238	(16 games) — 83rd

#### **GEORGETOWN**

	Total	Avg.	Games
1979	43,439	2,896	(15 games)
1980	60,911	3,583	(17 games)
1981	54,566	4,197	(13 games)
1982	146,047	8,591	(17 games) — 45th
1983	179,043	11,936	(14 games) — 14th
1984	134,180	8,386	(14 games) — 14th (16 games) — 45th
1985	174,128	10,883	(16 games) — 26th
1986	119,065	9,159	(13 games) — 35th
1987	139,479	8,717	(16 games) — 40th
1988	128,405	9,172	(14 games) — 41st
1989	173,424	12,387	(14 games) — 22nd
1990	176,920	12,637	(14 games) — 25th
1991	173,906	12,422	(14 games) — 27th
1992	132,284	10,176	(13 games) — 37th
1993	135,861	8,491	(16 games) — 52nd
1994	125,756	8,983	(14 games) — 45th
1995	159,020	12,232	(13 games) — 28th
1996	201,659	12,604	(16 games) — 27th
1997	130,077	9,291	(14 games) — 49th
1998	160,482	10,030	(16 games) — 38th
1999	131,256	8,750	(15 games) — 52nd
2000	131,889	7,758	(17 games) — 66th
2001	139,121	8,695	(16 games) — 56th
2002	139,304	8,194	(17 games) — 55th
2003	149,526	8,796	(17 games) — 50th
2004	134,890	8,431	(16 games) — 60th
2005	133,230	7,837	(17 games) — 69th
2006	143,983	10,284	(14 games) — 40th
2007	177,501	10,441	(17 games) — 41st
2008	207,286	12,955	(16 games) — 24th
2009	205,224	12,827	(16 games) — 26th
2010	192,638	12,040	(16 games) — 29th
2011	177,448	12,675	(14 games) — 25th
2012	180,530	11,283	(16 games) — 35th
2013	185,490	10,911	(17 games) — 33rd
2014	138,724	8,670	(16 games) — 51st
2015	154,076	9,630	(16 games) — 45th

#### **MARQUETTE**

	Total	Avg.	Games
2006	223,983	13,999	(16 games) — 18th
2007	306,893	15,345	(20 games) — 14th
2008	276,064	16,239	(17 games) — 14th
2009	291,596	16,200	(18 games) — 10th
2010	265,484	15,617	(17 games) — 10th
2011	280,545	15,586	(18 games) — 11th
2012	242,205	15,138	(16 games) — 13th
2013	240,530	15,033	(16 games) — 15th
2014	245,232	15,237	(16 games) — 56th
2015	232,161	13,657	(17 games) — 22nd

#### **PROVIDENCE**

PRUVIDENCE			
	Total	Avg.	Games
1979	111,844	7,989	(14 games) — 49th
1980	124,983	7,811	(16 games) — 52nd
1981	123,877	7,055	(16 games) — 60th
1982	102,563	6,410	(16 games) — 68th
1983	96,023	6,859	(14 games)
1984	128,766	7,154	(18 games)
1985	108,182	7,212	(15 games)
1986	159,494	7,595	(21 games) — 57th
1987	156,673	9,216	(17 games) — 38th
1988	170,102	10,006	(17 games) — 37th
1989	179,093	10,535	(17 games) — 33rd
1990	182,447	10,732	(17 games) — 30th
1991	211,498	10,525	(20 games) — 33rd
1992	172,476	10,750	(16 games) — 32nd
1993	203,484	10,710	(19 games) — 35th
1994	151,504	10,822	(14 games) — 36th (18 games) — 38th
1995	187,684	10,427	(18 games) — 38th
1996	168,554	10,535	(16 games) — 37th
1997	165,447	11,030	(15 games) — 33rd
1998	142,778	10,198	(14 games) — 36th
1999	150,022	10,001	(15 games) — 38th
2000	132,049	8,253	(16 games) — 59th
2001	151,037	9,440	(16 games) — 49th
2002	130,000	8,125	(16 games) — 59th
2003	157,985	8,777	(18 games) — 52nd
2004	151,451	10,818	(14 games) — 44th
2005	164,235	9,660	(17 games) — 47th (16 games) — 64th (19 games) — 68th
2006	133,583	8,349	(16 games) — 64th
2007	159,798	8,410	(19 games) — 68th (15 games) — 64th
2008	127,907	8,527	(18 games) — 64th
2009 2010	149,585 140,920	8,310 8,289	(18 games) — 64th (17 games) — 61st
2010	133,815	0,269 7,043	(17 games) — 61st (19 games) — 76th
2011	134,007	7,043 7.883	(17 games) — 70th
2012	134,007	7,003 7,772	(18 games) — 60th
2013	133,548	8,347	(16 games) — 56th
2014	146,444	8,614	(17 games) — 52nd
2013	140,444	0,014	(17 gailles) — 32110

#### ST. JOHN'S

5T. J	UHN'5		
	Total	Avg.	Games
1979	54,940	3,232	(17 games)
1980	73,920	4,620	(16 games)
1981	74,625	5,330	(14 games)
1982	85,935	6,610	(13 games)
1983	95,942	7,380	(13 games)
1984	90,989	6,066	(15 games)
1985	118,412	9,109	(13 games) — 38th
1986	111,278	7,948	(14 games) — 50th
1987	129,881	8,659	(15 games) — 42nd
1988	121,597	8,686	(14 games) — 45th
1989	109,163	7,278	(15 games)
1990	154,301	8,121	(19 games) — 62nd
1991	131,093	9,364	(14 games) — 46th
1992	152,064	10,138	(15 games) — 35th
1993	113,365	9,447	(12 games) — 38th
1994	130,922	8,728	(15 games) — 48th
1995	140,295	10,792	(13 games) — 36th
1996	110,300	8,485	(13 games) — 56th
1997	119,664	9,205	(13 games) — 51st (13 games) — 56th
1998	105,910	8,147	(13 games) — 56th
1999	166,838	9,269	(18 games) — 46th
2000	150,252	10,732	(14 games) — 34th
2001	157,129	11,224	(14 games) — 30th
2002	139,484	9,299	(15 games) — 46th
2003	129,384	8,087	(16 games) — 60th
2004 2005	89,042 87,417	6,849 6,244	(13 games) — 77th
2005	99,355	5,844	(14 games) — 86th (17 games) — 91st (19 games) — 80th
2007	131,477	6,920	(17 gaines) — 91st
2007	94,183	5,886	(16 games) — 97th
2009	108,350	5,418	(20 games) — 100th
2010	103,820	6,107	(17 games) — 88th
2011	126,466	8,431	(15 games) — 57th
2012	168,560	8,428	(20 games) — 54th
2013	124,608	7,330	(17 games) — 70th
2014	148,614	7,431	(20 games) — 66th
2015	156,732	7,463	(17 games) — 70th (20 games) — 66th (21 games) — 65th
	•	,	<b>5</b>

# **Attendance History**

**BIG EAST** 

SET	ON HALL	•	
	Total	Avg.	Games
1979	25,366	2,537	(10 games)
1980	30,996	2,384	(13 games)
1981	29,285	2,440	(12 games)
1982	30,233	2,519	(12 games)
1983	47,363	3,947	(12 games)
1984	57,788	4,128	(14 games)
1985	49,024	3,771	(13ß games)
1986	56,372	4,027	(14 games)
1987	75,535	4,721	(16 games)
1988	101,035	6,315	(16 games)
1989 1990	137,750	9,184	(15 games) — 48th
1990	135,275 167,844	10,405 10,496	(13 games) — 33rd (16 games) — 36th
1991	206,165	12,885	(16 games) — 35th
1993	247,924	13,774	(18 games) — 17th
1994	195,433	13,774	(15 games) — 23rd
1995	171,682	10,099	(17 games) — 40th
1996	146,831	9,789	(15 games) — 43rd
1997	134,747	7,926	(17 games) — 58th
1998	118,851	7,923	(15 games) — 59th
1999	132,506	9,735	(15 games) — 51st
2000	139,340	8,709	(16 games) — 52nd
2001	173,407	10,838	(16 games) — 34th
2002	108,438	8,341	(13 games) — 54th
2003	122,115	7,632	(16 games) — 64th
2004	133,854	8,924	(15 games) — 55th
2005	126,252	7,890	(16 games) — 68th
2006	120,234	7,073	(17 games) — 75th
2007	106,169	6,636	(16 games) — 83rd
2008	122,834	7,226	(17 games) — 79th
2009	116,799	7,300	(16 games) — 74th (18 games) — 75th
2010 2011	127,848 119,060	7,103 7,937	(15 games) — 75th (15 games) — 62nd
2011	124,935	6,941	(18 games) — 76th
2012	119,588	7,035	(17 games) — 70th
2013	114,056	6,336	(18 games) — 81st
2015	113,804	7,587	(15 games) — 63rd
2013	115,004	,,507	(10 gaines) Oolu

VILL	ANOVA		
1979 1980 1981 1982 1983 1984 1985 1986 1987 1988 1999 1991 1992 1993 1994 1995 1996 1997 1998 1999 2000 2001 2002 2003 2004 2005 2006 2007 2008 2009 2010 2011 2012 2013 2014 2015	Total 11,467 16,170 84,067 75,918 123,973 105,352 91,963 100,166 117,734 105,565 116,663 110,540 111,693 79,470 89,368 91,924 104,693 130,392 149,558 117,472 128,106 134,025 109,473 139,173 111,593 111,731 132,162 126,643 149,884 147,570 159,876 153,105 178,692 133,839 128,345 143,092 154,219	Avg. 2,293 2,310 5,605 5,423 8,265 7,525 10,218 7,705 7,358 8,120 7,778 8,503 9,308 7,947 6,866 8,053 9,314 9,971 8,540 7,884 7,298 7,325 8,584 7,449 8,260 9,742 10,706 9,838 9,404 10,936 10,511 8,923 8,943 9,639	Games (5 games) (7 games) (14 games) (14 games) (14 games) (14 games) (19 games) (9 games) — 32nd (13 games) (16 games) — 55th (13 games) — 55th (13 games) — 58th (12 games) — 63rd (13 games) — 58th (12 games) — 65th (13 games) — 65th (13 games) — 73rd (14 games) — 73rd (14 games) — 73rd (14 games) — 50th (15 games) — 50th (15 games) — 50th (16 games) — 54th (17 games) — 54th (17 games) — 54th (17 games) — 66th (13 games) — 70th (19 games) — 66th (13 games) — 70th (16 games) — 60th (13 games) — 54th (15 games) — 52nd (14 games) — 38th (15 games) — 38th (17 games) — 38th (15 games) — 55th (16 games) — 44th (16 games) — 48th (16 games) — 48th (16 games) — 48th
	•	•	2

DIG FW2 I			
	Total	Avg.	Games
1979	519,483	4,557	(114 games)
1980	546,157	5,302	(103 games) — 11th (110 games) — 7th (112 games) — 6th
1981	805,362	7,321	(110 games) — 7th
1982	943,573	8,425	(112 games) — 6th
1983	1,056,576	9,108	(116 games) — 3rd
1984	1,123,689	8,513	(132 games) — 6th
1985	1,318,536	9,840	(134 games) — 4th
1986	1,446,241	10,185	(142 games) — 3rd
1987	1,470,802	9,871	(149 games) — 5th
1988	1,527,612	10,912	(140 games) — 4th
1989	1,767,960	12,109	(146 games) — 2nd
1990	1,733,171	12,120	(143 games) — 3rd
1991	1,678,961	12,345	(136 games) — 2nd
1992	1,670,977	11,523	(145 games) — 2nd (160 games) — 2nd (152 games) — 4th
1993	1,746,313	10,914	(160 games) — 2nd
1994	1,661,971	10,863	(152 games) — 4th
1995	1,623,275	11,195	(145 games) — 4th
1996	2,023,380	10,219	(198 games) — 4th
1997	2,029,127	9,803	(207 games) — 4th
1998	1,902,325	9,559	(199 games) — 4th
1999	1,903,782	9,425	(202 games) — 5th
2000	1,955,315	9,052	(216 games) — 5th
2001	2,039,505	8,867	(230 games) — 7th
2002	1,953,961	8,533	(229 games) — 6th
2003	2,107,630	9,409	(224 games) — 6th
2004	2,184,497	9,296	(235 games) — 6th (202 games) — 4th
2005	2,100,088	10,396	(255 games) — 4th
2006 2007	2,814,983 3,259,992	11,039 11,164	(292 games) — 4th (292 games) — 3rd
2007	2,916,656	10,924	(267 games) — 3rd (267 games) — 4th
2008	3,079,561	10,924	(283 games) — 4th
2009	3,138,877	10,882	(285 games) — 4th
2010	3,003,173	11,014	(271 games) — 2nd
2011	3,133,782	10,881	(288 games) — 4th
2012	2,845,803	10,681	(266 games) — 4111 (266 games) — 2nd
2013	1,660,570	9,711	(171 games) — 5th
2014	1,694,688	9,853	(171 games) — 5th
2015	1,094,000	9,000	(172 gaines) — Olli

<sup>\*</sup> Season BIG EAST totals include conference tournament

### XAVIER

	TotalAvg.	Games	
2014	168,127	9,890	(17 games) — 42nd
2015	159.974	9.998	(16 games) — 42nd



## National Polls



#### FINAL **AP POLLS**

#### 1980

- 1. DePaul
- 2. Louisville
- 3. LSU
- Kentucky
- Oregon State
- 6. Syracuse
- 7. Indiana
- 8. Maryland
- Notre Dame
- Ohio State
- 11. Georgetown St. John's
- 13.

#### 1981

- 1. DePaul
- 2. Oregon State
- 3. Virginia
- 4. LSU
- 5. Arizona State
- 6. North Carolina
- 7. Indiana
- 8.
- Kentucky 9. Notre Dame
- 10. Utah

#### 1982

- North Carolina
- 1. 2. DePaul
- 3. Virginia 4. Oregon State
- 5. Missouri
- 6. Georgetown
- 7. Minnesota
- 8. Idaho
- 9. Memphis State
- 10. Fresno State

#### 1983

- 1. Houston
- 2. Louisville
- 3. St. John's
- 4. Virginia
- 5. Indiana
- 6. UNLV
- 7. UCI A
- 8. North Carolina
- 9. Arkansas
- 10.
- Missouri

- 11. **Boston College**
- 13. Villanova
- 20. Georgetown

#### 1984

- 1. North Carolina
- 2. Georgetown
- 3. Kentucky
- 4. DePaul
- 5. Houston
- 6. Illinois
- 7. Oklahoma
- 8. Arkansas
- 9. UTEP
- 10. Purdue

[ 138 ] 2015-16 BIG EAST Media Guide

#### 1985

- 1. Georgetown
- 2. Michigan
- 3. St. John's
- 4. Oklahoma
- 5. Memphis State
- 6. Georgia Tech
- 7. North Carolina
- 8. Louisiana Tech
- 9. UNLV
- 10. Duke

#### 1986

- 1. Duke
- 2. Kansas
- 3. Kentucky
- 4. St. John's
- 5. Michigan
- 6. Georgia Tech
- 7. Louisville
- 8. North Carolina
- 9. Syracuse
- 10. Notre Dame
- 13. Georgetown

#### 1987

- 1. UNLV
- North Carolina 2.
- 3. Indiana
- 4. Georgetown
- 5. DePaul
- 6. lowa
- 7. Purdue
- 8. Temple
- 9. Alabama
- 10. Syracuse
- 12. Pittsburgh

#### 1988

- **Temple** 1
- 2. Arizona
- 3. Purdue
- 4. Oklahoma
- 5. Duke
- 6. Kentucky
- North Carolin
- 7. Pittsburgh
- 8.
- 9. Syracuse 10. Michigan

### 1989

- Arizona 1.
- 2. Georgetown
- Illinois 3.
- 4. Oklahoma
- 5. North Carolina
- 6. Missouri
- 7. Svracuse
- 8. Indiana
- 9. Duke
- 10. Michigan Seton Hall

#### 1990

- 1. Oklahoma
- 2. UNLV
- 3. Connecticut
- 4. Michigan State
- 5. Kansas
- 6. Syracuse
- 7. Arkansas
- 8. Georgetown
- 9. Georgia Tech 10. Purdue

#### 1991

- 1. UNLV
- 2. Arkansas
- 3. Indiana North Carolina
- 4. 5. Ohio State
- 6. Duke
- 7. Syracuse
- 8. Arizona
- 9. Kentucky 10. Utah
- Seton Hall 13.

St. John's

### 20.

- 1992
- 1. Duke
- 2. Kansas
- 3. Ohio State
- 4. UCLA 5. Indiana
- 6. Kentucky
- 7. UNLV
- 8. South Calif. 9. Arkansas
- 10. Arizona
- 19. Seton Hall
- 21. Syracuse

Georgetown

### 22.

- 1993
- 1. Indiana
- 2. Kentucky
- 3. Michigan
- 4. North Carolina
- 5. Arizona Seton Hall 6.
- Cincinnati 7.

Duke

- 8. Vanderbilt
- 9. Kansas

#### 10.

- 1994 North Carolina
- 1.
- 2. Arkansas
- 3. Purdue
- 4. Connecticut
- 5. Missouri 6. Duke
- 7. Kentucky 8. Massachusetts Arizona
- 10. Louisville 15. Syracuse

9.

#### 1995

- 1. **UCLA** 2. Kentucky
- 3. Wake Forest
- North Carolina
- 4. 5. Kansas
- 6. Arkansas 7. Massachusetts
- Connecticut
- 8. Villanova
- 9. 10. Maryland
- Georgetown

### 25.

- Syracuse 1996
  - 1. Massachusetts
- 2. Kentucky
- 3. Connecticut 4. Georgetown
- 4. Kansas
- 4. Purdue 7. Cincinnati
- 8. Texas Tech
- 9. Wake Forest 10. Villanova

#### 15.

- 1997
- 1. Kansas
- 2. Utah 3. Minnesota

Syracuse

- North Carolina 4.
- 5. Kentucky 6. South Carolina
- 7. UCLA
- 8. Duke
- 9. Wake Forest 10.
- Cincinnati 20. Villanova

#### 23.

- **Boston College**
- 1998
  - North Carolina 1. 2. Kansas
  - 3. Duke Arizona
- 5. Kentucky

4.

6.

7. Utah 8. Princeton

Connecticut

9. Cincinnati

#### 21.

4.

6.

7.

10.

- 1999
- 1. Duke 2. Michigan State

Auburn

Stanford

Stanford

Syracuse

- 3. Connecticut
- 5. Marvland Utah
- 8. Kentucky 9. St. John's

Miami

#### 2000

- 1.
- Duke Michigan State
- 2.
- 3. Stanford
- 4. Arizona
- 5. Temple
- 6. Iowa State
- 7. Cincinnati 8. Ohio State
- 9. St. John's
- 10. LSU
- 16. Syracuse Connecticut

#### 23.

- 2001
- 1. Duke
- 2. Stanford

Miami

- Michigan State 3.
- 4. Illinois
- 5. Arizona
- North Carolina 6. 7. **Boston College**
- 8. Florida
- Kentucky 9.
- Iowa State 10. Svracuse 17.

#### 19. Notre Dame 21.

- Georgetown 2002
- 1. Duke
- 2. Kansas Oklahoma
- 4. Maryland
- 5. Cincinnati 6. Gonzaga
- 7. Arizona 8. Alabama

Pittsburgh

Connecticut

#### 9. 10.

4.

6.

9.

- 21. Miami
- 2003 1. Kentucky
- 2. Arizona 3. Oklahoma
- 5. Texas Kansas

Pittsburgh

Marquette

Notre Dame

Connecticut

- 7. Duke 8. Wake Forest
- 10. Florida 13. Syracuse

- 2004

  - 1. Stanford 2. Kentucky
  - 3. Gonzaga
  - 4. Oklahoma State
  - Saint Joseph's
  - 5.
  - 6. Duke
  - 7. Connecticut
  - 8. Mississippi State
- 9. Pittsburgh
- 10. Wisconsin
- 20. Syracuse 21. Providence

**Boston College** 

#### 25.

- 2005
- Illinois 1.
- 2.
- North Carolina 3. Duke
- Louisville 4.
- 5. Oklahoma State 6.
- 7. Kentucky
- 9. Arizona
- 10. Gonzaga 11. Syracuse
- **Boston College** 14. 19. Villanova
- Duke 1.
- 2. Connecticut
- 4. Memphis
- 7. **Boston College**
- Texas 9

North Carolina

#### 22. West Virginia

10.

- Georgetown 2007
- 3. Florida

North Carolina

- Memphis
- 8. Georgetown 9. Texas A&M
- 16. Louisville
- 20. Marquette

- 8. Washington
- 13. Connecticut
- 2006
- 3. Villanova
- 5. Gonzaga 6. Ohio State
- 7. **UCLA**
- 16. Pittsburgh 21. Svracuse

#### 23.

1.

4.

- Ohio State Kansas 2.
- 6. Wisconsin 7. UCLA
- 10. **Oregon** 12. Pittsburgh
- 17. Notre Dame

### **National Polls**

#### 2002

- North Carolina
- 2. Memphis
- 3. **UCLA**
- 4. Kansas
- 5. Tennessee
- 6. Wisconsin
- 7. Texas
- 8. Georgetown
- 9. Duke
- 10. Stanford
- 13. Louisville
- 15. Notre Dame
- 16. Connecticut
- 17. Pittsburgh
- 25. Marquette

#### 2009

- 1. Louisville
- 2. North Carolina
- 3. Memphis
- 4. Pittsburgh
- Connecticut 5.
- 6. Duke
- 7. Oklahoma
- 8. MIchigan State
- 9. Missouri
- 10. Gonzaga
- 11. Villanova
- 13. Svracuse
- 23. Marquette

#### 2010

- 1. Kansas
- 2. Kentucky
- 3. Duke
- 4. Syracuse
- Ohio State
- 6. West Virginia
- 7. Kansas State
- New Mexico 8.
- 9. Villanova
- 10. Purdue
- 14. Georgetown
- 18. Pittsburgh

#### 2011

- Ohio State 1.
- 2. Kansas
- 3. Duke
- 4 Pittsburgh
- Notre Dame
- San Diego State 6.
- 7. North Carolina
- 8.
- 9. Connecticut
- 10. **Brigham Young**
- 12. Syracuse
- 14. Louisville
- 18. St. John'
- 22. West Virginia

#### 2012

- Kentucky 1.
- 2. Syracuse
- 3. Missouri
- 4. North Carolina
- 5. Michigan State
- 6. Kansas
- 7. Ohio State
- 8. Duke
- 9. **Baylor**
- 10. Florida State
- 11. Marquette
- 15. Georgetown
- 17. Louisville

#### 2013

- 1.
- Gonzaga 2. Louisville
- 3. Kansas
- 4. Indiana
- 5. Miami (Fla.)
- 6. Duke
- 7. Ohio State
- 8. Georgetown
- Michigan State 9.
- New Mexico 10. Michigan
- 15. Marquette
- Syracuse 16.
- 20. Pittsburgh
- 23. Notre Dame

#### 2014

- Florida 1.
- 2. Wichita State
- 3. Virginia
- 4. Arizona
- 5. Louisville
- 6. Villanova
- 7. Michigan
- Duke 8.
- 9. Iowa State
- 10. Kansas
- 16. Creighton

#### 2015

- 1. Kentucky
- 2. Villanova
- Wisconsin
- 4. Duke
- Arizona
- 6. Virginia
- 7. Gonzaga
- Notre Dame
- Iowa State
- 10. Kansas
- Georgetown
- Butler

#### **FINAL UPI POLLS**

#### 1980

- 1. DePaul
- 2. LSU
- 3. Kentucky
- Louisville
- 5. Oregon State
- 6. Syracuse
- 7. Indiana
- 8. Maryland
- 9. Ohio State 10. Georgetown
- 13. St. John's

### 1981

- DePaul 1.
- 2. Oregon State
- Virginia 3.
- 4. LSU
- 5. Arizona State
- 6. North Carolina
- 7. Indiana
- 8. Kentucky
- 9. Notre Dame 10. Utah

#### 1982

- North Carolina
- 1. 2. DePaul
- 3. Virginia
- 4. Oregon State
- 5. Missouri 6. Minnesota
- 7. Georgetown
- 8. Idaho
- 9. Memphis State 10. Fresno State

### 1983

- Houston 1.
- 2. Louisville
- 3. St. John's 4. Virginia
- 5. Indiana
- 6. UNLV 7. **UCLA**
- 8. North Carolina
- 9. Arkansas
- 10. Kentucky
- 11. Villanova
- 13. **Boston College**

### 20.

1984 North Carolina

Georgetown

- 1. 2. Georgetown
- 3. Kentucky 4. DePaul
- 5. Houston
- 6. Illinois 7. Arkansas

8.

9. **UTEP** 10. Maryland

Oklahoma

16. Syracuse

#### 1925

- 1. Georgetown
- Michigan
- 2.
- 3. St. John's
- 4. Memphis State
- 5. Oklahoma
- 6. Georgia Tech
- 7. North Carolina Louisiana Tech 8.
- 9. UNLV
- 10. Illinois
- 1986
- 1. Duke
- 2. Kansas
- 3. St. John's
- Kentucky 4. 5. Michigan
- 6. Georgia Tech
- 7. Louisville North Carolina
- 8. Svracuse 9.
- 10. UNLV

### 15.

- 1987
- 1. UNLV
- 2. Indiana

Georgetown

- North Carolina 4. Georgetown
- 5. DePaul
- 6. Purdue Iowa
- 7. 8. Temple
- 9. Alabama 10. Syracuse

#### 12.Pittsburgh

- 1988
- 1. Temple
- 2. Arizona 3. Purdue
- 4. Oklahoma
- 5. Duke
- 6. Kentucky
- 7. Pittsburgh
- North Carolina 8.
- 9. Svracuse

#### 10. Michigan

2.

6.

9.

- 1989
- Arizona 1.

Georgetown

- 3. Illinois
- 4. North Carolina 5. Oklahoma

Indiana

Syracuse

Seton Hall

- 7. Duke 8. Missouri
- 10. Michigan

### 1990

- Oklahoma
- 1. 2.
  - UNLV
- 3. Connecticut 4. Michigan State
- 5.
- Kansas
- 6. Syracuse
- 7. Georgia Tech
- 8. Arkansas
- 9. Georgetown Purdue

### 10.

- 1991
- 1. UNLV
- 2. Arkansas
- 3. Indiana
- North Carolina 4.
- 5. Ohio State 6. Duke
- 7. Arizona
- 8. Syracuse 9. Nebraska
- 10. Utah Seton Hall
- St. John's 19.

Georgetown

#### **TODAY POLLS**

11.

23.

- 1992
- 1. Duke

**FINAL USA** 

- 2. Indiana 3. Michigan
- 4. Ohio State 5. Cincinnati
- 6. Kentucky
- 7. Kansas 8. **UCLA**
- 9. Oklahoma St. 10. Arkansas

#### 13. 23. Georgetown

4.

5.

7.

8.

24. Syracuse

Seton Hall

- 1993 North Carolina 1.
- 2. Michigan 3. Kentucky

Kansas

Indiana

Florida State

Vanderbilt

Seton Hall

- 6. Cincinnati
- 9. Duke Arkansas

- 1994 Arkansas
  - 1.
  - 2. Duke Arizona
  - 3.
  - 4. Fonda
  - 5. Purdue
- 6. Missouri
- 7. Connecticut
- Michigan 8.

North Carolina

**Boston College** 

10. Louisville

#### 11. 14. Syracuse

9.

- 1995
  - **UCLA** 1.
- 2. Arkansas
- North Carolina 3.
- Oklahoma State 4.
- 5. Kentucky
- 6. Connecticut 7. Massachusetts
- 8. Virginia 9.
- 10. Kansas
- Georgetown 16. Syracuse 17.
- 23. Villanova
- Kentucky 1.
- Mississippi St. 4
- 6. Cincinnati
- 7. Georgetown
- 8. Connecticut 9 Wake Forest
- 17. Villanova
- 1997

North Carolina

- Kansas 6. Utah 7. **UCLA**
- Louisville 15. Providence

Wake Forest

- 1996
- 2. Massachusett 3. Svracuse
- 5. Kansas

#### 10. Texas Tech

2.

4.

5.

9.

10.

- 1. Arizona Kentucky
- Minnesota
- 8. Clemson
- 23. **Boston College**

## National Polls



#### 1998

- 1. Kentucky
- Utah 2.
- 3. North Carolina
- 4. Stanford
- 5. Duke
- 6. Arizona
- 7. Connecticut
- 8. Kansas
- 9. Purdue
- 10. Michigan State
- 13. Syracuse
- 18. West Virginia

#### 1999

- 1. Connecticut
- 2. Duke
- Michigan State 3.
- 4. Ohio State
- 5. St. John's
- 5. Kentucky
- 7. Auburn
- Maryland 8.
- 9. Stanford
- 10. Utah
- 12. Miami

#### 2000

- 1. Michigan State
- 2. Florida
- 3. Iowa State
- 4. Duke
- 5. Stanford
- Oklahoma State 6.
- 7. Cincinnati
- 8. Arizona
- 9. Tulsa
- 10. Temple
- 12. Syracuse
- 18. St. John's
- Miami 20.

#### 2001

- 1. Duke
- 2. Arizona
- 3. Michigan State
- 4. Maryland
- Stanford 5.
- 6. Illinois
- 7. Kansas
- 8. Kentucky
- 9. Mississippi
- 10. North Carolina
- 11. **Boston College**
- 17. Georgetown
- 18. Syracuse
- 23. Notre Dame

#### 2002

- Maryland 1.
- 2. Kansas
- 3. Indiana
- 4. Oklahoma
- 5. Duke
- 6. Connecticut Oregon
- 8. Cincinnati
- 9. Pittsburgh
- 10. Arizona

#### 2003

- 1. Syracuse
- 2. Kansas
- 3. Texas
- 4. Kentucky
- 5. Arizona 6.
- Marquette
- 7. Oklahoma
- 8. Pittsburgh
- 9. Duke
- 10. Maryland
- 11. Connecticut
- 15. Notre Dame

#### 2004

- 1. Connecticut
- 2. Duke
- 3. Georgia Tech
- Oklahoma State
- 5. Saint Joseph's
- 6. Stanford
- 7. Pittsburgh
- 8. Kentucky
- 9. Kansas
- 10.
- Texas
- 19. Syracuse

#### 2005

- 1. North Carolina
- 2. Illinois
- 3. Louisville
- 4. Michigan State
- 5. Kentucky
- 6. Arizona
- 7. Duke
- 8. Oklahoma State
- 9. Washington
- 10. Wisconsin
- 12. West Virginia
- 13.
- Villanova 17. Connecticut
- 19. **Boston College**
- Syracuse

#### 2006

- 1. Florida
- 2. **UCLA**
- 3. LSU
- 4. Connecticut
- 5. Villanova
- 6. Memphis
- 7. Duke 8. George Mason
- 9. Texas
- 10. Gonzaga
- 15. West Virginia Georgetown
- 16. Pittsburgh 18.

#### 2007

- Florida 1.
- 2. Ohio State
- 3. UCLA
- 4. Georgetown 5. Kansas
- North Carolina
- 7. Memphis
- 8. **Oregon** Texas A&M 9.
- 10. Pittsburgh 20. Louisville

#### 2008

- Kansas
- 1. 2. Memphis
- 3. North Carolina
- 4. UCLA
- 5. Texas
- 6. Louisville
- 7. Tennessee
- 8. Xavier 9. Davidson
- 10. Wisconsin
- 12. Georgetown
- 17. West Virginia
- 18. Pittsburgh
- 19. Notre Dame

### 24.

- Villanova 2009
- North Carolina 1.
- 2. Michigan State
- Connecticut 3.
- 4. Villanova 5. Louisville
- 6. Pittsburgh
- 7. Oklahoma
- 8. Missouri
- 9. Memphis 10. Kansas
- 12. Syracuse Marquette

#### 2010

- 1. Duke
- 2. Butler
- West Virginia 3.
- Michigan State 4.
- 5. Kentucky
- 6.
- Kansas 7. Kansas State
- 8. Syracuse
- 9. Tennessee
- 10. **Baylor**
- 15. Villanova 20. Pittsburgh

- 2011 1. Connecticut
- 2. **Butler**
- 3. Kentucky
- 4. Kansas
- 5. Ohio State 6. Virginia Commonwealth
- 7. Duke
- North Carolina 8.
- 9. Arizona
- 10. Florida
- Pittsburgh 12. 14. Notre Dame
- Syracuse 18.

Marquette

Louisville

#### 20. 22.

- 2012
- 1. Kentucky
- 2. Kansas 3. Ohio State
- 4. Louisville
- 5. Syracuse North Carolina
- 6. 7.
- Michigan State
- 8. **Baylor** 9. Florida
- 10. Marquette
- 17. Georgetown

#### 18. Cincinnati

- 2013
- Louisville 1.
- 2. Michigan

Syracuse

- Wichita State 5.
- Duke 6. Ohio State
- 7. Indiana 8. Kansas

9.

10. Miami (Fla.) Marquette

Florida

Georgetown

#### 2014

- Connecticut
- 1.
- 2. Kentucky 3. Florida
- 4. Wisconsin
- 5. Arizona
- 6. Michigan
- 7. Wichita State
- 8. Michigan State
- 9. Louisville
- 10. Virginia 20. Creighton

- 2015
- 3. Kentucky
- Notre Dame
- Virginia
- Villanova 9.
- Louisville 10.

- 1.
- Duke
- 2. Wisconsin
- Arizona
- Gonzaga
- Michigan State 7.
- 22. Xavier Butler

23.

# BIG EAST Basketball by Season

2014-15	Home Teams, 54-36; 11.2 ppg margin
	1-point games (5), 2-point games (2), 3-point games (8), OT games (8)
2013-14	Home Teams, 55-35; 11.3 ppg margin
	1-point games (8),2-point games (3), 3-point games (5),
2012 12	OT games (11)
2012-13	Home Teams, 82-53; 9.9 margin 1-point games (4); 2-point games (7); 3-point games (12)
2011-12	Home Teams, 89-55; 10.9 margin
	1-point games (4); 2-point games (11); 3-point games (16)
2010-11	Home Teams, 86-57; 10.5 ppg margin
2009-10	1-point games (8); 2-point games (10); 3-point games (11) Home Teams, 87-57; 10.2 ppg margin
2003-10	1-point games (7); 2-point games (14); 3-point games (13)
2008-09	Home Teams, 86-58; 12.8 ppg margin
0007.00	1-point games (2); 2-point games (3); 3-point games (7)
2007-08	Home Teams, 90-54; 11.3 ppg margin 1-point games (7); 2-point games (13); 3-point games (9)
2006-07	Home Teams, 83-45; 10.9 ppg margin
	1-point games (3); 2-point games (3); 3-point games (10)
2005-06	Home Teams, 80-48; 9.3 ppg margin
	1-points games (4); 2-point games (7); 3-point games (12) Overtime games (10, including 2 double overtime)
2004-05	Home Teams, 56-40; 9.1 ppg margin
	1-point games (7); 2-point games (6); 3-point games (8)
0000 04	Overtime games (7, including 1 double overtime)
2003-04	Home teams, 63-49; 10.9 ppg margin 1-point games (6); 2-point games (6); 3-point games (10)
	Overtime games (7, including 2 double overtime)
2002-03	Home teams, 69-43; 11.0 ppg margin
	1-point games (4); 2-point games (9); 3-point games (9)
2001-02	Overtime games (8, including 1 double overtime) Home teams, 70-42; 10.8 ppg margin
2001-02	1-point games (3); 2-point games (11); 3-point games (9);
	Overtime games (11, including 1 double overtime and 1 four overtime)
2000-01	Home teams, 73-39; 11.8 ppg margin
	1-point games (7); 2-point games (8); 3-point games (6); Overtime games (6)
1999-00	Home teams, 61-43; 10.2 ppg margin
	1-point game (4); 2-point games (7); 3-point games (5);
1000 00	Overtime games (4)
1998-99	Home teams, 62-55; 11.3 ppg margin 1-point games (4); 2-point games (11); 3-point games (9);
	Overtime games (5, including 1 double overtime)
1997-98	Home teams, 71-46; 11.9 ppg margin
	1-point games (4); 2-point games (7); 3-point games (6) Overtime games (4)
1996-97	Home teams, 69-48; 10.5 ppg margin
1000 07	1-point games (3); 2-point games (10); 3-point games (7)
	Overtime games: (9)
1995-96	Home teams, 77-40; 10.1 ppg margin
	1-point games (9); 2-point games (5); 3-point games (11) Overtime games: (5)
1994-95	Home teams, 54-36; 10.2 ppg margin
	1-point games (5); 2-point games (8); 3-point games (6)
1993-94	Overtime games: (5) Home teams, 55-35; 11.2 ppg margin
1995-94	1-point games (8); 2-point games (4); 3-point games (5)
	Overtime games: (8)
1992-93	Home teams, 57-33; 8.5 ppg margin
	1-point games (9); 2-point games (5); 3-point games (8)
1991-92	Overtime games: (6) Home teams, 59-31; 8.1 ppg margin
1001 02	1-point games (4); 2-point games (6); 3-point games (3)
	Overtime games: (7 including 1 double overtime)

Overtime games: (7, including 1 double overtime)

1990-91	Home teams, 49-23; 9.0 ppg margin
	1-point games (1); 2-point games (7); 3-point games (6) Overtime games: (6)
1989-90	Home teams, 40-32; 11.3 ppg margin
1000 00	1-point games (6); 2-point games (5); 3-point games (5)
	Overtime games: (4)
1988-89	Home teams, 48-24; 10.8 ppg margin
	1-point games (2); 2-point games (7); 3-point games (7)
	Overtime games: (5)
1987-88	Home teams, 46-26; 8.9 ppg margin
	1-point games (6); 2-point games (10); 3-point games (4)
1000 07	Overtime games: (3, including 1 double overtime)
1986-87	Home teams, 39-33; 8.9 ppg margin
	1-point games (9); 2-point games (6); 3-point games (6) Overtime games: (5, including 1 double overtime)
1985-86	Home teams, 47-25; 10.2 ppg margin
1303-00	1-point games (9); 2-point games (4); 3-point games (6)
	Overtime games: (7, including 2 double overtimes)
1984-85	Home teams, 42-30 10.7 ppg margin
1001 00	1-point games (5); 2-point games (11); 3-point games (2)
	Overtime games: (5)
1983-84	Home teams, 41-31 9.3 ppg margin
	1-point games (7); 2-point games (12); 3-point games (6)
	Overtime games: (12, including 2 double overtimes
	and 1 triple overtime)
1982-83	Home teams, 45-27; 11.3 ppg margin
	1-point games (6); 2-point games (3); 3-point games (3)
	Overtime games: (4, including 1 double overtime)
1981-82	Home teams. 32-24; 9.8 ppg margin
	1-point games (9); 2-point games (4); 3-point games (2)
1000 01	Overtime games: (6, including 1 double overtime)
1980-81	Home teams. 40-16; 8.0 ppg margin
	1-point games (7); 2-point games (6); 3-point games (3) Overtime games: (5, including 1 double overtime)
1979-80	Away teams: $11 - 10$ , $11.3$ ppg margin
13/3-00	1-point games (1); 2-point games (3); 3-point games (1)
	1 point barnes (1), 2 point barnes (0), 0 point games (1)

#### **IN-CONFERENCE STREAKS**

### **Consecutive Wins**

19	Connecticut, 1997-98/98-99
18	Connecticut, 1993-94/94-95
15	Connecticut, 1994-95/95-96
14	St. John's, 1984-85
14	Boston College, 2003-04/04-05
12	Syracuse, 2003-04/04-05
11	Syracuse, 1983-84/84-85
	Georgetown, 2006-07
10	Syracuse, 2010-11
	Syracuse, 2009-10
	Georgetown, 1983-84/84-85
	Villanova, 1981-82/82-83

#### Consecutive Losses

oonse	CULIVE EUSSES
24	DePaul, 2007-08/2008-09/2009-10
	DePaul, 2009-10/2010-11
21	Miami, 1993-94/94-95
19	Boston College, 1990-91/91-92
18	Virginia Tech, 2000-01/01-02
16	Seton Hall, 1981-82/82-83
	Providence, 2009-10/2010-11
15	Seton Hall, 1984-85
15	USF, 2005-06
14	Miami 1991-92/92-93

# BIG EAST Basketball by Season



#### **VICTORIES BY SCHOOL**

			OVERALL	
School	Years	Wins	Losses	Pct.
Butler	117	1518	1099	.580
Creighton	96	1491	992	.600
DePaul	92	1419	942	.601
Georgetown	109	1609	989	.619
Marquette	98	1549	956	.618
Providence	90	1379	929	.597
St. John's	105	1795	956	.652
Seton Hall	102	1417	1040	.576
Villanova	95	1647	911	.644
Xavier	94	1391	963	.591

(All BIG EAST records include Championship games)

#### **BIG EAST TITLES BY SCHOOL**

School	Reg. Season	Chamn	Total
	-	Champ.	
Connecticut	10*	7	17
Georgetown	10*	7	16
Syracuse	10*	5	15
St. John's	5	3	8
Boston College	6*	2	8
Pittsburgh	6*	2	8
Villanova	5*	1	6
Louisville	2	3	5
Seton Hall	2	2	4
Providence	0	2	2
Marquette	1	0	1
Miami	1	0	1
Notre Dame	1*	0	1
West Virginia	0	1	1

(The BIG EAST had divisional play from 1995-96 to '97-'98 and 2000-01 to 2002-03) \*Includes Division titles



Doug McDermott, Creighton, 2013-14 Consensus National Player of the Year



## BIG EAST Hosts Freshmen Fundamentals

In mid-September the BIG EAST brought its incoming freshman class to New York City for a two-day Freshman Fundamentals program. The players had an agenda that featured five panel discussions, from one of former BIG EAST players to one on working with the various types of media to one called: "Etiquette and Personal Brand Presentation." Thirty-nine freshmen from all 10-member schools attended.

Freshmen Fundamentals was designed to assist men's basket-ball student-athletes in the transition from high school to college and the elite level of BIG EAST basketball. The panels included former conference players and a broadcast presentation by executives from BIG EAST television partner FOX Sports. The first panel discussion was one on etiquette, personal branding and how to create a positive image in a variety of campus and social settings.

A panel of former players was hosted by Tarik Turner, a St. John's standout guard who is now an analyst for FOX Sports, and included a pair of former Georgetown players—Greg Monroe, of the Milwaukee Bucks, and Georgetown's Director of Basketball Operations Patrick Ewing Jr.—as well as former Villanova guard Randy Foye, of the Denver Nuggets. That was followed by a media training session. Additionally, the players were taken to the 9/11 Memorial and had an inside tour of Madison Square Garden



### Madison Square Garden: Home of the BIG EAST Tournament

Memorable games, legendary coaches and players, along with the New York City stage, have made The BIG EAST Tournament at Madison Square Garden one of the great events in college sports. The Garden has hosted the tourney since 1983, making the BIG EAST Tournament the longest running postseason tournament at the same venue.

The BIG EAST began competion in 1979-80 and its postseason basketball tournament quickly grabbed the attention of college basketball fans. After three seasons in different cities, the event moved to New York where college basketball fans flock every March.

Last year's memories include
Villanova winning its second tournament title in program history. The
top-seeded Wildcats, who were also
the BIG EAST regular-season champs,
defeated No. 6 seed Xavier in the
championship game. Wildcat reserve
guard Josh Hart won the Dave Gavitt
Trophy as the Most Outstanding
Player. He was the first non-starter
in league history to earn Most
Outstanding Player honors.





